



Full wwPDB X-ray Structure Validation Report ⓘ

Feb 14, 2017 – 10:15 pm GMT

PDB ID : 3DBJ
Title : Allophycocyanin from *Thermosynechococcus vulcanus*
Authors : Adir, N.; Klartag, M.; McGregor, A.; David, L.
Deposited on : 2008-06-01
Resolution : 2.90 Å(reported)

This is a Full wwPDB X-ray Structure Validation Report for a publicly released PDB entry.

We welcome your comments at validation@mail.wwpdb.org

A user guide is available at

<http://wwpdb.org/validation/2016/XrayValidationReportHelp>

with specific help available everywhere you see the ⓘ symbol.

The following versions of software and data (see [references ⓘ](#)) were used in the production of this report:

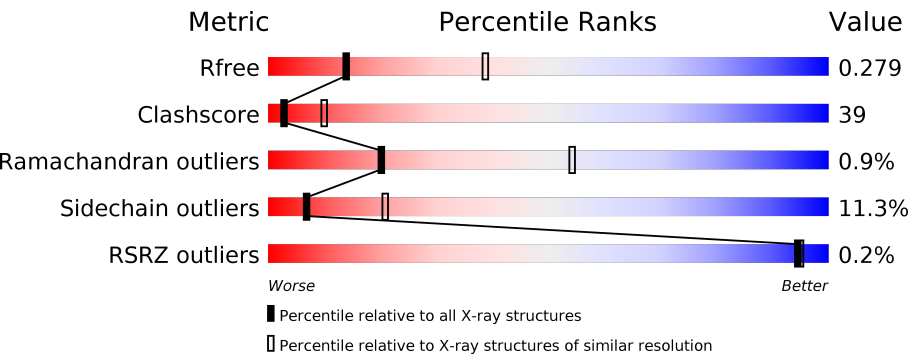
MolProbity : 4.02b-467
Mogul : 1.7.2 (RC1), CSD as538be (2017)
Xtriage (Phenix) : 1.9-1692
EDS : trunk28620
Percentile statistics : 20161228.v01 (using entries in the PDB archive December 28th 2016)
Refmac : 5.8.0135
CCP4 : 6.5.0
Ideal geometry (proteins) : Engh & Huber (2001)
Ideal geometry (DNA, RNA) : Parkinson et al. (1996)
Validation Pipeline (wwPDB-VP) : recalc28949

1 Overall quality at a glance i

The following experimental techniques were used to determine the structure:
X-RAY DIFFRACTION

The reported resolution of this entry is 2.90 Å.

Percentile scores (ranging between 0-100) for global validation metrics of the entry are shown in the following graphic. The table shows the number of entries on which the scores are based.



Metric	Whole archive (#Entries)	Similar resolution (#Entries, resolution range(Å))
R_{free}	100719	1586 (2.90-2.90)
Clashscore	112137	1807 (2.90-2.90)
Ramachandran outliers	110173	1768 (2.90-2.90)
Sidechain outliers	110143	1770 (2.90-2.90)
RSRZ outliers	101464	1596 (2.90-2.90)

The table below summarises the geometric issues observed across the polymeric chains and their fit to the electron density. The red, orange, yellow and green segments on the lower bar indicate the fraction of residues that contain outliers for ≥ 3 , 2, 1 and 0 types of geometric quality criteria. A grey segment represents the fraction of residues that are not modelled. The numeric value for each fraction is indicated below the corresponding segment, with a dot representing fractions $\leq 5\%$. The upper red bar (where present) indicates the fraction of residues that have poor fit to the electron density. The numeric value is given above the bar.

Mol	Chain	Length	Quality of chain
1	A	161	<div><div>%</div><div><div></div><div>48%</div><div>48%</div><div></div><div></div></div><div>..</div></div>
1	C	161	<div><div></div><div>47%</div><div>48%</div><div></div><div></div></div> <div>..</div>
1	E	161	<div><div>%</div><div><div></div><div>48%</div><div>47%</div><div></div><div></div></div><div>..</div></div>
1	G	161	<div><div>%</div><div><div></div><div>44%</div><div>51%</div><div></div><div></div></div><div>..</div></div>
2	B	161	<div><div></div><div>44%</div><div>48%</div><div>8%</div><div></div></div>
2	D	161	<div><div></div><div>48%</div><div>45%</div><div>7%</div><div></div></div>

Continued on next page...

Continued from previous page...

Mol	Chain	Length	Quality of chain
2	F	161	
2	H	161	

The following table lists non-polymeric compounds, carbohydrate monomers and non-standard residues in protein, DNA, RNA chains that are outliers for geometric or electron-density-fit criteria:

Mol	Type	Chain	Res	Chirality	Geometry	Clashes	Electron density
2	MEN	B	71	-	-	X	-
2	MEN	D	71	-	-	X	-
2	MEN	F	71	-	-	X	-
2	MEN	H	71	-	-	X	-

2 Entry composition

There are 4 unique types of molecules in this entry. The entry contains 10448 atoms, of which 0 are hydrogens and 0 are deuteriums.

In the tables below, the ZeroOcc column contains the number of atoms modelled with zero occupancy, the AltConf column contains the number of residues with at least one atom in alternate conformation and the Trace column contains the number of residues modelled with at most 2 atoms.

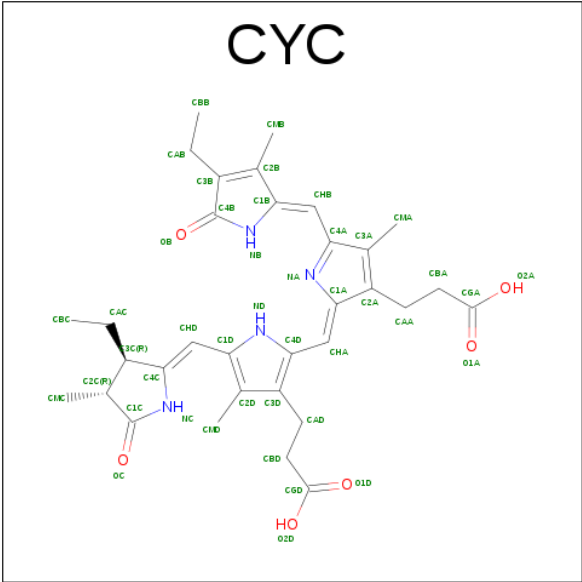
- Molecule 1 is a protein called Allophycocyanin.

Mol	Chain	Residues	Atoms					ZeroOcc	AltConf	Trace
1	A	160	Total	C	N	O	S	0	0	0
			1220	762	212	240	6			
1	C	160	Total	C	N	O	S	0	0	0
			1220	762	212	240	6			
1	E	160	Total	C	N	O	S	0	0	0
			1220	762	212	240	6			
1	G	160	Total	C	N	O	S	0	0	0
			1220	762	212	240	6			

- Molecule 2 is a protein called Allophycocyanin.

Mol	Chain	Residues	Atoms					ZeroOcc	AltConf	Trace
2	B	161	Total	C	N	O	S	0	0	0
			1216	768	203	237	8			
2	D	161	Total	C	N	O	S	0	0	0
			1216	768	203	237	8			
2	F	161	Total	C	N	O	S	0	0	0
			1216	768	203	237	8			
2	H	161	Total	C	N	O	S	0	0	0
			1216	768	203	237	8			

- Molecule 3 is PHYCOCYANOBILIN (three-letter code: CYC) (formula: C₃₃H₄₀N₄O₆).



Mol	Chain	Residues	Atoms				ZeroOcc	AltConf
3	A	1	Total	C	N	O	0	0
			43	33	4	6		
3	B	1	Total	C	N	O	0	0
			43	33	4	6		
3	C	1	Total	C	N	O	0	0
			43	33	4	6		
3	D	1	Total	C	N	O	0	0
			43	33	4	6		
3	E	1	Total	C	N	O	0	0
			43	33	4	6		
3	F	1	Total	C	N	O	0	0
			43	33	4	6		
3	G	1	Total	C	N	O	0	0
			43	33	4	6		
3	H	1	Total	C	N	O	0	0
			43	33	4	6		

- Molecule 4 is water.

Mol	Chain	Residues	Atoms		ZeroOcc	AltConf
4	A	38	Total	O	0	0
			38	38		
4	B	48	Total	O	0	0
			48	48		
4	C	51	Total	O	0	0
			51	51		
4	D	45	Total	O	0	0
			45	45		

Continued on next page...

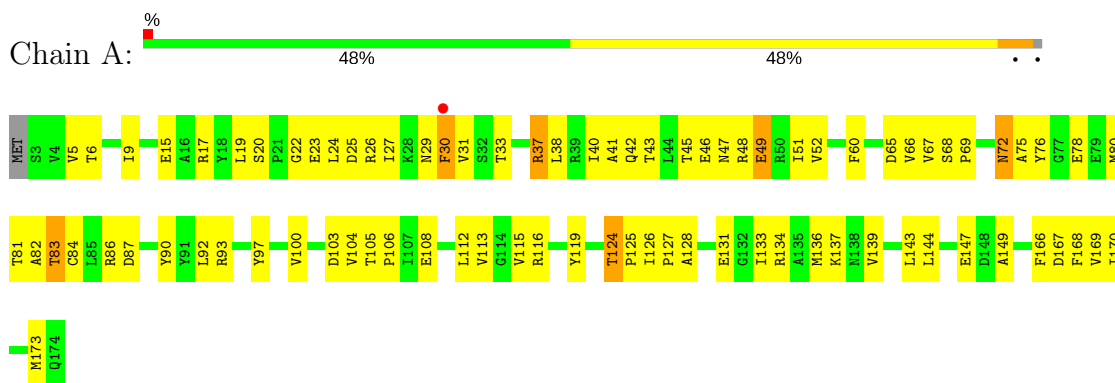
Continued from previous page...

Mol	Chain	Residues	Atoms		ZeroOcc	AltConf
4	E	45	Total 45	O 45	0	0
4	F	45	Total 45	O 45	0	0
4	G	49	Total 49	O 49	0	0
4	H	39	Total 39	O 39	0	0

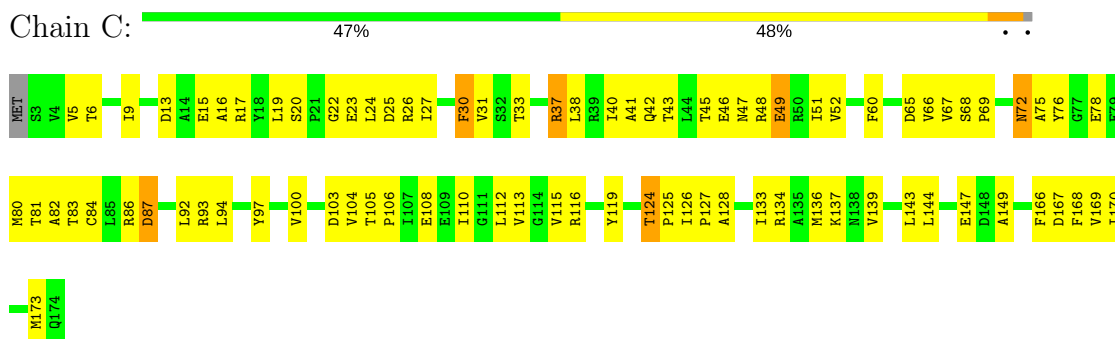
3 Residue-property plots

These plots are drawn for all protein, RNA and DNA chains in the entry. The first graphic for a chain summarises the proportions of the various outlier classes displayed in the second graphic. The second graphic shows the sequence view annotated by issues in geometry and electron density. Residues are color-coded according to the number of geometric quality criteria for which they contain at least one outlier: green = 0, yellow = 1, orange = 2 and red = 3 or more. A red dot above a residue indicates a poor fit to the electron density ($RSRZ > 2$). Stretches of 2 or more consecutive residues without any outlier are shown as a green connector. Residues present in the sample, but not in the model, are shown in grey.

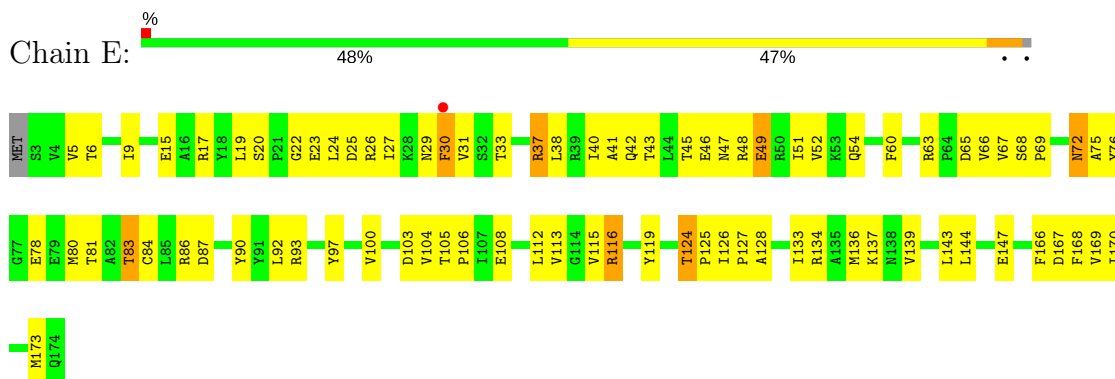
• Molecule 1: Allophycocyanin



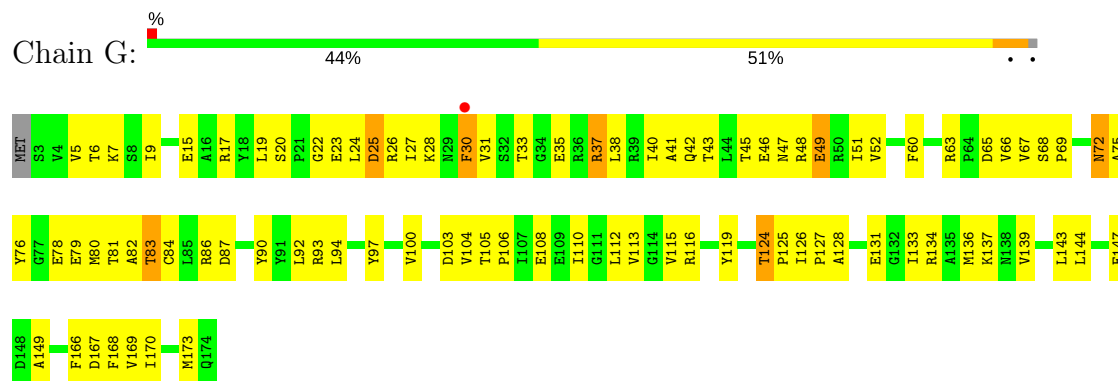
• Molecule 1: Allophycocyanin



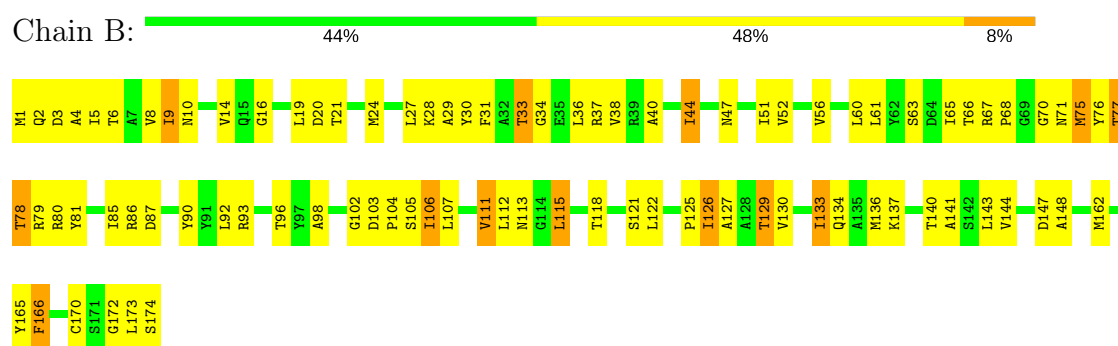
• Molecule 1: Allophycocyanin



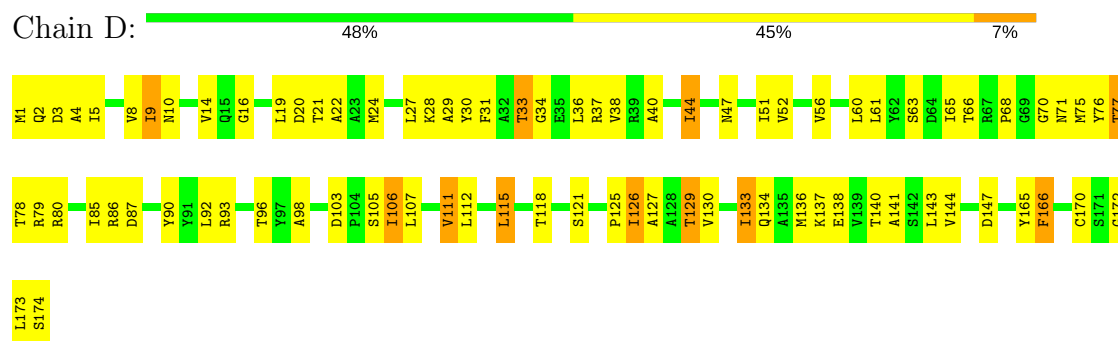
- Molecule 1: Allophycocyanin



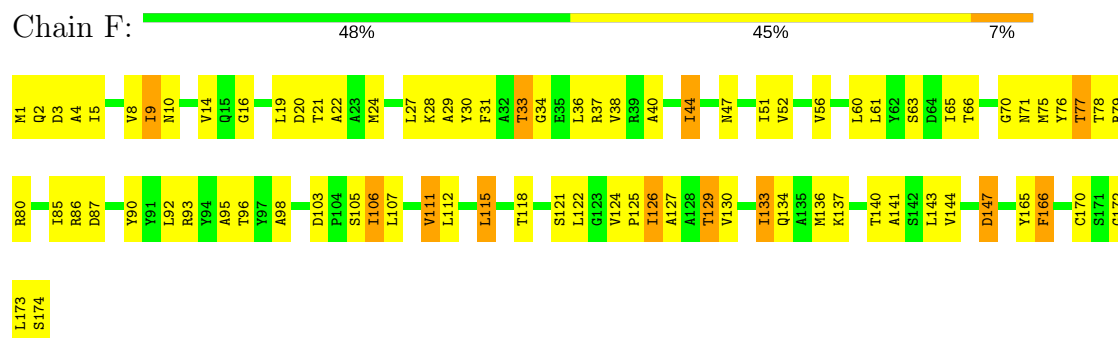
- Molecule 2: Allophycocyanin




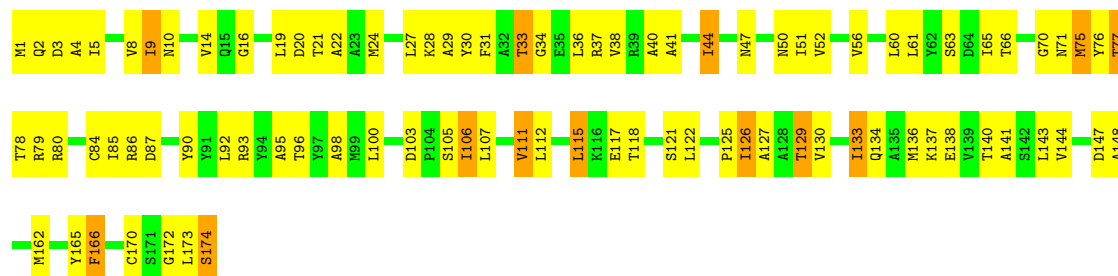
- Molecule 2: Allophycocyanin



- Molecule 2: Allophycocyanin



Chain H:  43% 48% 8%



4 Data and refinement statistics

Property	Value	Source
Space group	P 3	Depositor
Cell constants a, b, c, α , β , γ	102.60Å 102.60Å 128.86Å 90.00° 90.00° 120.00°	Depositor
Resolution (Å)	20.00 – 2.90 20.13 – 2.90	Depositor EDS
% Data completeness (in resolution range)	8.7 (20.00-2.90) 91.7 (20.13-2.90)	Depositor EDS
R_{merge}	0.09	Depositor
R_{sym}	(Not available)	Depositor
$\langle I/\sigma(I) \rangle$ ¹	1.45 (at 2.88Å)	Xtriage
Refinement program	CNS 1.1	Depositor
R, R_{free}	0.212 , 0.270 0.227 , 0.279	Depositor DCC
R_{free} test set	3097 reflections (10.10%)	DCC
Wilson B-factor (Å ²)	32.9	Xtriage
Anisotropy	0.508	Xtriage
Bulk solvent k_{sol} (e/Å ³), B_{sol} (Å ²)	0.31 , 31.7	EDS
L-test for twinning ²	$\langle L \rangle = 0.47$, $\langle L^2 \rangle = 0.29$	Xtriage
Estimated twinning fraction	0.457 for -h,-k,l 0.458 for h,-h-k,-l 0.459 for -k,-h,-l	Xtriage
F_o, F_c correlation	0.90	EDS
Total number of atoms	10448	wwPDB-VP
Average B, all atoms (Å ²)	31.0	wwPDB-VP

Xtriage's analysis on translational NCS is as follows: *The largest off-origin peak in the Patterson function is 4.45% of the height of the origin peak. No significant pseudotranslation is detected.*

¹Intensities estimated from amplitudes.

²Theoretical values of $\langle |L| \rangle$, $\langle L^2 \rangle$ for acentric reflections are 0.5, 0.333 respectively for untwinned datasets, and 0.375, 0.2 for perfectly twinned datasets.

5 Model quality [i](#)

5.1 Standard geometry [i](#)

Bond lengths and bond angles in the following residue types are not validated in this section: CYC, MEN

The Z score for a bond length (or angle) is the number of standard deviations the observed value is removed from the expected value. A bond length (or angle) with $|Z| > 5$ is considered an outlier worth inspection. RMSZ is the root-mean-square of all Z scores of the bond lengths (or angles).

Mol	Chain	Bond lengths		Bond angles	
		RMSZ	# Z >5	RMSZ	# Z >5
1	A	0.37	0/1236	0.60	0/1673
1	C	0.37	0/1236	0.59	0/1673
1	E	0.38	0/1236	0.59	0/1673
1	G	0.37	0/1236	0.59	0/1673
2	B	0.37	0/1222	0.64	0/1653
2	D	0.36	0/1222	0.65	0/1653
2	F	0.36	0/1222	0.64	0/1653
2	H	0.38	0/1222	0.64	0/1653
All	All	0.37	0/9832	0.62	0/13304

There are no bond length outliers.

There are no bond angle outliers.

There are no chirality outliers.

There are no planarity outliers.

5.2 Too-close contacts [i](#)

In the following table, the Non-H and H(model) columns list the number of non-hydrogen atoms and hydrogen atoms in the chain respectively. The H(added) column lists the number of hydrogen atoms added and optimized by MolProbity. The Clashes column lists the number of clashes within the asymmetric unit, whereas Symm-Clashes lists symmetry related clashes.

Mol	Chain	Non-H	H(model)	H(added)	Clashes	Symm-Clashes
1	A	1220	0	1219	103	0
1	C	1220	0	1219	100	0
1	E	1220	0	1219	92	0
1	G	1220	0	1219	102	0
2	B	1216	0	1227	119	0

Continued on next page...

Continued from previous page...

Mol	Chain	Non-H	H(model)	H(added)	Clashes	Symm-Clashes
2	D	1216	0	1228	99	0
2	F	1216	0	1228	105	0
2	H	1216	0	1228	111	0
3	A	43	0	37	5	0
3	B	43	0	37	4	0
3	C	43	0	37	5	0
3	D	43	0	37	4	0
3	E	43	0	37	5	0
3	F	43	0	37	4	0
3	G	43	0	37	5	0
3	H	43	0	38	6	0
4	A	38	0	0	4	0
4	B	48	0	0	17	0
4	C	51	0	0	6	0
4	D	45	0	0	9	0
4	E	45	0	0	7	0
4	F	45	0	0	9	0
4	G	49	0	0	10	0
4	H	39	0	0	13	0
All	All	10448	0	10084	778	0

The all-atom clashscore is defined as the number of clashes found per 1000 atoms (including hydrogen atoms). The all-atom clashscore for this structure is 39.

All (778) close contacts within the same asymmetric unit are listed below, sorted by their clash magnitude.

Atom-1	Atom-2	Interatomic distance (Å)	Clash overlap (Å)
2:H:84:CYS:SG	3:H:202:CYC:HAC2	1.26	1.75
2:B:75:MET:HG3	4:B:210:HOH:O	1.31	1.24
1:E:68:SER:HB3	1:E:69:PRO:HD2	1.48	0.95
3:E:201:CYC:HB	3:E:201:CYC:HMA1	1.33	0.94
2:H:77:THR:HG22	2:H:79:ARG:H	1.32	0.93
1:C:68:SER:HB3	1:C:69:PRO:HD2	1.48	0.93
1:G:68:SER:HB3	1:G:69:PRO:HD2	1.48	0.93
3:G:201:CYC:HB	3:G:201:CYC:HMA1	1.33	0.93
2:F:77:THR:HG22	2:F:79:ARG:H	1.33	0.92
3:A:201:CYC:HMA1	3:A:201:CYC:HB	1.34	0.92
2:D:77:THR:HG22	2:D:79:ARG:H	1.33	0.92
1:A:68:SER:HB3	1:A:69:PRO:HD2	1.48	0.92
3:C:201:CYC:HMA1	3:C:201:CYC:HB	1.35	0.91
2:B:71:MEN:OD1	2:B:125:PRO:HD3	1.71	0.90

Continued on next page...

Continued from previous page...

Atom-1	Atom-2	Interatomic distance (Å)	Clash overlap (Å)
1:E:41:ALA:O	1:E:45:THR:HG22	1.71	0.90
2:B:133:ILE:HD11	2:B:170:CYS:SG	2.13	0.89
1:G:41:ALA:O	1:G:45:THR:HG22	1.71	0.89
2:H:95:ALA:HA	4:H:233:HOH:O	1.72	0.89
2:F:130:VAL:HG13	2:F:170:CYS:SG	2.13	0.88
1:A:41:ALA:O	1:A:45:THR:HG22	1.72	0.88
1:C:41:ALA:O	1:C:45:THR:HG22	1.72	0.88
2:D:130:VAL:HG13	2:D:170:CYS:SG	2.14	0.88
2:H:130:VAL:HG13	2:H:170:CYS:SG	2.12	0.88
2:B:71:MEN:OD1	2:B:125:PRO:CD	2.22	0.87
2:B:130:VAL:HG13	2:B:170:CYS:SG	2.14	0.87
2:D:133:ILE:HD11	2:D:170:CYS:SG	2.16	0.86
2:F:133:ILE:HD11	2:F:170:CYS:SG	2.15	0.86
1:C:94:LEU:HD21	4:C:213:HOH:O	1.74	0.85
2:H:133:ILE:HD11	2:H:170:CYS:SG	2.17	0.84
2:F:86:ARG:HD2	4:F:203:HOH:O	1.77	0.84
1:E:93:ARG:NH1	2:F:16:GLY:HA2	1.93	0.84
1:A:76:TYR:H	1:A:80:MET:HB2	1.42	0.84
1:G:93:ARG:NH1	2:H:16:GLY:HA2	1.93	0.83
1:E:51:ILE:HA	1:E:139:VAL:HG11	1.61	0.83
1:G:76:TYR:H	1:G:80:MET:HB2	1.44	0.82
1:C:93:ARG:NH1	2:D:16:GLY:HA2	1.93	0.82
1:G:94:LEU:HD21	4:H:204:HOH:O	1.79	0.82
1:A:93:ARG:NH1	2:B:16:GLY:HA2	1.93	0.81
1:G:51:ILE:HA	1:G:139:VAL:HG11	1.61	0.81
1:C:76:TYR:H	1:C:80:MET:HB2	1.44	0.81
1:A:51:ILE:HA	1:A:139:VAL:HG11	1.62	0.80
1:E:76:TYR:H	1:E:80:MET:HB2	1.45	0.80
2:F:71:MEN:OD1	2:F:125:PRO:HD2	1.82	0.80
2:B:107:LEU:O	2:B:111:VAL:HB	1.82	0.80
1:C:51:ILE:HA	1:C:139:VAL:HG11	1.61	0.80
2:D:71:MEN:OD1	2:D:125:PRO:CD	2.29	0.80
2:D:71:MEN:OD1	2:D:125:PRO:HD2	1.82	0.79
1:C:112:LEU:HA	1:C:115:VAL:CG2	2.13	0.79
1:E:112:LEU:HA	1:E:115:VAL:CG2	2.14	0.78
2:B:112:LEU:HD13	2:B:172:GLY:HA3	1.65	0.78
2:B:86:ARG:HD2	4:B:205:HOH:O	1.83	0.78
1:G:112:LEU:HA	1:G:115:VAL:HG22	1.65	0.78
1:C:112:LEU:HA	1:C:115:VAL:HG22	1.65	0.78
2:B:70:GLY:O	2:B:71:MEN:HB2	1.84	0.78
2:F:71:MEN:OD1	2:F:125:PRO:CD	2.31	0.78

Continued on next page...

Continued from previous page...

Atom-1	Atom-2	Interatomic distance (Å)	Clash overlap (Å)
1:G:112:LEU:HA	1:G:115:VAL:CG2	2.13	0.78
1:C:30:PHE:O	1:C:33:THR:HG22	1.85	0.77
1:E:112:LEU:HA	1:E:115:VAL:HG22	1.65	0.77
1:A:30:PHE:O	1:A:33:THR:HG22	1.85	0.77
2:D:86:ARG:HD2	4:D:220:HOH:O	1.84	0.76
1:G:30:PHE:O	1:G:33:THR:HG22	1.85	0.76
1:E:30:PHE:O	1:E:33:THR:HG22	1.84	0.76
2:B:80:ARG:C	4:B:210:HOH:O	2.23	0.76
2:H:71:MEN:OD1	2:H:125:PRO:HD2	1.85	0.75
1:G:97:TYR:HB3	2:H:9:ILE:HD12	1.68	0.75
2:F:147:ASP:HB2	4:F:245:HOH:O	1.87	0.75
1:C:97:TYR:HB3	2:D:9:ILE:HD12	1.69	0.75
2:H:112:LEU:HD13	2:H:172:GLY:HA3	1.69	0.75
1:A:97:TYR:HB3	2:B:9:ILE:HD12	1.69	0.75
2:F:112:LEU:HD13	2:F:172:GLY:HA3	1.69	0.75
1:E:97:TYR:HB3	2:F:9:ILE:HD12	1.69	0.75
2:F:165:TYR:HB2	4:F:241:HOH:O	1.85	0.74
2:B:126:ILE:HD11	4:B:232:HOH:O	1.86	0.74
2:B:76:TYR:O	2:B:77:THR:CB	2.34	0.74
2:D:112:LEU:HD13	2:D:172:GLY:HA3	1.69	0.74
1:C:30:PHE:HD2	4:C:250:HOH:O	1.72	0.73
2:D:76:TYR:HB3	4:D:247:HOH:O	1.87	0.73
2:B:10:ASN:O	2:B:14:VAL:HG23	1.90	0.72
2:D:10:ASN:O	2:D:14:VAL:HG23	1.89	0.72
2:F:10:ASN:O	2:F:14:VAL:HG23	1.90	0.72
2:H:10:ASN:O	2:H:14:VAL:HG23	1.90	0.72
2:H:117:GLU:HG3	4:H:205:HOH:O	1.90	0.72
2:B:115:LEU:HD13	2:B:173:LEU:HD21	1.71	0.72
1:A:119:TYR:HD2	1:A:124:THR:CG2	2.03	0.71
2:B:76:TYR:O	2:B:77:THR:HB	1.89	0.71
2:B:77:THR:HG22	2:B:79:ARG:H	1.54	0.71
2:B:20:ASP:OD1	2:B:21:THR:N	2.23	0.71
2:H:129:THR:O	2:H:133:ILE:HG23	1.91	0.71
1:C:119:TYR:HD2	1:C:124:THR:CG2	2.04	0.71
2:B:129:THR:O	2:B:133:ILE:HG23	1.90	0.71
1:G:79:GLU:HB2	4:G:212:HOH:O	1.91	0.71
2:H:71:MEN:OD1	2:H:125:PRO:CD	2.37	0.71
1:E:119:TYR:HD2	1:E:124:THR:CG2	2.03	0.71
2:B:126:ILE:CD1	4:B:232:HOH:O	2.39	0.71
1:G:119:TYR:HD2	1:G:124:THR:CG2	2.04	0.71
1:G:72:ASN:OD1	1:G:124:THR:HB	1.90	0.71

Continued on next page...

Continued from previous page...

Atom-1	Atom-2	Interatomic distance (Å)	Clash overlap (Å)
1:E:72:ASN:OD1	1:E:124:THR:HB	1.91	0.70
1:C:133:ILE:HD13	1:C:169:VAL:HG11	1.73	0.70
2:D:112:LEU:HD22	2:D:172:GLY:O	1.92	0.70
1:E:100:VAL:HG11	2:F:27:LEU:HD13	1.73	0.70
1:C:72:ASN:OD1	1:C:124:THR:HB	1.92	0.70
1:A:100:VAL:HG21	2:B:19:LEU:HD11	1.73	0.70
2:F:129:THR:O	2:F:133:ILE:HG23	1.91	0.70
2:H:112:LEU:HD22	2:H:172:GLY:O	1.92	0.70
2:B:106:ILE:HD12	2:B:106:ILE:H	1.57	0.70
1:G:133:ILE:HD13	1:G:169:VAL:HG11	1.73	0.70
2:H:86:ARG:HD2	4:H:206:HOH:O	1.91	0.70
2:B:56:VAL:HG12	2:B:61:LEU:HG	1.74	0.69
1:E:133:ILE:HD13	1:E:169:VAL:HG11	1.74	0.69
2:D:129:THR:O	2:D:133:ILE:HG23	1.92	0.69
1:C:100:VAL:HG11	2:D:27:LEU:HD13	1.73	0.69
2:F:56:VAL:HG12	2:F:61:LEU:HG	1.74	0.69
1:A:72:ASN:OD1	1:A:124:THR:HB	1.92	0.69
1:C:126:ILE:N	1:C:127:PRO:HD2	2.08	0.69
2:F:112:LEU:HD22	2:F:172:GLY:O	1.92	0.69
1:A:100:VAL:HG11	2:B:27:LEU:HD13	1.74	0.69
2:H:56:VAL:HG12	2:H:61:LEU:HG	1.75	0.69
1:G:104:VAL:HG11	1:G:168:PHE:CD2	2.28	0.69
2:H:60:LEU:HB3	2:H:75:MET:HE1	1.75	0.69
1:A:133:ILE:HD13	1:A:169:VAL:HG11	1.73	0.68
1:C:104:VAL:HG11	1:C:168:PHE:CD2	2.28	0.68
1:A:104:VAL:HG11	1:A:168:PHE:CD2	2.28	0.68
1:E:112:LEU:HD23	1:E:115:VAL:HG21	1.76	0.68
1:E:126:ILE:N	1:E:127:PRO:HD2	2.08	0.68
1:G:100:VAL:HG11	2:H:27:LEU:HD13	1.73	0.68
1:A:100:VAL:HG21	2:B:19:LEU:CD1	2.23	0.68
1:A:108:GLU:HA	1:A:112:LEU:HB2	1.74	0.68
1:E:104:VAL:HG11	1:E:168:PHE:CD2	2.29	0.68
1:G:126:ILE:N	1:G:127:PRO:HD2	2.07	0.68
1:A:126:ILE:N	1:A:127:PRO:HD2	2.08	0.68
2:B:71:MEN:HB3	4:B:224:HOH:O	1.92	0.68
2:F:115:LEU:HD13	2:F:173:LEU:HD21	1.75	0.68
2:D:56:VAL:HG12	2:D:61:LEU:HG	1.75	0.67
2:B:112:LEU:CD1	2:B:172:GLY:HA3	2.24	0.67
2:F:126:ILE:HG12	4:F:216:HOH:O	1.94	0.67
2:F:95:ALA:HB1	4:F:241:HOH:O	1.94	0.67
2:F:71:MEN:HB2	4:F:226:HOH:O	1.94	0.67

Continued on next page...

Continued from previous page...

Atom-1	Atom-2	Interatomic distance (Å)	Clash overlap (Å)
1:G:112:LEU:HD23	1:G:115:VAL:HG21	1.75	0.67
2:H:115:LEU:HD13	2:H:173:LEU:HD21	1.75	0.67
2:D:115:LEU:HD13	2:D:173:LEU:HD21	1.77	0.67
1:C:112:LEU:HD23	1:C:115:VAL:HG21	1.75	0.67
1:G:40:ILE:O	1:G:43:THR:HG22	1.95	0.67
2:H:29:ALA:O	2:H:33:THR:HG22	1.95	0.66
2:F:60:LEU:HB3	2:F:75:MET:HE1	1.78	0.66
1:A:126:ILE:CG2	1:A:173:MET:O	2.44	0.66
2:B:71:MEN:OD1	2:B:125:PRO:HD2	1.95	0.66
1:C:40:ILE:O	1:C:43:THR:HG22	1.95	0.66
1:A:40:ILE:O	1:A:43:THR:HG22	1.96	0.66
2:B:6:THR:HG23	4:B:231:HOH:O	1.95	0.66
1:E:169:VAL:CG1	1:E:173:MET:HE3	2.26	0.66
1:A:169:VAL:CG1	1:A:173:MET:HE3	2.26	0.65
2:B:106:ILE:HD12	2:B:106:ILE:N	2.11	0.65
1:C:169:VAL:CG1	1:C:173:MET:HE3	2.26	0.65
2:D:29:ALA:O	2:D:33:THR:HG22	1.95	0.65
2:F:71:MEN:HE23	2:F:124:VAL:HA	1.77	0.65
1:C:20:SER:OG	1:C:23:GLU:HG3	1.97	0.65
2:B:125:PRO:O	2:B:129:THR:HG23	1.97	0.65
2:B:29:ALA:O	2:B:33:THR:HG22	1.95	0.65
2:B:65:ILE:O	2:B:65:ILE:HG13	1.95	0.65
1:E:40:ILE:O	1:E:43:THR:HG22	1.97	0.65
2:B:75:MET:HA	2:B:80:ARG:HB3	1.78	0.65
2:H:50:ASN:HB3	4:H:217:HOH:O	1.95	0.65
2:B:71:MEN:ND2	2:B:71:MEN:O	2.30	0.65
1:E:20:SER:OG	1:E:23:GLU:HG3	1.97	0.65
1:G:169:VAL:CG1	1:G:173:MET:HE3	2.26	0.65
2:F:29:ALA:O	2:F:33:THR:HG22	1.96	0.64
1:G:110:ILE:HG21	4:H:204:HOH:O	1.96	0.64
1:C:30:PHE:CD2	4:C:250:HOH:O	2.49	0.64
1:G:20:SER:OG	1:G:23:GLU:HG3	1.97	0.64
2:D:71:MEN:OD1	2:D:125:PRO:HD3	1.98	0.63
2:H:70:GLY:O	2:H:71:MEN:HB2	1.98	0.63
3:C:201:CYC:HMD2	3:C:201:CYC:HC	1.64	0.63
2:D:60:LEU:HB3	2:D:75:MET:HE1	1.79	0.62
1:G:25:ASP:HA	4:G:223:HOH:O	1.97	0.62
1:A:112:LEU:HA	1:A:115:VAL:CG2	2.29	0.62
1:A:126:ILE:HG22	1:A:173:MET:O	1.99	0.62
1:C:52:VAL:HG22	1:C:136:MET:CE	2.29	0.62
1:A:20:SER:OG	1:A:23:GLU:HG3	1.98	0.62

Continued on next page...

Continued from previous page...

Atom-1	Atom-2	Interatomic distance (Å)	Clash overlap (Å)
2:H:174:SER:HB3	4:H:240:HOH:O	1.98	0.62
2:B:113:ASN:HB2	4:B:243:HOH:O	1.98	0.62
1:G:52:VAL:HG22	1:G:136:MET:CE	2.29	0.62
1:G:7:LYS:NZ	4:G:236:HOH:O	2.32	0.62
1:E:52:VAL:HG22	1:E:136:MET:CE	2.29	0.62
2:H:20:ASP:OD1	2:H:21:THR:N	2.31	0.62
1:A:52:VAL:HG22	1:A:136:MET:CE	2.29	0.62
2:H:77:THR:HG22	2:H:79:ARG:N	2.12	0.61
1:E:119:TYR:HD2	1:E:124:THR:HG21	1.65	0.61
1:C:119:TYR:HD2	1:C:124:THR:HG21	1.66	0.61
2:D:65:ILE:HA	2:D:70:GLY:HA3	1.82	0.61
1:G:119:TYR:HD2	1:G:124:THR:HG21	1.65	0.61
3:G:201:CYC:HMD2	3:G:201:CYC:HC	1.65	0.61
3:A:201:CYC:HMD2	3:A:201:CYC:HC	1.65	0.61
3:E:201:CYC:HMD2	3:E:201:CYC:HC	1.65	0.61
2:F:76:TYR:O	2:F:77:THR:CB	2.49	0.61
1:G:90:TYR:HA	4:G:250:HOH:O	2.00	0.61
1:A:137:LYS:CE	4:E:205:HOH:O	2.48	0.60
2:F:70:GLY:O	2:F:71:MEN:HB2	2.01	0.60
2:F:65:ILE:HA	2:F:70:GLY:HA3	1.82	0.60
2:D:125:PRO:O	2:D:129:THR:HG23	2.02	0.60
2:F:77:THR:HG22	2:F:79:ARG:N	2.12	0.60
2:D:76:TYR:O	2:D:77:THR:CB	2.49	0.60
2:F:125:PRO:O	2:F:129:THR:HG23	2.02	0.60
2:H:125:PRO:O	2:H:129:THR:HG23	2.01	0.60
2:H:65:ILE:HA	2:H:70:GLY:HA3	1.82	0.60
2:H:96:THR:CG2	4:H:221:HOH:O	2.50	0.60
1:C:93:ARG:HH11	2:D:16:GLY:HA2	1.68	0.59
2:H:76:TYR:O	2:H:77:THR:CB	2.50	0.59
1:A:119:TYR:HD2	1:A:124:THR:HG21	1.65	0.59
2:B:4:ALA:O	2:B:8:VAL:HG23	2.02	0.59
2:D:4:ALA:O	2:D:8:VAL:HG23	2.02	0.59
2:H:4:ALA:O	2:H:8:VAL:HG23	2.02	0.59
2:D:106:ILE:N	2:D:106:ILE:HD12	2.18	0.59
2:H:98:ALA:HA	2:H:106:ILE:HD11	1.85	0.59
2:B:98:ALA:HA	2:B:106:ILE:HD11	1.85	0.59
2:D:98:ALA:HA	2:D:106:ILE:HD11	1.85	0.59
2:F:98:ALA:HA	2:F:106:ILE:HD11	1.85	0.59
2:B:112:LEU:HD22	2:B:172:GLY:O	2.02	0.59
2:F:4:ALA:O	2:F:8:VAL:HG23	2.02	0.58
2:F:63:SER:O	2:F:66:THR:HG22	2.03	0.58

Continued on next page...

Continued from previous page...

Atom-1	Atom-2	Interatomic distance (Å)	Clash overlap (Å)
2:B:77:THR:HB	2:B:80:ARG:CG	2.32	0.58
2:F:106:ILE:N	2:F:106:ILE:HD12	2.18	0.58
2:D:63:SER:O	2:D:66:THR:HG22	2.03	0.58
2:D:20:ASP:OD1	2:D:21:THR:N	2.31	0.58
1:G:68:SER:HB3	1:G:69:PRO:CD	2.30	0.58
2:B:75:MET:O	2:B:80:ARG:HB2	2.04	0.58
1:G:9:ILE:HB	2:H:1:MET:HE1	1.85	0.58
2:H:106:ILE:N	2:H:106:ILE:HD12	2.18	0.58
2:H:63:SER:O	2:H:66:THR:HG22	2.04	0.58
1:E:51:ILE:HA	1:E:139:VAL:CG1	2.34	0.58
2:F:71:MEN:OD1	2:F:125:PRO:HD3	2.02	0.58
1:A:93:ARG:HH11	2:B:16:GLY:HA2	1.68	0.57
2:D:70:GLY:O	2:D:71:MEN:HB2	2.04	0.57
1:E:9:ILE:HB	2:F:1:MET:HE1	1.86	0.57
2:B:63:SER:O	2:B:66:THR:HG22	2.03	0.57
1:E:93:ARG:HH11	2:F:16:GLY:HA2	1.67	0.57
1:G:93:ARG:HH11	2:H:16:GLY:HA2	1.67	0.57
1:G:52:VAL:HG22	1:G:136:MET:HE3	1.87	0.57
1:C:9:ILE:HB	2:D:1:MET:HE1	1.87	0.57
2:B:106:ILE:H	2:B:106:ILE:CD1	2.15	0.56
2:F:107:LEU:O	2:F:111:VAL:HB	2.05	0.56
1:A:112:LEU:HA	1:A:115:VAL:HG22	1.86	0.56
1:C:37:ARG:HH11	1:C:37:ARG:CG	2.18	0.56
1:E:37:ARG:HH11	1:E:37:ARG:CG	2.19	0.56
1:E:52:VAL:HG22	1:E:136:MET:HE3	1.87	0.56
1:E:68:SER:HB3	1:E:69:PRO:CD	2.30	0.56
2:D:107:LEU:O	2:D:111:VAL:HB	2.05	0.56
2:F:20:ASP:OD1	2:F:21:THR:N	2.31	0.56
1:G:37:ARG:HH11	1:G:37:ARG:CG	2.19	0.56
2:B:133:ILE:CD1	2:B:170:CYS:SG	2.90	0.56
2:H:126:ILE:CD1	2:H:127:ALA:H	2.19	0.56
3:E:201:CYC:NB	3:E:201:CYC:HMA1	2.14	0.56
1:C:68:SER:HB3	1:C:69:PRO:CD	2.30	0.56
1:E:76:TYR:N	1:E:80:MET:HB2	2.20	0.56
1:A:125:PRO:HG2	1:A:128:ALA:HB3	1.88	0.55
2:D:137:LYS:O	2:D:140:THR:HG22	2.07	0.55
1:G:76:TYR:N	1:G:80:MET:HB2	2.19	0.55
1:C:125:PRO:HG2	1:C:128:ALA:HB3	1.88	0.55
2:F:126:ILE:CD1	2:F:127:ALA:H	2.19	0.55
2:H:107:LEU:O	2:H:111:VAL:HB	2.05	0.55
2:H:96:THR:HG23	4:H:221:HOH:O	2.05	0.55

Continued on next page...

Continued from previous page...

Atom-1	Atom-2	Interatomic distance (Å)	Clash overlap (Å)
1:A:137:LYS:HE2	4:E:205:HOH:O	2.05	0.55
1:A:15:GLU:O	1:A:17:ARG:HG3	2.06	0.55
1:E:15:GLU:O	1:E:17:ARG:HG3	2.06	0.55
2:H:137:LYS:O	2:H:140:THR:HG22	2.07	0.55
1:C:76:TYR:N	1:C:80:MET:HB2	2.19	0.55
1:E:125:PRO:HG2	1:E:128:ALA:HB3	1.88	0.55
1:C:97:TYR:CG	2:D:9:ILE:HD12	2.42	0.55
2:F:71:MEN:CB	4:F:226:HOH:O	2.54	0.55
1:G:131:GLU:HG3	4:G:248:HOH:O	2.06	0.55
2:B:126:ILE:CD1	2:B:127:ALA:H	2.19	0.55
1:G:125:PRO:HG2	1:G:128:ALA:HB3	1.88	0.55
2:B:137:LYS:O	2:B:140:THR:HG22	2.07	0.55
1:A:37:ARG:HH11	1:A:37:ARG:CG	2.20	0.55
1:C:15:GLU:O	1:C:17:ARG:HG3	2.06	0.55
2:D:133:ILE:CD1	2:D:170:CYS:SG	2.93	0.55
1:G:37:ARG:NH1	1:G:37:ARG:HG2	2.22	0.55
1:A:67:VAL:HA	1:A:75:ALA:O	2.07	0.54
2:B:77:THR:HB	2:B:80:ARG:HG3	1.90	0.54
2:F:137:LYS:O	2:F:140:THR:HG22	2.07	0.54
1:C:37:ARG:NH1	1:C:37:ARG:HG2	2.21	0.54
1:C:97:TYR:CB	2:D:9:ILE:HD12	2.37	0.54
1:E:76:TYR:HE1	4:E:207:HOH:O	1.90	0.54
1:G:97:TYR:CG	2:H:9:ILE:HD12	2.42	0.54
2:D:76:TYR:O	2:D:77:THR:HB	2.07	0.54
1:E:97:TYR:CG	2:F:9:ILE:HD12	2.42	0.54
1:A:31:VAL:HG11	2:B:34:GLY:HA3	1.90	0.54
1:E:31:VAL:HG11	2:F:34:GLY:HA3	1.89	0.54
3:D:202:CYC:HC	3:D:202:CYC:HMD2	1.71	0.54
2:F:136:MET:O	2:F:140:THR:HG22	2.08	0.54
1:E:97:TYR:CB	2:F:9:ILE:HD12	2.37	0.54
1:G:31:VAL:HG11	2:H:34:GLY:HA3	1.90	0.54
1:G:97:TYR:CB	2:H:9:ILE:HD12	2.37	0.54
1:A:119:TYR:CE2	4:A:216:HOH:O	2.54	0.54
1:A:37:ARG:HG2	1:A:37:ARG:NH1	2.23	0.54
1:A:97:TYR:CG	2:B:9:ILE:HD12	2.42	0.54
1:E:37:ARG:HG2	1:E:37:ARG:NH1	2.22	0.54
2:F:76:TYR:O	2:F:77:THR:HB	2.07	0.54
1:A:147:GLU:OE2	1:E:29:ASN:HB3	2.08	0.54
2:B:51:ILE:O	2:B:51:ILE:HG22	2.08	0.54
2:D:126:ILE:CD1	2:D:127:ALA:H	2.20	0.54
1:A:33:THR:O	1:A:37:ARG:HG3	2.08	0.54

Continued on next page...

Continued from previous page...

Atom-1	Atom-2	Interatomic distance (Å)	Clash overlap (Å)
2:B:60:LEU:HD22	2:B:65:ILE:HD11	1.90	0.54
1:E:100:VAL:HG21	2:F:19:LEU:CD1	2.38	0.54
2:H:51:ILE:HG22	2:H:51:ILE:O	2.08	0.54
3:A:201:CYC:HMA1	3:A:201:CYC:NB	2.15	0.53
1:G:75:ALA:HB1	1:G:81:THR:HA	1.90	0.53
3:H:202:CYC:HC	3:H:202:CYC:HMD2	1.73	0.53
2:H:33:THR:CG2	2:H:37:ARG:HH12	2.21	0.53
2:B:33:THR:CG2	2:B:37:ARG:HH12	2.22	0.53
2:D:118:THR:O	2:D:121:SER:HB3	2.09	0.53
1:E:75:ALA:HB1	1:E:81:THR:HA	1.91	0.53
2:F:133:ILE:CD1	2:F:170:CYS:SG	2.92	0.53
3:F:202:CYC:HMD2	3:F:202:CYC:HC	1.72	0.53
2:H:40:ALA:O	2:H:44:ILE:HG12	2.09	0.53
1:C:75:ALA:HB1	1:C:81:THR:HA	1.90	0.53
2:D:80:ARG:HG3	2:D:80:ARG:HH11	1.74	0.53
1:G:15:GLU:O	1:G:17:ARG:HG3	2.07	0.53
1:C:31:VAL:HG11	2:D:34:GLY:HA3	1.89	0.53
2:D:40:ALA:O	2:D:44:ILE:HG12	2.09	0.53
2:H:76:TYR:O	2:H:77:THR:HB	2.08	0.53
1:A:9:ILE:HB	2:B:1:MET:HE1	1.90	0.53
2:B:19:LEU:N	4:B:213:HOH:O	2.36	0.53
3:B:202:CYC:HMD2	3:B:202:CYC:HC	1.72	0.53
2:H:136:MET:O	2:H:140:THR:HG22	2.09	0.53
2:H:133:ILE:CD1	2:H:170:CYS:SG	2.94	0.53
2:D:51:ILE:HG22	2:D:51:ILE:O	2.08	0.53
2:F:51:ILE:HG22	2:F:51:ILE:O	2.09	0.53
2:B:80:ARG:HG3	2:B:80:ARG:HH11	1.73	0.53
1:C:33:THR:O	1:C:37:ARG:HG3	2.09	0.53
2:D:77:THR:HG22	2:D:79:ARG:N	2.12	0.53
1:G:100:VAL:HG21	2:H:19:LEU:CD1	2.38	0.53
1:G:33:THR:O	1:G:37:ARG:HG3	2.09	0.53
2:B:136:MET:O	2:B:140:THR:HG22	2.09	0.53
1:A:97:TYR:CB	2:B:9:ILE:HD12	2.37	0.53
1:G:51:ILE:HA	1:G:139:VAL:CG1	2.34	0.53
1:A:52:VAL:HG22	1:A:136:MET:HE3	1.90	0.53
2:B:118:THR:O	2:B:121:SER:HB3	2.09	0.53
2:B:40:ALA:O	2:B:44:ILE:HG12	2.09	0.53
2:F:33:THR:CG2	2:F:37:ARG:HH12	2.21	0.53
1:A:51:ILE:HA	1:A:139:VAL:CG1	2.34	0.53
2:D:136:MET:O	2:D:140:THR:HG22	2.08	0.53
2:H:118:THR:O	2:H:121:SER:HB3	2.08	0.53

Continued on next page...

Continued from previous page...

Atom-1	Atom-2	Interatomic distance (Å)	Clash overlap (Å)
2:H:65:ILE:HG13	2:H:65:ILE:O	2.09	0.53
1:A:29:ASN:HB3	1:E:147:GLU:OE2	2.09	0.52
3:G:201:CYC:NB	3:G:201:CYC:HMA1	2.14	0.52
2:D:33:THR:CG2	2:D:37:ARG:HH12	2.22	0.52
2:F:40:ALA:O	2:F:44:ILE:HG12	2.09	0.52
2:F:65:ILE:HG13	2:F:65:ILE:O	2.09	0.52
2:H:140:THR:O	2:H:144:VAL:HG22	2.09	0.52
1:A:68:SER:HB3	1:A:69:PRO:CD	2.29	0.52
1:C:100:VAL:HG21	2:D:19:LEU:CD1	2.39	0.52
1:E:33:THR:O	1:E:37:ARG:HG3	2.08	0.52
2:B:140:THR:O	2:B:144:VAL:HG22	2.10	0.52
2:F:140:THR:O	2:F:144:VAL:HG22	2.10	0.52
1:A:45:THR:O	1:A:48:ARG:NH1	2.43	0.52
2:H:52:VAL:HG22	2:H:136:MET:CE	2.39	0.52
1:C:52:VAL:HG22	1:C:136:MET:HE3	1.92	0.52
1:G:110:ILE:CG2	4:H:204:HOH:O	2.56	0.52
3:C:201:CYC:HMA1	3:C:201:CYC:NB	2.15	0.52
2:D:52:VAL:HG22	2:D:136:MET:CE	2.39	0.52
2:F:80:ARG:HH11	2:F:80:ARG:HG3	1.73	0.52
2:F:93:ARG:O	2:F:96:THR:HG22	2.10	0.52
1:A:119:TYR:HD2	1:A:124:THR:HG23	1.74	0.52
1:E:22:GLY:O	1:E:26:ARG:HG3	2.10	0.52
2:F:2:GLN:HE21	2:F:10:ASN:HD22	1.58	0.52
2:B:2:GLN:HE21	2:B:10:ASN:HD22	1.58	0.52
2:D:21:THR:HG23	2:D:22:ALA:N	2.25	0.52
2:D:5:ILE:HG23	2:D:27:LEU:HD22	1.92	0.52
2:D:105:SER:HB3	4:D:207:HOH:O	2.10	0.51
2:H:93:ARG:O	2:H:96:THR:HG22	2.10	0.51
1:C:45:THR:O	1:C:48:ARG:NH1	2.43	0.51
1:E:108:GLU:HA	1:E:112:LEU:HB2	1.93	0.51
1:E:83:THR:O	1:E:86:ARG:HB3	2.11	0.51
1:C:108:GLU:HA	1:C:112:LEU:HB2	1.93	0.51
2:F:52:VAL:HG22	2:F:136:MET:CE	2.39	0.51
2:B:71:MEN:CG	2:B:71:MEN:O	2.56	0.51
1:C:31:VAL:HG13	2:D:31:PHE:HA	1.92	0.51
2:D:140:THR:O	2:D:144:VAL:HG22	2.10	0.51
2:F:118:THR:O	2:F:121:SER:HB3	2.10	0.51
1:G:45:THR:O	1:G:48:ARG:NH1	2.43	0.51
1:C:167:ASP:O	1:C:170:ILE:HG12	2.10	0.51
1:C:17:ARG:N	4:D:237:HOH:O	2.43	0.51
2:D:2:GLN:HE21	2:D:10:ASN:HD22	1.59	0.51

Continued on next page...

Continued from previous page...

Atom-1	Atom-2	Interatomic distance (Å)	Clash overlap (Å)
2:D:65:ILE:HG13	2:D:65:ILE:O	2.09	0.51
2:F:103:ASP:OD2	2:F:105:SER:HB2	2.10	0.51
2:H:21:THR:HG23	2:H:22:ALA:N	2.25	0.51
1:C:22:GLY:O	1:C:26:ARG:HG3	2.11	0.51
2:F:21:THR:HG23	2:F:22:ALA:N	2.25	0.51
2:H:103:ASP:OD2	2:H:105:SER:HB2	2.11	0.51
2:H:80:ARG:HG3	2:H:80:ARG:HH11	1.74	0.51
1:G:167:ASP:O	1:G:170:ILE:HG12	2.11	0.51
2:H:84:CYS:SG	3:H:202:CYC:CBC	2.95	0.51
1:G:131:GLU:CG	4:G:248:HOH:O	2.58	0.51
2:H:165:TYR:HB3	4:H:233:HOH:O	2.11	0.51
2:B:52:VAL:HG22	2:B:136:MET:CE	2.40	0.51
2:F:140:THR:HG21	2:F:166:PHE:HE1	1.76	0.51
1:G:108:GLU:HA	1:G:112:LEU:HB2	1.93	0.51
2:B:129:THR:HG22	3:B:202:CYC:HMC3	1.93	0.50
1:C:38:LEU:HD23	1:C:100:VAL:HG22	1.94	0.50
1:C:119:TYR:HD2	1:C:124:THR:HG23	1.75	0.50
1:C:51:ILE:HA	1:C:139:VAL:CG1	2.34	0.50
1:E:63:ARG:NH2	4:E:241:HOH:O	2.42	0.50
1:A:38:LEU:HD23	1:A:100:VAL:HG22	1.93	0.50
2:B:140:THR:HG23	2:B:141:ALA:N	2.26	0.50
2:B:93:ARG:O	2:B:96:THR:HG22	2.10	0.50
2:D:93:ARG:NH1	4:D:237:HOH:O	2.44	0.50
1:A:84:CYS:HA	3:A:201:CYC:CHD	2.42	0.50
1:A:83:THR:O	1:A:86:ARG:HB3	2.11	0.50
2:D:103:ASP:OD2	2:D:105:SER:HB2	2.11	0.50
2:D:140:THR:HG23	2:D:141:ALA:N	2.26	0.50
1:E:45:THR:O	1:E:48:ARG:NH1	2.43	0.50
2:H:2:GLN:HE21	2:H:10:ASN:HD22	1.59	0.50
1:A:167:ASP:O	1:A:170:ILE:HG12	2.11	0.50
2:D:24:MET:O	2:D:28:LYS:HG3	2.11	0.50
1:G:84:CYS:HA	3:G:201:CYC:CHD	2.41	0.50
1:G:31:VAL:HG13	2:H:31:PHE:HA	1.93	0.50
1:E:119:TYR:CD2	1:E:124:THR:HG21	2.46	0.50
1:E:126:ILE:N	1:E:127:PRO:CD	2.74	0.50
1:G:119:TYR:HD2	1:G:124:THR:HG23	1.75	0.50
2:B:5:ILE:HG23	2:B:27:LEU:HD22	1.94	0.50
2:B:24:MET:O	2:B:28:LYS:HG3	2.11	0.50
1:A:31:VAL:HG13	2:B:31:PHE:HA	1.93	0.50
2:B:81:TYR:N	4:B:210:HOH:O	2.45	0.50
1:C:84:CYS:HA	3:C:201:CYC:CHD	2.42	0.50

Continued on next page...

Continued from previous page...

Atom-1	Atom-2	Interatomic distance (Å)	Clash overlap (Å)
1:E:167:ASP:O	1:E:170:ILE:HG12	2.11	0.50
1:A:22:GLY:O	1:A:26:ARG:HG3	2.10	0.50
1:G:38:LEU:HD23	1:G:100:VAL:HG22	1.94	0.50
2:H:140:THR:HG21	2:H:166:PHE:HE1	1.77	0.50
2:H:24:MET:O	2:H:28:LYS:HG3	2.11	0.50
1:E:84:CYS:HA	3:E:201:CYC:CHD	2.42	0.50
1:G:86:ARG:HG2	1:G:86:ARG:HH11	1.77	0.50
2:D:93:ARG:O	2:D:96:THR:HG22	2.11	0.49
1:E:31:VAL:HG13	2:F:31:PHE:HA	1.93	0.49
2:H:140:THR:HG23	2:H:141:ALA:N	2.26	0.49
1:G:100:VAL:CG1	2:H:27:LEU:HD13	2.42	0.49
2:H:5:ILE:HG23	2:H:27:LEU:HD22	1.93	0.49
1:A:137:LYS:HE3	4:E:205:HOH:O	2.08	0.49
2:D:129:THR:HG22	3:D:202:CYC:HMC3	1.94	0.49
2:H:85:ILE:HG13	2:H:86:ARG:N	2.27	0.49
1:C:37:ARG:HH11	1:C:37:ARG:HG2	1.76	0.49
1:E:119:TYR:HD2	1:E:124:THR:HG23	1.74	0.49
2:F:85:ILE:HG13	2:F:86:ARG:N	2.28	0.49
2:D:85:ILE:HG13	2:D:86:ARG:N	2.27	0.49
1:E:86:ARG:HG2	1:E:86:ARG:HH11	1.78	0.49
2:F:129:THR:HG22	3:F:202:CYC:HMC3	1.94	0.49
1:G:6:THR:HB	2:H:3:ASP:OD1	2.13	0.49
1:A:86:ARG:HG2	1:A:86:ARG:HH11	1.77	0.49
1:A:100:VAL:CG1	2:B:27:LEU:HD13	2.42	0.49
1:C:134:ARG:HG3	1:C:170:ILE:HG21	1.94	0.49
2:F:5:ILE:HG23	2:F:27:LEU:HD22	1.93	0.49
1:E:6:THR:HB	2:F:3:ASP:OD1	2.12	0.49
1:G:22:GLY:O	1:G:26:ARG:HG3	2.11	0.49
2:F:140:THR:HG23	2:F:141:ALA:N	2.27	0.49
1:A:134:ARG:HG3	1:A:170:ILE:HG21	1.94	0.49
1:G:134:ARG:HG3	1:G:170:ILE:HG21	1.94	0.49
1:A:126:ILE:N	1:A:127:PRO:CD	2.75	0.49
1:C:126:ILE:N	1:C:127:PRO:CD	2.74	0.49
1:E:100:VAL:CG1	2:F:27:LEU:HD13	2.41	0.49
1:E:38:LEU:HD23	1:E:100:VAL:HG22	1.94	0.49
1:G:83:THR:O	1:G:86:ARG:HB3	2.13	0.49
2:B:140:THR:HG21	2:B:166:PHE:HE1	1.77	0.49
1:C:119:TYR:CD2	1:C:124:THR:HG21	2.47	0.49
2:F:19:LEU:N	4:F:204:HOH:O	2.35	0.49
2:B:85:ILE:HG13	2:B:86:ARG:N	2.28	0.49
2:D:140:THR:HG21	2:D:166:PHE:HE1	1.77	0.49

Continued on next page...

Continued from previous page...

Atom-1	Atom-2	Interatomic distance (Å)	Clash overlap (Å)
1:A:9:ILE:CG2	2:B:1:MET:HE2	2.43	0.48
1:A:6:THR:HB	2:B:3:ASP:OD1	2.13	0.48
1:E:134:ARG:HG3	1:E:170:ILE:HG21	1.94	0.48
1:G:37:ARG:HG2	1:G:37:ARG:HH11	1.77	0.48
2:H:129:THR:HG22	3:H:202:CYC:HMC3	1.95	0.48
2:B:126:ILE:HD12	2:B:126:ILE:N	2.28	0.48
2:F:24:MET:O	2:F:28:LYS:HG3	2.12	0.48
1:A:37:ARG:HG2	1:A:37:ARG:HH11	1.78	0.48
1:C:100:VAL:CG1	2:D:27:LEU:HD13	2.42	0.48
1:C:6:THR:HB	2:D:3:ASP:OD1	2.12	0.48
1:C:60:PHE:CD1	1:C:67:VAL:HG11	2.49	0.48
2:D:87:ASP:O	2:D:90:TYR:HB2	2.14	0.48
2:F:2:GLN:NE2	2:F:10:ASN:HD22	2.12	0.48
1:G:67:VAL:HA	1:G:75:ALA:O	2.14	0.48
1:A:60:PHE:CD1	1:A:67:VAL:HG11	2.49	0.48
1:C:67:VAL:HA	1:C:75:ALA:O	2.14	0.48
2:H:87:ASP:O	2:H:90:TYR:HB2	2.14	0.48
2:D:2:GLN:NE2	2:D:10:ASN:HD22	2.12	0.48
2:F:126:ILE:HD12	2:F:126:ILE:N	2.29	0.47
1:G:31:VAL:CG1	2:H:31:PHE:O	2.62	0.47
1:A:42:GLN:HA	1:A:45:THR:CG2	2.44	0.47
2:B:126:ILE:HG13	4:B:232:HOH:O	2.14	0.47
2:B:2:GLN:NE2	2:B:10:ASN:HD22	2.12	0.47
1:C:86:ARG:NH1	1:C:87:ASP:OD1	2.47	0.47
1:G:42:GLN:HA	1:G:45:THR:CG2	2.44	0.47
1:A:127:PRO:HG3	4:A:211:HOH:O	2.14	0.47
2:F:87:ASP:O	2:F:90:TYR:HB2	2.14	0.47
1:G:42:GLN:O	1:G:46:GLU:HG3	2.14	0.47
1:A:42:GLN:O	1:A:46:GLU:HG3	2.15	0.47
1:C:104:VAL:HG11	1:C:168:PHE:CE2	2.50	0.47
1:C:42:GLN:O	1:C:46:GLU:HG3	2.15	0.47
1:C:31:VAL:CG1	2:D:31:PHE:O	2.62	0.47
1:E:60:PHE:CD1	1:E:67:VAL:HG11	2.49	0.47
1:G:27:ILE:O	1:G:31:VAL:HG23	2.15	0.47
1:G:60:PHE:CD1	1:G:67:VAL:HG11	2.50	0.47
1:A:75:ALA:HB1	1:A:81:THR:HA	1.95	0.47
1:A:31:VAL:CG1	2:B:31:PHE:O	2.63	0.47
1:E:37:ARG:HH11	1:E:37:ARG:HG2	1.77	0.47
1:E:42:GLN:HA	1:E:45:THR:CG2	2.45	0.47
1:E:42:GLN:O	1:E:46:GLU:HG3	2.15	0.47
1:E:67:VAL:HA	1:E:75:ALA:O	2.15	0.47

Continued on next page...

Continued from previous page...

Atom-1	Atom-2	Interatomic distance (Å)	Clash overlap (Å)
2:H:126:ILE:HD12	2:H:126:ILE:N	2.30	0.47
2:B:80:ARG:O	4:B:210:HOH:O	2.20	0.47
1:E:27:ILE:O	1:E:31:VAL:HG23	2.14	0.47
1:E:31:VAL:CG1	2:F:31:PHE:O	2.63	0.47
1:G:37:ARG:NH1	1:G:37:ARG:CG	2.78	0.47
1:A:76:TYR:N	1:A:80:MET:HB2	2.20	0.47
2:F:52:VAL:HG22	2:F:136:MET:HE3	1.97	0.47
1:C:27:ILE:O	1:C:31:VAL:HG23	2.15	0.47
1:E:5:VAL:O	1:E:9:ILE:HG13	2.14	0.47
2:F:71:MEN:HE23	2:F:124:VAL:CA	2.41	0.47
2:H:2:GLN:NE2	2:H:10:ASN:HD22	2.12	0.47
2:B:87:ASP:O	2:B:90:TYR:HB2	2.14	0.47
1:C:9:ILE:CG2	2:D:1:MET:HE2	2.45	0.47
2:D:126:ILE:N	2:D:126:ILE:HD12	2.30	0.47
1:A:169:VAL:HG12	1:A:173:MET:HE3	1.96	0.47
1:A:27:ILE:O	1:A:31:VAL:HG23	2.15	0.47
2:D:106:ILE:HD12	2:D:106:ILE:H	1.80	0.47
1:E:43:THR:HG21	1:E:144:LEU:CD2	2.45	0.47
2:B:65:ILE:HA	2:B:70:GLY:HA3	1.97	0.46
1:A:104:VAL:HG11	1:A:168:PHE:CE2	2.50	0.46
1:G:137:LYS:HB2	1:G:166:PHE:CG	2.51	0.46
2:H:77:THR:HB	2:H:80:ARG:CG	2.46	0.46
2:B:126:ILE:CG1	4:B:232:HOH:O	2.64	0.46
1:C:169:VAL:HG12	1:C:173:MET:HE3	1.97	0.46
1:G:126:ILE:N	1:G:127:PRO:CD	2.74	0.46
1:C:137:LYS:HB2	1:C:166:PHE:CB	2.46	0.46
1:C:24:LEU:HD22	2:D:38:VAL:HG13	1.98	0.46
1:C:42:GLN:HA	1:C:45:THR:CG2	2.45	0.46
1:C:5:VAL:O	1:C:9:ILE:HG13	2.15	0.46
2:D:125:PRO:O	2:D:129:THR:CG2	2.64	0.46
1:E:137:LYS:HB2	1:E:166:PHE:CB	2.46	0.46
1:G:5:VAL:O	1:G:9:ILE:HG13	2.14	0.46
1:A:126:ILE:HG21	1:A:173:MET:O	2.14	0.46
1:C:43:THR:HG21	1:C:144:LEU:CD2	2.45	0.46
2:F:1:MET:HG3	2:F:106:ILE:HG23	1.98	0.46
1:G:43:THR:HG21	1:G:144:LEU:CD2	2.45	0.46
1:C:110:ILE:HG21	4:C:213:HOH:O	2.16	0.46
1:G:63:ARG:NH2	4:G:203:HOH:O	2.45	0.46
2:H:71:MEN:OD1	2:H:125:PRO:HD3	2.12	0.46
1:A:105:THR:N	1:A:106:PRO:HD2	2.31	0.46
1:A:5:VAL:O	1:A:9:ILE:HG13	2.15	0.46

Continued on next page...

Continued from previous page...

Atom-1	Atom-2	Interatomic distance (Å)	Clash overlap (Å)
1:C:105:THR:N	1:C:106:PRO:HD2	2.31	0.46
1:E:93:ARG:HH12	2:F:16:GLY:HA2	1.77	0.46
1:G:137:LYS:HB2	1:G:166:PHE:CB	2.45	0.46
1:A:137:LYS:HB2	1:A:166:PHE:CG	2.51	0.46
2:B:1:MET:HG3	2:B:106:ILE:HG23	1.98	0.46
1:C:37:ARG:NH1	1:C:37:ARG:CG	2.77	0.46
2:B:125:PRO:HG2	3:B:202:CYC:HMC3	1.97	0.46
1:C:137:LYS:HB2	1:C:166:PHE:CG	2.51	0.46
1:C:19:LEU:N	1:C:19:LEU:HD23	2.31	0.46
1:E:137:LYS:HB2	1:E:166:PHE:CG	2.51	0.46
1:E:19:LEU:N	1:E:19:LEU:HD23	2.31	0.46
1:E:9:ILE:CG2	2:F:1:MET:HE2	2.46	0.46
1:G:105:THR:N	1:G:106:PRO:HD2	2.31	0.46
2:H:52:VAL:HG22	2:H:136:MET:HE3	1.98	0.46
2:D:77:THR:HB	2:D:80:ARG:CG	2.46	0.45
1:G:19:LEU:HD23	1:G:19:LEU:N	2.31	0.45
2:F:106:ILE:HD12	2:F:106:ILE:H	1.81	0.45
1:G:104:VAL:HG11	1:G:168:PHE:CE2	2.50	0.45
2:H:1:MET:HG3	2:H:106:ILE:HG23	1.98	0.45
2:H:30:TYR:O	2:H:33:THR:HG23	2.17	0.45
1:A:137:LYS:HB2	1:A:166:PHE:CB	2.46	0.45
2:B:103:ASP:OD2	2:B:105:SER:N	2.37	0.45
2:D:71:MEN:CG	2:D:125:PRO:HD3	2.46	0.45
1:G:35:GLU:HA	4:G:232:HOH:O	2.16	0.45
1:A:115:VAL:HG12	1:A:119:TYR:CE1	2.51	0.45
1:A:37:ARG:NH1	1:A:37:ARG:CG	2.79	0.45
1:A:43:THR:HG21	1:A:144:LEU:CD2	2.45	0.45
1:C:115:VAL:HG12	1:C:119:TYR:CE1	2.51	0.45
2:F:77:THR:HB	2:F:80:ARG:CG	2.46	0.45
1:A:19:LEU:HD23	1:A:19:LEU:N	2.32	0.45
1:E:115:VAL:HG12	1:E:119:TYR:CE1	2.52	0.45
1:E:169:VAL:HG12	1:E:173:MET:HE3	1.96	0.45
1:G:115:VAL:HG12	1:G:119:TYR:CE1	2.51	0.45
1:A:119:TYR:CD2	1:A:124:THR:HG21	2.47	0.45
1:A:68:SER:CB	1:A:69:PRO:HD2	2.34	0.45
2:B:125:PRO:O	2:B:129:THR:CG2	2.63	0.45
2:D:1:MET:HG3	2:D:106:ILE:HG23	1.99	0.45
1:E:104:VAL:HG11	1:E:168:PHE:CE2	2.50	0.45
2:B:102:GLY:O	2:B:103:ASP:HB2	2.17	0.45
2:F:126:ILE:HD12	2:F:127:ALA:H	1.82	0.45
1:G:75:ALA:HA	1:G:80:MET:HB3	1.99	0.45

Continued on next page...

Continued from previous page...

Atom-1	Atom-2	Interatomic distance (Å)	Clash overlap (Å)
2:H:5:ILE:HG23	2:H:27:LEU:CD2	2.46	0.45
2:B:106:ILE:HD12	2:B:107:LEU:H	1.82	0.45
2:D:5:ILE:HG23	2:D:27:LEU:CD2	2.46	0.45
2:F:125:PRO:HG2	3:F:202:CYC:HMC3	1.98	0.45
2:D:125:PRO:HG2	3:D:202:CYC:HMC3	1.98	0.45
1:E:75:ALA:HA	1:E:80:MET:HB3	1.99	0.45
2:H:126:ILE:HD12	2:H:127:ALA:H	1.81	0.45
1:E:66:VAL:HG13	3:E:201:CYC:OC	2.16	0.45
1:G:28:LYS:HD3	4:G:223:HOH:O	2.17	0.45
2:H:125:PRO:O	2:H:129:THR:CG2	2.63	0.45
1:G:169:VAL:HG12	1:G:173:MET:HE3	1.97	0.44
1:A:112:LEU:HD23	1:A:115:VAL:HG21	2.00	0.44
1:A:86:ARG:NH1	1:A:90:TYR:CE1	2.85	0.44
2:B:5:ILE:HG23	2:B:27:LEU:CD2	2.47	0.44
1:E:54:GLN:HB3	4:E:243:HOH:O	2.18	0.44
2:F:71:MEN:CG	2:F:125:PRO:HD3	2.46	0.44
2:F:93:ARG:HH11	2:F:93:ARG:HG2	1.82	0.44
2:H:106:ILE:HD12	2:H:107:LEU:H	1.83	0.44
2:H:125:PRO:HG2	3:H:202:CYC:HMC3	1.98	0.44
1:A:115:VAL:HG12	1:A:119:TYR:CD1	2.52	0.44
2:B:52:VAL:HG22	2:B:136:MET:HE3	1.99	0.44
2:B:78:THR:CG2	2:B:78:THR:O	2.63	0.44
2:B:93:ARG:HH11	2:B:93:ARG:HG2	1.83	0.44
1:C:115:VAL:HG12	1:C:119:TYR:CD1	2.53	0.44
1:C:24:LEU:CD2	1:C:27:ILE:HD11	2.47	0.44
1:G:48:ARG:HG3	1:G:49:GLU:N	2.32	0.44
1:A:78:GLU:HA	1:A:81:THR:HG22	1.99	0.44
2:B:30:TYR:O	2:B:33:THR:HG23	2.17	0.44
2:B:47:ASN:HB2	2:B:51:ILE:HD11	1.99	0.44
2:F:125:PRO:O	2:F:129:THR:CG2	2.64	0.44
1:G:66:VAL:HG13	3:G:201:CYC:OC	2.16	0.44
1:A:66:VAL:HG13	3:A:201:CYC:OC	2.16	0.44
1:C:52:VAL:HG22	1:C:136:MET:HE1	1.97	0.44
1:C:75:ALA:HA	1:C:80:MET:HB3	1.99	0.44
1:C:78:GLU:HA	1:C:81:THR:HG22	1.99	0.44
2:D:30:TYR:O	2:D:33:THR:HG23	2.17	0.44
1:E:78:GLU:HA	1:E:81:THR:HG22	1.99	0.44
1:G:86:ARG:NH1	1:G:90:TYR:CE1	2.86	0.44
2:H:47:ASN:HB2	2:H:51:ILE:HD11	1.99	0.44
2:H:93:ARG:HH11	2:H:93:ARG:HG2	1.82	0.44
1:E:48:ARG:HG3	1:E:49:GLU:N	2.32	0.44

Continued on next page...

Continued from previous page...

Atom-1	Atom-2	Interatomic distance (Å)	Clash overlap (Å)
2:F:5:ILE:HG23	2:F:27:LEU:CD2	2.47	0.44
2:H:106:ILE:HD12	2:H:106:ILE:H	1.80	0.44
2:H:71:MEN:CG	2:H:71:MEN:O	2.65	0.44
2:B:106:ILE:HG13	4:B:209:HOH:O	2.17	0.44
2:B:21:THR:HB	4:B:225:HOH:O	2.16	0.44
1:C:48:ARG:O	1:C:52:VAL:HG23	2.18	0.44
2:D:52:VAL:HG22	2:D:136:MET:HE3	1.98	0.44
1:E:116:ARG:HB2	4:E:220:HOH:O	2.17	0.44
1:E:115:VAL:HG12	1:E:119:TYR:CD1	2.53	0.44
1:A:48:ARG:O	1:A:52:VAL:HG23	2.18	0.44
1:C:48:ARG:HG3	1:C:49:GLU:N	2.32	0.44
2:F:30:TYR:O	2:F:33:THR:HG23	2.17	0.44
1:C:66:VAL:HG13	3:C:201:CYC:OC	2.17	0.44
1:C:93:ARG:HH11	2:D:16:GLY:CA	2.31	0.44
1:E:105:THR:N	1:E:106:PRO:HD2	2.31	0.44
1:E:48:ARG:O	1:E:52:VAL:HG23	2.18	0.44
2:F:106:ILE:HD12	2:F:107:LEU:H	1.82	0.44
2:H:33:THR:HG23	2:H:37:ARG:HH12	1.83	0.44
2:H:71:MEN:CG	2:H:125:PRO:HD3	2.48	0.44
2:B:33:THR:HG23	2:B:37:ARG:HH12	1.84	0.43
2:D:93:ARG:HH11	2:D:93:ARG:HG2	1.82	0.43
2:D:1:MET:HG2	2:D:2:GLN:N	2.33	0.43
2:F:8:VAL:HG13	4:F:230:HOH:O	2.18	0.43
1:G:115:VAL:HG12	1:G:119:TYR:CD1	2.52	0.43
1:G:119:TYR:CD2	1:G:124:THR:HG21	2.47	0.43
1:A:52:VAL:HG22	1:A:136:MET:HE1	1.99	0.43
1:A:48:ARG:HG3	1:A:49:GLU:N	2.32	0.43
2:B:20:ASP:OD1	2:B:21:THR:HG22	2.18	0.43
1:E:86:ARG:NH1	1:E:90:TYR:CE1	2.86	0.43
2:F:1:MET:HG2	2:F:2:GLN:N	2.34	0.43
2:F:33:THR:HG23	2:F:37:ARG:HH12	1.83	0.43
2:F:70:GLY:O	2:F:71:MEN:CB	2.66	0.43
1:G:9:ILE:CG2	2:H:1:MET:HE2	2.48	0.43
2:D:106:ILE:HD12	2:D:107:LEU:H	1.82	0.43
1:C:93:ARG:HH12	2:D:16:GLY:HA2	1.77	0.43
2:D:33:THR:HG23	2:D:37:ARG:HH12	1.84	0.43
2:F:47:ASN:HB2	2:F:51:ILE:HD11	1.99	0.43
1:A:131:GLU:HG3	4:A:234:HOH:O	2.17	0.43
1:G:48:ARG:O	1:G:52:VAL:HG23	2.18	0.43
2:H:106:ILE:CD1	2:H:106:ILE:H	2.32	0.43
2:B:27:LEU:O	2:B:31:PHE:CD1	2.72	0.43

Continued on next page...

Continued from previous page...

Atom-1	Atom-2	Interatomic distance (Å)	Clash overlap (Å)
1:C:93:ARG:NH2	4:C:213:HOH:O	2.50	0.43
2:D:47:ASN:HB2	2:D:51:ILE:HD11	1.99	0.43
2:F:98:ALA:HB1	2:F:165:TYR:CD2	2.53	0.43
1:A:108:GLU:O	1:A:113:VAL:HG23	2.18	0.43
2:B:1:MET:HG2	2:B:2:GLN:N	2.34	0.43
1:C:16:ALA:HA	4:D:237:HOH:O	2.17	0.43
2:H:1:MET:HG2	2:H:2:GLN:N	2.34	0.43
1:G:86:ARG:HG2	1:G:86:ARG:NH1	2.34	0.43
2:B:103:ASP:CG	2:B:104:PRO:HD2	2.39	0.42
1:E:47:ASN:ND2	1:E:143:LEU:HD13	2.34	0.42
2:H:65:ILE:O	2:H:75:MET:HB3	2.19	0.42
1:C:81:THR:HG23	1:C:82:ALA:N	2.34	0.42
2:H:44:ILE:HG12	2:H:44:ILE:H	1.61	0.42
1:A:104:VAL:HG12	1:A:104:VAL:O	2.19	0.42
1:A:112:LEU:HD23	1:A:112:LEU:HA	1.87	0.42
2:B:98:ALA:HB1	2:B:165:TYR:CD2	2.53	0.42
1:G:93:ARG:HH12	2:H:16:GLY:HA2	1.77	0.42
1:C:137:LYS:HB2	1:C:166:PHE:HB3	2.02	0.42
1:E:51:ILE:HG23	1:E:139:VAL:HB	2.02	0.42
1:G:78:GLU:HA	1:G:81:THR:HG22	1.99	0.42
2:D:106:ILE:CD1	2:D:106:ILE:H	2.32	0.42
2:D:98:ALA:HB1	2:D:165:TYR:CD2	2.54	0.42
2:D:70:GLY:O	2:D:71:MEN:CB	2.66	0.42
2:F:93:ARG:C	2:F:96:THR:HG22	2.40	0.42
2:H:98:ALA:HB1	2:H:165:TYR:CD2	2.53	0.42
2:B:2:GLN:HE21	2:B:10:ASN:ND2	2.17	0.42
1:C:51:ILE:HG23	1:C:139:VAL:HB	2.02	0.42
1:A:47:ASN:ND2	1:A:143:LEU:HD13	2.35	0.42
1:A:51:ILE:HG23	1:A:139:VAL:HB	2.02	0.42
1:A:86:ARG:HG2	1:A:86:ARG:NH1	2.35	0.42
2:D:106:ILE:N	2:D:106:ILE:CD1	2.82	0.42
1:E:93:ARG:HH11	2:F:16:GLY:CA	2.31	0.42
2:H:27:LEU:O	2:H:31:PHE:CD1	2.72	0.42
1:G:134:ARG:NH2	4:G:229:HOH:O	2.53	0.42
1:G:51:ILE:HG23	1:G:139:VAL:HB	2.02	0.42
2:B:81:TYR:HA	4:B:210:HOH:O	2.19	0.42
1:C:104:VAL:HG12	1:C:104:VAL:O	2.20	0.42
2:D:27:LEU:O	2:D:31:PHE:CD1	2.73	0.42
2:B:78:THR:HG23	2:B:78:THR:O	2.19	0.42
1:C:47:ASN:ND2	1:C:143:LEU:HD13	2.35	0.42
1:G:112:LEU:O	1:G:115:VAL:HG23	2.20	0.42

Continued on next page...

Continued from previous page...

Atom-1	Atom-2	Interatomic distance (Å)	Clash overlap (Å)
1:G:24:LEU:HD22	2:H:38:VAL:HG13	2.02	0.42
1:A:137:LYS:HB2	1:A:166:PHE:HB3	2.01	0.41
2:B:126:ILE:HD12	2:B:127:ALA:H	1.82	0.41
1:C:24:LEU:HA	1:C:27:ILE:HG12	2.02	0.41
2:D:126:ILE:HD12	2:D:127:ALA:H	1.83	0.41
1:E:24:LEU:HD22	2:F:38:VAL:HG13	2.02	0.41
2:F:80:ARG:NH1	2:F:80:ARG:HG3	2.35	0.41
2:H:93:ARG:C	2:H:96:THR:HG22	2.39	0.41
2:B:122:LEU:HD23	4:B:233:HOH:O	2.20	0.41
2:D:93:ARG:C	2:D:96:THR:HG22	2.40	0.41
1:G:47:ASN:ND2	1:G:143:LEU:HD13	2.35	0.41
2:H:2:GLN:HE21	2:H:10:ASN:ND2	2.17	0.41
2:H:33:THR:HG23	2:H:37:ARG:NH1	2.35	0.41
1:A:81:THR:HG23	1:A:82:ALA:N	2.34	0.41
2:B:93:ARG:C	2:B:96:THR:HG22	2.40	0.41
2:F:33:THR:HG23	2:F:37:ARG:NH1	2.36	0.41
1:A:24:LEU:HD22	2:B:38:VAL:HG13	2.02	0.41
2:B:148:ALA:O	2:B:162:MET:N	2.49	0.41
2:F:27:LEU:O	2:F:31:PHE:CD1	2.72	0.41
1:G:137:LYS:HB2	1:G:166:PHE:HB3	2.01	0.41
2:F:2:GLN:HE21	2:F:10:ASN:ND2	2.17	0.41
1:C:112:LEU:O	1:C:115:VAL:HG23	2.20	0.41
2:D:106:ILE:HG13	4:D:207:HOH:O	2.20	0.41
2:B:33:THR:HG23	2:B:37:ARG:NH1	2.36	0.41
2:B:67:ARG:HB3	2:B:68:PRO:HD2	2.03	0.41
1:E:137:LYS:HB2	1:E:166:PHE:HB3	2.01	0.41
2:H:122:LEU:HD13	3:H:202:CYC:HBD1	2.02	0.41
1:A:93:ARG:HH12	2:B:16:GLY:HA2	1.77	0.41
2:B:77:THR:HG22	2:B:79:ARG:N	2.31	0.41
1:C:133:ILE:CD1	1:C:169:VAL:HG11	2.47	0.41
1:C:68:SER:CB	1:C:69:PRO:HD2	2.34	0.41
1:E:52:VAL:HG22	1:E:136:MET:HE1	2.01	0.41
1:E:86:ARG:HG2	1:E:86:ARG:NH1	2.35	0.41
2:F:65:ILE:HB	2:F:70:GLY:O	2.20	0.41
2:B:122:LEU:HD13	3:B:202:CYC:HBD1	2.03	0.41
1:C:13:ASP:HA	4:D:237:HOH:O	2.21	0.41
2:D:65:ILE:HB	2:D:70:GLY:O	2.21	0.41
1:G:147:GLU:C	1:G:149:ALA:N	2.74	0.41
1:G:93:ARG:HH11	2:H:16:GLY:CA	2.31	0.41
2:H:60:LEU:HD22	2:H:65:ILE:HD11	2.02	0.41
2:B:68:PRO:HA	2:B:76:TYR:CD2	2.55	0.41

Continued on next page...

Continued from previous page...

Atom-1	Atom-2	Interatomic distance (Å)	Clash overlap (Å)
2:F:44:ILE:H	2:F:44:ILE:HG12	1.61	0.41
1:A:147:GLU:C	1:A:149:ALA:N	2.74	0.41
1:C:78:GLU:HA	1:C:81:THR:CG2	2.51	0.40
3:D:202:CYC:HC	3:D:202:CYC:CMD	2.34	0.40
2:D:2:GLN:HE21	2:D:10:ASN:ND2	2.17	0.40
2:D:60:LEU:HD22	2:D:65:ILE:HD11	2.04	0.40
2:D:68:PRO:HA	2:D:76:TYR:CD2	2.56	0.40
1:E:104:VAL:O	1:E:104:VAL:HG12	2.20	0.40
1:G:81:THR:HG23	1:G:82:ALA:N	2.35	0.40
2:H:148:ALA:O	2:H:162:MET:N	2.49	0.40
1:A:83:THR:HB	4:A:222:HOH:O	2.21	0.40
1:G:78:GLU:HA	1:G:81:THR:CG2	2.52	0.40
2:H:138:GLU:HB3	4:H:228:HOH:O	2.22	0.40
2:H:21:THR:CG2	2:H:22:ALA:N	2.84	0.40
2:D:138:GLU:HB3	4:D:240:HOH:O	2.22	0.40
1:G:104:VAL:O	1:G:104:VAL:HG12	2.20	0.40
2:H:80:ARG:HG3	2:H:80:ARG:NH1	2.36	0.40
1:C:110:ILE:CG2	4:C:213:HOH:O	2.69	0.40
1:E:112:LEU:O	1:E:115:VAL:HG23	2.20	0.40
2:F:21:THR:CG2	2:F:22:ALA:N	2.85	0.40
2:H:65:ILE:HB	2:H:70:GLY:O	2.21	0.40
2:H:96:THR:HG21	4:H:221:HOH:O	2.19	0.40
1:A:51:ILE:HD11	1:A:143:LEU:HD12	2.04	0.40
1:C:147:GLU:C	1:C:149:ALA:N	2.74	0.40
2:F:122:LEU:HD13	3:F:202:CYC:HBD1	2.03	0.40
2:H:41:ALA:HB2	2:H:100:LEU:HD21	2.03	0.40

There are no symmetry-related clashes.

5.3 Torsion angles

5.3.1 Protein backbone

In the following table, the Percentiles column shows the percent Ramachandran outliers of the chain as a percentile score with respect to all X-ray entries followed by that with respect to entries of similar resolution.

The Analysed column shows the number of residues for which the backbone conformation was analysed, and the total number of residues.

Mol	Chain	Analysed	Favoured	Allowed	Outliers	Percentiles	
1	A	158/161 (98%)	144 (91%)	14 (9%)	0	100	100
1	C	158/161 (98%)	143 (90%)	14 (9%)	1 (1%)	28	64
1	E	158/161 (98%)	142 (90%)	15 (10%)	1 (1%)	28	64
1	G	158/161 (98%)	143 (90%)	14 (9%)	1 (1%)	28	64
2	B	158/161 (98%)	136 (86%)	20 (13%)	2 (1%)	14	43
2	D	158/161 (98%)	137 (87%)	19 (12%)	2 (1%)	14	43
2	F	158/161 (98%)	137 (87%)	19 (12%)	2 (1%)	14	43
2	H	158/161 (98%)	137 (87%)	19 (12%)	2 (1%)	14	43
All	All	1264/1288 (98%)	1119 (88%)	134 (11%)	11 (1%)	20	54

All (11) Ramachandran outliers are listed below:

Mol	Chain	Res	Type
2	B	77	THR
2	D	77	THR
2	F	77	THR
2	H	77	THR
2	D	111	VAL
2	F	111	VAL
2	H	111	VAL
2	B	111	VAL
1	C	113	VAL
1	E	113	VAL
1	G	113	VAL

5.3.2 Protein sidechains ⓘ

In the following table, the Percentiles column shows the percent sidechain outliers of the chain as a percentile score with respect to all X-ray entries followed by that with respect to entries of similar resolution.

The Analysed column shows the number of residues for which the sidechain conformation was analysed, and the total number of residues.

Mol	Chain	Analysed	Rotameric	Outliers	Percentiles	
1	A	129/130 (99%)	117 (91%)	12 (9%)	10	31
1	C	129/130 (99%)	117 (91%)	12 (9%)	10	31
1	E	129/130 (99%)	117 (91%)	12 (9%)	10	31
1	G	129/130 (99%)	117 (91%)	12 (9%)	10	31

Continued on next page...

Continued from previous page...

Mol	Chain	Analysed	Rotameric	Outliers	Percentiles	
2	B	123/123 (100%)	106 (86%)	17 (14%)	4	12
2	D	123/123 (100%)	107 (87%)	16 (13%)	5	15
2	F	123/123 (100%)	107 (87%)	16 (13%)	5	15
2	H	123/123 (100%)	106 (86%)	17 (14%)	4	12
All	All	1008/1012 (100%)	894 (89%)	114 (11%)	7	21

All (114) residues with a non-rotameric sidechain are listed below:

Mol	Chain	Res	Type
1	A	25	ASP
1	A	30	PHE
1	A	37	ARG
1	A	49	GLU
1	A	65	ASP
1	A	72	ASN
1	A	83	THR
1	A	87	ASP
1	A	92	LEU
1	A	103	ASP
1	A	116	ARG
1	A	124	THR
2	B	9	ILE
2	B	33	THR
2	B	36	LEU
2	B	44	ILE
2	B	75	MET
2	B	78	THR
2	B	92	LEU
2	B	106	ILE
2	B	115	LEU
2	B	126	ILE
2	B	129	THR
2	B	133	ILE
2	B	134	GLN
2	B	143	LEU
2	B	147	ASP
2	B	166	PHE
2	B	174	SER
1	C	25	ASP
1	C	30	PHE
1	C	37	ARG

Continued on next page...

Continued from previous page...

Mol	Chain	Res	Type
1	C	49	GLU
1	C	65	ASP
1	C	72	ASN
1	C	83	THR
1	C	87	ASP
1	C	92	LEU
1	C	103	ASP
1	C	116	ARG
1	C	124	THR
2	D	9	ILE
2	D	33	THR
2	D	36	LEU
2	D	44	ILE
2	D	78	THR
2	D	92	LEU
2	D	106	ILE
2	D	115	LEU
2	D	126	ILE
2	D	129	THR
2	D	133	ILE
2	D	134	GLN
2	D	143	LEU
2	D	147	ASP
2	D	166	PHE
2	D	174	SER
1	E	25	ASP
1	E	30	PHE
1	E	37	ARG
1	E	49	GLU
1	E	65	ASP
1	E	72	ASN
1	E	83	THR
1	E	87	ASP
1	E	92	LEU
1	E	103	ASP
1	E	116	ARG
1	E	124	THR
2	F	9	ILE
2	F	33	THR
2	F	36	LEU
2	F	44	ILE
2	F	78	THR

Continued on next page...

Continued from previous page...

Mol	Chain	Res	Type
2	F	92	LEU
2	F	106	ILE
2	F	115	LEU
2	F	126	ILE
2	F	129	THR
2	F	133	ILE
2	F	134	GLN
2	F	143	LEU
2	F	147	ASP
2	F	166	PHE
2	F	174	SER
1	G	25	ASP
1	G	30	PHE
1	G	37	ARG
1	G	49	GLU
1	G	65	ASP
1	G	72	ASN
1	G	83	THR
1	G	87	ASP
1	G	92	LEU
1	G	103	ASP
1	G	116	ARG
1	G	124	THR
2	H	9	ILE
2	H	33	THR
2	H	36	LEU
2	H	44	ILE
2	H	75	MET
2	H	78	THR
2	H	92	LEU
2	H	106	ILE
2	H	115	LEU
2	H	126	ILE
2	H	129	THR
2	H	133	ILE
2	H	134	GLN
2	H	143	LEU
2	H	147	ASP
2	H	166	PHE
2	H	174	SER

Some sidechains can be flipped to improve hydrogen bonding and reduce clashes. All (17) such sidechains are listed below:

Mol	Chain	Res	Type
1	A	47	ASN
1	A	120	ASN
2	B	10	ASN
2	B	47	ASN
1	C	47	ASN
1	C	54	GLN
2	D	2	GLN
1	E	47	ASN
1	E	54	GLN
1	E	120	ASN
2	F	2	GLN
2	F	47	ASN
1	G	47	ASN
1	G	54	GLN
1	G	120	ASN
2	H	2	GLN
2	H	47	ASN

5.3.3 RNA ⓘ

There are no RNA molecules in this entry.

5.4 Non-standard residues in protein, DNA, RNA chains ⓘ

4 non-standard protein/DNA/RNA residues are modelled in this entry.

In the following table, the Counts columns list the number of bonds (or angles) for which Mogul statistics could be retrieved, the number of bonds (or angles) that are observed in the model and the number of bonds (or angles) that are defined in the chemical component dictionary. The Link column lists molecule types, if any, to which the group is linked. The Z score for a bond length (or angle) is the number of standard deviations the observed value is removed from the expected value. A bond length (or angle) with $|Z| > 2$ is considered an outlier worth inspection. RMSZ is the root-mean-square of all Z scores of the bond lengths (or angles).

Mol	Type	Chain	Res	Link	Bond lengths			Bond angles		
					Counts	RMSZ	$\# Z > 2$	Counts	RMSZ	$\# Z > 2$
2	MEN	B	71	2	8,8,9	2.69	2 (25%)	8,9,11	1.65	2 (25%)
2	MEN	D	71	2	8,8,9	1.08	1 (12%)	8,9,11	2.08	1 (12%)
2	MEN	F	71	2	8,8,9	0.95	1 (12%)	8,9,11	2.08	1 (12%)
2	MEN	H	71	2	8,8,9	1.39	2 (25%)	8,9,11	2.35	2 (25%)

In the following table, the Chirals column lists the number of chiral outliers, the number of chiral

centers analysed, the number of these observed in the model and the number defined in the chemical component dictionary. Similar counts are reported in the Torsion and Rings columns. '-' means no outliers of that kind were identified.

Mol	Type	Chain	Res	Link	Chirals	Torsions	Rings
2	MEN	B	71	2	-	0/6/8/10	0/0/0/0
2	MEN	D	71	2	-	0/6/8/10	0/0/0/0
2	MEN	F	71	2	-	0/6/8/10	0/0/0/0
2	MEN	H	71	2	-	0/6/8/10	0/0/0/0

All (6) bond length outliers are listed below:

Mol	Chain	Res	Type	Atoms	Z	Observed(Å)	Ideal(Å)
2	H	71	MEN	CA-C	2.04	1.52	1.50
2	D	71	MEN	CA-C	2.06	1.53	1.50
2	F	71	MEN	CA-C	2.07	1.53	1.50
2	B	71	MEN	CA-C	2.11	1.53	1.50
2	H	71	MEN	CE2-ND2	3.17	1.51	1.45
2	B	71	MEN	CE2-ND2	7.24	1.58	1.45

All (6) bond angle outliers are listed below:

Mol	Chain	Res	Type	Atoms	Z	Observed(°)	Ideal(°)
2	H	71	MEN	CB-CA-C	-5.63	100.57	111.41
2	F	71	MEN	CB-CA-C	-5.60	100.62	111.41
2	D	71	MEN	CB-CA-C	-5.60	100.62	111.41
2	B	71	MEN	CB-CA-C	-2.24	107.09	111.41
2	H	71	MEN	CE2-ND2-CG	3.07	146.41	121.89
2	B	71	MEN	CE2-ND2-CG	3.65	151.01	121.89

There are no chirality outliers.

There are no torsion outliers.

There are no ring outliers.

4 monomers are involved in 29 short contacts:

Mol	Chain	Res	Type	Clashes	Symm-Clashes
2	B	71	MEN	7	0
2	D	71	MEN	6	0
2	F	71	MEN	10	0
2	H	71	MEN	6	0

5.5 Carbohydrates [i](#)

There are no carbohydrates in this entry.

5.6 Ligand geometry [i](#)

8 ligands are modelled in this entry.

In the following table, the Counts columns list the number of bonds (or angles) for which Mogul statistics could be retrieved, the number of bonds (or angles) that are observed in the model and the number of bonds (or angles) that are defined in the chemical component dictionary. The Link column lists molecule types, if any, to which the group is linked. The Z score for a bond length (or angle) is the number of standard deviations the observed value is removed from the expected value. A bond length (or angle) with $|Z| > 2$ is considered an outlier worth inspection. RMSZ is the root-mean-square of all Z scores of the bond lengths (or angles).

Mol	Type	Chain	Res	Link	Bond lengths			Bond angles		
					Counts	RMSZ	# $ Z > 2$	Counts	RMSZ	# $ Z > 2$
3	CYC	A	201	1	36,46,46	2.53	14 (38%)	44,67,67	4.34	21 (47%)
3	CYC	B	202	2	36,46,46	2.42	14 (38%)	44,67,67	4.37	16 (36%)
3	CYC	C	201	1	36,46,46	2.51	14 (38%)	44,67,67	4.34	21 (47%)
3	CYC	D	202	2	36,46,46	2.42	14 (38%)	44,67,67	4.33	16 (36%)
3	CYC	E	201	1	36,46,46	2.51	15 (41%)	44,67,67	4.32	21 (47%)
3	CYC	F	202	2	36,46,46	2.45	14 (38%)	44,67,67	4.35	16 (36%)
3	CYC	G	201	1	36,46,46	2.52	14 (38%)	44,67,67	4.33	21 (47%)
3	CYC	H	202	2	36,46,46	2.45	14 (38%)	44,67,67	4.36	16 (36%)

In the following table, the Chirals column lists the number of chiral outliers, the number of chiral centers analysed, the number of these observed in the model and the number defined in the chemical component dictionary. Similar counts are reported in the Torsion and Rings columns. '-' means no outliers of that kind were identified.

Mol	Type	Chain	Res	Link	Chirals	Torsions	Rings
3	CYC	A	201	1	-	2/21/74/74	0/4/4/4
3	CYC	B	202	2	-	2/21/74/74	0/4/4/4
3	CYC	C	201	1	-	2/21/74/74	0/4/4/4
3	CYC	D	202	2	-	2/21/74/74	0/4/4/4
3	CYC	E	201	1	-	2/21/74/74	0/4/4/4
3	CYC	F	202	2	-	2/21/74/74	0/4/4/4
3	CYC	G	201	1	-	2/21/74/74	0/4/4/4
3	CYC	H	202	2	-	2/21/74/74	0/4/4/4

All (113) bond length outliers are listed below:

Mol	Chain	Res	Type	Atoms	Z	Observed(Å)	Ideal(Å)
3	E	201	CYC	C1C-NC	-6.33	1.29	1.37
3	A	201	CYC	C1C-NC	-6.23	1.29	1.37
3	G	201	CYC	C1C-NC	-6.08	1.29	1.37
3	C	201	CYC	C1C-NC	-5.94	1.30	1.37
3	D	202	CYC	C1C-NC	-5.84	1.30	1.37
3	F	202	CYC	C1C-NC	-5.78	1.30	1.37
3	H	202	CYC	C1C-NC	-5.77	1.30	1.37
3	B	202	CYC	C1C-NC	-5.57	1.30	1.37
3	C	201	CYC	C4B-C3B	-3.15	1.41	1.48
3	A	201	CYC	C4B-C3B	-3.03	1.42	1.48
3	F	202	CYC	C4B-C3B	-2.96	1.42	1.48
3	B	202	CYC	C4B-C3B	-2.95	1.42	1.48
3	A	201	CYC	C1B-NB	-2.92	1.32	1.37
3	G	201	CYC	C4B-C3B	-2.89	1.42	1.48
3	C	201	CYC	C1B-NB	-2.88	1.32	1.37
3	E	201	CYC	C4B-C3B	-2.85	1.42	1.48
3	H	202	CYC	C4B-C3B	-2.83	1.42	1.48
3	E	201	CYC	C1B-NB	-2.83	1.33	1.37
3	D	202	CYC	C4B-C3B	-2.78	1.42	1.48
3	G	201	CYC	C1B-NB	-2.67	1.33	1.37
3	G	201	CYC	CMB-C2B	-2.55	1.45	1.50
3	F	202	CYC	C1B-NB	-2.50	1.33	1.37
3	E	201	CYC	CMB-C2B	-2.49	1.45	1.50
3	A	201	CYC	CMB-C2B	-2.45	1.45	1.50
3	C	201	CYC	CMB-C2B	-2.45	1.45	1.50
3	B	202	CYC	C1B-NB	-2.38	1.33	1.37
3	H	202	CYC	C1B-NB	-2.38	1.33	1.37
3	F	202	CYC	CMB-C2B	-2.37	1.45	1.50
3	B	202	CYC	CMB-C2B	-2.35	1.45	1.50
3	D	202	CYC	C2C-C3C	-2.35	1.47	1.54
3	H	202	CYC	CMB-C2B	-2.34	1.45	1.50
3	D	202	CYC	CMB-C2B	-2.32	1.45	1.50
3	H	202	CYC	C2C-C3C	-2.32	1.47	1.54
3	B	202	CYC	C2C-C3C	-2.30	1.48	1.54
3	F	202	CYC	C2C-C3C	-2.28	1.48	1.54
3	B	202	CYC	C4B-NB	-2.28	1.33	1.37
3	C	201	CYC	C4B-NB	-2.27	1.33	1.37
3	D	202	CYC	C4B-NB	-2.22	1.33	1.37
3	E	201	CYC	C4B-NB	-2.21	1.33	1.37
3	F	202	CYC	C4B-NB	-2.20	1.33	1.37
3	H	202	CYC	C4B-NB	-2.19	1.33	1.37
3	D	202	CYC	C1B-NB	-2.15	1.34	1.37

Continued on next page...

Continued from previous page...

Mol	Chain	Res	Type	Atoms	Z	Observed(Å)	Ideal(Å)
3	A	201	CYC	C4B-NB	-2.14	1.33	1.37
3	E	201	CYC	C2C-C3C	-2.08	1.48	1.54
3	G	201	CYC	C2C-C1C	2.01	1.53	1.52
3	A	201	CYC	C3B-C2B	2.02	1.41	1.36
3	E	201	CYC	C3B-C2B	2.05	1.41	1.36
3	H	202	CYC	CHA-C1A	2.09	1.37	1.35
3	C	201	CYC	C3B-C2B	2.10	1.41	1.36
3	G	201	CYC	C3B-C2B	2.20	1.41	1.36
3	D	202	CYC	CHA-C1A	2.34	1.37	1.35
3	F	202	CYC	CHA-C1A	2.38	1.37	1.35
3	B	202	CYC	CHA-C1A	2.48	1.37	1.35
3	E	201	CYC	C3C-C4C	2.51	1.54	1.50
3	G	201	CYC	C3C-C4C	2.53	1.54	1.50
3	C	201	CYC	C1D-CHD	2.60	1.50	1.40
3	A	201	CYC	C1D-CHD	2.60	1.50	1.40
3	E	201	CYC	C1D-CHD	2.62	1.50	1.40
3	A	201	CYC	C3C-C4C	2.63	1.54	1.50
3	G	201	CYC	C1D-CHD	2.68	1.50	1.40
3	C	201	CYC	C3C-C4C	2.69	1.55	1.50
3	D	202	CYC	C1D-CHD	2.72	1.50	1.40
3	H	202	CYC	C1D-CHD	2.77	1.50	1.40
3	B	202	CYC	C1D-CHD	2.79	1.50	1.40
3	F	202	CYC	C1D-CHD	2.81	1.51	1.40
3	F	202	CYC	C3B-C2B	2.81	1.42	1.36
3	B	202	CYC	C3B-C2B	2.83	1.42	1.36
3	D	202	CYC	C3B-C2B	2.83	1.42	1.36
3	H	202	CYC	C3B-C2B	2.84	1.42	1.36
3	E	201	CYC	CHA-C1A	3.18	1.38	1.35
3	B	202	CYC	CHB-C4A	3.35	1.48	1.40
3	C	201	CYC	CHA-C1A	3.40	1.38	1.35
3	D	202	CYC	CHB-C4A	3.46	1.48	1.40
3	H	202	CYC	CHB-C4A	3.50	1.48	1.40
3	E	201	CYC	C3D-C2D	3.52	1.48	1.37
3	G	201	CYC	C3D-C2D	3.55	1.48	1.37
3	F	202	CYC	CHB-C4A	3.56	1.49	1.40
3	C	201	CYC	C3D-C2D	3.59	1.48	1.37
3	A	201	CYC	C3D-C2D	3.59	1.48	1.37
3	G	201	CYC	CHA-C1A	3.62	1.38	1.35
3	A	201	CYC	OC-C1C	3.62	1.30	1.23
3	C	201	CYC	OC-C1C	3.69	1.30	1.23
3	G	201	CYC	OC-C1C	3.71	1.30	1.23
3	E	201	CYC	OC-C1C	3.75	1.30	1.23

Continued on next page...

Continued from previous page...

Mol	Chain	Res	Type	Atoms	Z	Observed(Å)	Ideal(Å)
3	A	201	CYC	CHA-C1A	3.79	1.38	1.35
3	D	202	CYC	OC-C1C	3.81	1.30	1.23
3	A	201	CYC	C2A-C3A	3.86	1.45	1.36
3	F	202	CYC	C2A-C3A	3.92	1.45	1.36
3	F	202	CYC	C3D-C2D	3.92	1.49	1.37
3	C	201	CYC	C2A-C3A	3.95	1.45	1.36
3	D	202	CYC	C2A-C3A	3.95	1.45	1.36
3	B	202	CYC	C3D-C2D	3.96	1.49	1.37
3	H	202	CYC	OC-C1C	3.98	1.31	1.23
3	E	201	CYC	C2A-C3A	3.99	1.45	1.36
3	H	202	CYC	C3D-C2D	4.02	1.49	1.37
3	B	202	CYC	C2A-C3A	4.03	1.45	1.36
3	G	201	CYC	C2A-C3A	4.04	1.45	1.36
3	B	202	CYC	OC-C1C	4.05	1.31	1.23
3	H	202	CYC	C2A-C3A	4.05	1.45	1.36
3	D	202	CYC	C3D-C2D	4.07	1.49	1.37
3	A	201	CYC	CHB-C4A	4.16	1.50	1.40
3	F	202	CYC	OC-C1C	4.19	1.31	1.23
3	C	201	CYC	CHB-C4A	4.22	1.50	1.40
3	E	201	CYC	CHB-C4A	4.23	1.50	1.40
3	G	201	CYC	CHB-C4A	4.24	1.50	1.40
3	C	201	CYC	OB-C4B	6.82	1.36	1.23
3	E	201	CYC	OB-C4B	6.82	1.36	1.23
3	A	201	CYC	OB-C4B	7.00	1.36	1.23
3	G	201	CYC	OB-C4B	7.06	1.36	1.23
3	B	202	CYC	OB-C4B	7.19	1.37	1.23
3	D	202	CYC	OB-C4B	7.19	1.37	1.23
3	F	202	CYC	OB-C4B	7.28	1.37	1.23
3	H	202	CYC	OB-C4B	7.46	1.37	1.23

All (148) bond angle outliers are listed below:

Mol	Chain	Res	Type	Atoms	Z	Observed(°)	Ideal(°)
3	B	202	CYC	C4B-C3B-C2B	-14.36	99.76	108.01
3	H	202	CYC	C4B-C3B-C2B	-14.33	99.77	108.01
3	F	202	CYC	C4B-C3B-C2B	-14.22	99.84	108.01
3	A	201	CYC	C4B-C3B-C2B	-14.16	99.87	108.01
3	D	202	CYC	C4B-C3B-C2B	-14.13	99.89	108.01
3	G	201	CYC	C4B-C3B-C2B	-14.07	99.93	108.01
3	E	201	CYC	C4B-C3B-C2B	-14.05	99.94	108.01
3	C	201	CYC	C4B-C3B-C2B	-14.02	99.95	108.01
3	B	202	CYC	OC-C1C-C2C	-11.64	116.84	126.25

Continued on next page...

Continued from previous page...

Mol	Chain	Res	Type	Atoms	Z	Observed(°)	Ideal(°)
3	F	202	CYC	OC-C1C-C2C	-11.60	116.87	126.25
3	D	202	CYC	OC-C1C-C2C	-11.49	116.97	126.25
3	H	202	CYC	OC-C1C-C2C	-11.48	116.98	126.25
3	C	201	CYC	OC-C1C-C2C	-10.69	117.61	126.25
3	G	201	CYC	OC-C1C-C2C	-10.58	117.70	126.25
3	A	201	CYC	OC-C1C-C2C	-10.50	117.76	126.25
3	E	201	CYC	OC-C1C-C2C	-10.40	117.84	126.25
3	G	201	CYC	OB-C4B-C3B	-8.10	119.07	128.11
3	B	202	CYC	OB-C4B-C3B	-8.06	119.12	128.11
3	A	201	CYC	OB-C4B-C3B	-8.04	119.14	128.11
3	C	201	CYC	OB-C4B-C3B	-8.01	119.17	128.11
3	F	202	CYC	OB-C4B-C3B	-8.00	119.19	128.11
3	E	201	CYC	OB-C4B-C3B	-7.97	119.22	128.11
3	H	202	CYC	OB-C4B-C3B	-7.97	119.22	128.11
3	D	202	CYC	OB-C4B-C3B	-7.81	119.40	128.11
3	G	201	CYC	C1B-NB-C4B	-4.64	104.53	110.70
3	E	201	CYC	C1B-NB-C4B	-4.62	104.56	110.70
3	A	201	CYC	C1B-NB-C4B	-4.56	104.63	110.70
3	C	201	CYC	C1B-NB-C4B	-4.45	104.78	110.70
3	B	202	CYC	C1B-NB-C4B	-4.38	104.88	110.70
3	H	202	CYC	C1B-NB-C4B	-4.33	104.94	110.70
3	D	202	CYC	C1B-NB-C4B	-4.33	104.94	110.70
3	F	202	CYC	C1B-NB-C4B	-4.31	104.96	110.70
3	B	202	CYC	C1A-C2A-C3A	-3.53	102.84	106.81
3	D	202	CYC	C1A-C2A-C3A	-3.47	102.92	106.81
3	H	202	CYC	C1A-C2A-C3A	-3.45	102.94	106.81
3	F	202	CYC	C1A-C2A-C3A	-3.38	103.02	106.81
3	C	201	CYC	C1A-C2A-C3A	-3.25	103.16	106.81
3	E	201	CYC	C1A-C2A-C3A	-3.22	103.20	106.81
3	H	202	CYC	CAA-CBA-CGA	-3.21	107.18	112.66
3	B	202	CYC	CAA-CBA-CGA	-3.20	107.20	112.66
3	G	201	CYC	C1A-C2A-C3A	-3.19	103.22	106.81
3	A	201	CYC	C1A-C2A-C3A	-3.16	103.27	106.81
3	D	202	CYC	CAA-CBA-CGA	-3.11	107.35	112.66
3	F	202	CYC	CAA-CBA-CGA	-3.09	107.38	112.66
3	G	201	CYC	CHB-C4A-NA	-2.89	119.41	124.97
3	A	201	CYC	CHB-C4A-NA	-2.83	119.52	124.97
3	E	201	CYC	CHB-C4A-NA	-2.79	119.61	124.97
3	C	201	CYC	CHB-C4A-NA	-2.77	119.64	124.97
3	G	201	CYC	CAA-CBA-CGA	-2.51	108.37	112.66
3	C	201	CYC	CAA-CBA-CGA	-2.50	108.39	112.66
3	A	201	CYC	CAA-CBA-CGA	-2.47	108.44	112.66

Continued on next page...

Continued from previous page...

Mol	Chain	Res	Type	Atoms	Z	Observed(°)	Ideal(°)
3	E	201	CYC	CAA-CBA-CGA	-2.44	108.50	112.66
3	C	201	CYC	C3A-C4A-NA	-2.31	105.48	110.53
3	A	201	CYC	C3A-C4A-NA	-2.24	105.65	110.53
3	E	201	CYC	C3A-C4A-NA	-2.22	105.68	110.53
3	G	201	CYC	C3A-C4A-NA	-2.18	105.76	110.53
3	G	201	CYC	CAA-C2A-C1A	2.01	128.59	125.00
3	A	201	CYC	CAA-C2A-C1A	2.05	128.67	125.00
3	E	201	CYC	CAA-C2A-C1A	2.11	128.76	125.00
3	C	201	CYC	C2B-C1B-NB	2.11	110.19	107.04
3	G	201	CYC	C1B-CHB-C4A	2.12	133.42	128.08
3	A	201	CYC	C1B-CHB-C4A	2.14	133.47	128.08
3	D	202	CYC	C2B-C1B-NB	2.14	110.23	107.04
3	C	201	CYC	CAA-C2A-C1A	2.14	128.83	125.00
3	E	201	CYC	CMA-C3A-C4A	2.16	128.41	125.04
3	C	201	CYC	C1B-CHB-C4A	2.17	133.54	128.08
3	B	202	CYC	C2B-C1B-NB	2.17	110.28	107.04
3	C	201	CYC	CMA-C3A-C4A	2.18	128.43	125.04
3	G	201	CYC	CMA-C3A-C4A	2.18	128.44	125.04
3	A	201	CYC	C2B-C1B-NB	2.18	110.29	107.04
3	H	202	CYC	C2B-C1B-NB	2.19	110.30	107.04
3	F	202	CYC	C2B-C1B-NB	2.19	110.30	107.04
3	A	201	CYC	CMA-C3A-C4A	2.19	128.45	125.04
3	E	201	CYC	C1B-CHB-C4A	2.19	133.60	128.08
3	E	201	CYC	CAB-C3B-C2B	2.20	131.30	127.49
3	C	201	CYC	CAB-C3B-C2B	2.23	131.36	127.49
3	G	201	CYC	C2B-C1B-NB	2.25	110.39	107.04
3	G	201	CYC	C4A-C3A-C2A	2.26	109.14	106.51
3	A	201	CYC	CAB-C3B-C2B	2.27	131.42	127.49
3	G	201	CYC	CAB-C3B-C2B	2.28	131.45	127.49
3	E	201	CYC	C2B-C1B-NB	2.30	110.46	107.04
3	H	202	CYC	C4A-C3A-C2A	2.31	109.19	106.51
3	A	201	CYC	C4A-C3A-C2A	2.31	109.19	106.51
3	E	201	CYC	C4A-C3A-C2A	2.32	109.20	106.51
3	D	202	CYC	CAB-C3B-C2B	2.33	131.53	127.49
3	F	202	CYC	CAB-C3B-C2B	2.36	131.58	127.49
3	D	202	CYC	C4A-C3A-C2A	2.36	109.25	106.51
3	B	202	CYC	C4A-C3A-C2A	2.37	109.25	106.51
3	C	201	CYC	C4A-C3A-C2A	2.37	109.26	106.51
3	F	202	CYC	C4A-C3A-C2A	2.39	109.28	106.51
3	B	202	CYC	CAB-C3B-C2B	2.42	131.68	127.49
3	H	202	CYC	CAB-C3B-C2B	2.44	131.73	127.49
3	G	201	CYC	CBD-CAD-C3D	2.56	117.38	112.48

Continued on next page...

Continued from previous page...

Mol	Chain	Res	Type	Atoms	Z	Observed(°)	Ideal(°)
3	A	201	CYC	CBD-CAD-C3D	2.63	117.50	112.48
3	E	201	CYC	CBD-CAD-C3D	2.68	117.60	112.48
3	H	202	CYC	CHB-C4A-C3A	2.73	131.37	124.81
3	B	202	CYC	CHB-C4A-C3A	2.73	131.39	124.81
3	C	201	CYC	CBD-CAD-C3D	2.74	117.72	112.48
3	D	202	CYC	CHB-C4A-C3A	2.76	131.46	124.81
3	F	202	CYC	CHB-C4A-C3A	2.76	131.46	124.81
3	H	202	CYC	C1A-NA-C4A	2.80	112.07	106.52
3	D	202	CYC	C1A-NA-C4A	2.81	112.09	106.52
3	B	202	CYC	C1A-NA-C4A	2.83	112.12	106.52
3	F	202	CYC	C1A-NA-C4A	2.84	112.15	106.52
3	G	201	CYC	C1A-NA-C4A	3.19	112.84	106.52
3	E	201	CYC	C1A-NA-C4A	3.26	112.97	106.52
3	A	201	CYC	C1A-NA-C4A	3.33	113.12	106.52
3	C	201	CYC	C1A-NA-C4A	3.37	113.18	106.52
3	B	202	CYC	CBD-CAD-C3D	4.10	120.33	112.48
3	D	202	CYC	C3C-C4C-NC	4.11	111.84	107.97
3	E	201	CYC	CHB-C4A-C3A	4.11	134.70	124.81
3	H	202	CYC	CBD-CAD-C3D	4.13	120.38	112.48
3	B	202	CYC	C3C-C4C-NC	4.15	111.88	107.97
3	G	201	CYC	CHB-C4A-C3A	4.16	134.83	124.81
3	A	201	CYC	CHB-C4A-C3A	4.16	134.83	124.81
3	H	202	CYC	C3C-C4C-NC	4.17	111.89	107.97
3	C	201	CYC	CHB-C4A-C3A	4.17	134.85	124.81
3	F	202	CYC	C3C-C4C-NC	4.19	111.92	107.97
3	A	201	CYC	C3C-C4C-NC	4.26	111.98	107.97
3	D	202	CYC	CBD-CAD-C3D	4.27	120.64	112.48
3	F	202	CYC	CBD-CAD-C3D	4.32	120.74	112.48
3	E	201	CYC	C3C-C4C-NC	4.36	112.07	107.97
3	C	201	CYC	C3C-C4C-NC	4.37	112.09	107.97
3	G	201	CYC	C3C-C4C-NC	4.48	112.19	107.97
3	H	202	CYC	CAB-C3B-C4B	8.27	128.50	121.53
3	B	202	CYC	CAB-C3B-C4B	8.34	128.56	121.53
3	F	202	CYC	CAB-C3B-C4B	8.37	128.58	121.53
3	D	202	CYC	CAB-C3B-C4B	8.37	128.58	121.53
3	G	201	CYC	CAB-C3B-C4B	8.42	128.62	121.53
3	C	201	CYC	CAB-C3B-C4B	8.49	128.69	121.53
3	A	201	CYC	CAB-C3B-C4B	8.52	128.71	121.53
3	E	201	CYC	CAB-C3B-C4B	8.58	128.76	121.53
3	B	202	CYC	C2C-C1C-NC	8.75	116.19	108.28
3	F	202	CYC	C2C-C1C-NC	8.79	116.23	108.28
3	H	202	CYC	C2C-C1C-NC	8.87	116.29	108.28

Continued on next page...

Continued from previous page...

Mol	Chain	Res	Type	Atoms	Z	Observed(°)	Ideal(°)
3	D	202	CYC	C2C-C1C-NC	8.92	116.34	108.28
3	E	201	CYC	C2C-C1C-NC	9.00	116.42	108.28
3	C	201	CYC	C2C-C1C-NC	9.17	116.57	108.28
3	A	201	CYC	C2C-C1C-NC	9.18	116.58	108.28
3	G	201	CYC	C2C-C1C-NC	9.19	116.58	108.28
3	D	202	CYC	C3B-C4B-NB	12.05	116.94	106.75
3	G	201	CYC	C3B-C4B-NB	12.07	116.96	106.75
3	F	202	CYC	C3B-C4B-NB	12.08	116.97	106.75
3	H	202	CYC	C3B-C4B-NB	12.09	116.97	106.75
3	C	201	CYC	C3B-C4B-NB	12.10	116.98	106.75
3	A	201	CYC	C3B-C4B-NB	12.13	117.01	106.75
3	E	201	CYC	C3B-C4B-NB	12.15	117.03	106.75
3	B	202	CYC	C3B-C4B-NB	12.26	117.12	106.75

There are no chirality outliers.

All (16) torsion outliers are listed below:

Mol	Chain	Res	Type	Atoms
3	H	202	CYC	C1B-CHB-C4A-C3A
3	F	202	CYC	C1B-CHB-C4A-C3A
3	D	202	CYC	C1B-CHB-C4A-C3A
3	B	202	CYC	C1B-CHB-C4A-C3A
3	H	202	CYC	C1B-CHB-C4A-NA
3	D	202	CYC	C1B-CHB-C4A-NA
3	F	202	CYC	C1B-CHB-C4A-NA
3	B	202	CYC	C1B-CHB-C4A-NA
3	A	201	CYC	C1B-CHB-C4A-C3A
3	G	201	CYC	C1B-CHB-C4A-C3A
3	E	201	CYC	C1B-CHB-C4A-C3A
3	C	201	CYC	C1B-CHB-C4A-C3A
3	A	201	CYC	C1B-CHB-C4A-NA
3	G	201	CYC	C1B-CHB-C4A-NA
3	E	201	CYC	C1B-CHB-C4A-NA
3	C	201	CYC	C1B-CHB-C4A-NA

There are no ring outliers.

8 monomers are involved in 38 short contacts:

Mol	Chain	Res	Type	Clashes	Symm-Clashes
3	A	201	CYC	5	0
3	B	202	CYC	4	0

Continued on next page...

Continued from previous page...

Mol	Chain	Res	Type	Clashes	Symm-Clashes
3	C	201	CYC	5	0
3	D	202	CYC	4	0
3	E	201	CYC	5	0
3	F	202	CYC	4	0
3	G	201	CYC	5	0
3	H	202	CYC	6	0

5.7 Other polymers [i](#)

There are no such residues in this entry.

5.8 Polymer linkage issues [i](#)

There are no chain breaks in this entry.

6 Fit of model and data [i](#)

6.1 Protein, DNA and RNA chains [i](#)

In the following table, the column labelled ‘#RSRZ> 2’ contains the number (and percentage) of RSRZ outliers, followed by percent RSRZ outliers for the chain as percentile scores relative to all X-ray entries and entries of similar resolution. The OWAB column contains the minimum, median, 95th percentile and maximum values of the occupancy-weighted average B-factor per residue. The column labelled ‘Q< 0.9’ lists the number of (and percentage) of residues with an average occupancy less than 0.9.

Mol	Chain	Analysed	<RSRZ>	#RSRZ>2	OWAB(Å ²)	Q<0.9
1	A	160/161 (99%)	-0.40	1 (0%) 89 88	9, 34, 60, 78	0
1	C	160/161 (99%)	-0.39	0 100 100	5, 33, 59, 75	1 (0%)
1	E	160/161 (99%)	-0.38	1 (0%) 89 88	3, 33, 61, 78	0
1	G	160/161 (99%)	-0.39	1 (0%) 89 88	11, 33, 60, 77	0
2	B	160/161 (99%)	-0.52	0 100 100	8, 27, 54, 68	0
2	D	160/161 (99%)	-0.52	0 100 100	9, 27, 52, 66	0
2	F	160/161 (99%)	-0.50	0 100 100	10, 28, 51, 67	0
2	H	160/161 (99%)	-0.52	0 100 100	5, 28, 50, 65	0
All	All	1280/1288 (99%)	-0.45	3 (0%) 94 95	3, 30, 55, 78	1 (0%)

All (3) RSRZ outliers are listed below:

Mol	Chain	Res	Type	RSRZ
1	E	30	PHE	2.3
1	A	30	PHE	2.3
1	G	30	PHE	2.2

6.2 Non-standard residues in protein, DNA, RNA chains [i](#)

In the following table, the Atoms column lists the number of modelled atoms in the group and the number defined in the chemical component dictionary. LLDF column lists the quality of electron density of the group with respect to its neighbouring residues in protein, DNA or RNA chains. The B-factors column lists the minimum, median, 95th percentile and maximum values of B factors of atoms in the group. The column labelled ‘Q< 0.9’ lists the number of atoms with occupancy less than 0.9.

Mol	Type	Chain	Res	Atoms	RSCC	RSR	LLDF	B-factors(Å ²)	Q<0.9
2	MEN	D	71	9/10	0.92	0.23	-	38,41,55,55	0

Continued on next page...

Continued from previous page...

Mol	Type	Chain	Res	Atoms	RSCC	RSR	LLDF	B-factors(\AA^2)	Q<0.9
2	MEN	F	71	9/10	0.92	0.24	-	44,54,58,60	0
2	MEN	H	71	9/10	0.91	0.22	-	41,50,53,54	0
2	MEN	B	71	9/10	0.90	0.22	-	46,49,57,58	0

6.3 Carbohydrates [i](#)

There are no carbohydrates in this entry.

6.4 Ligands [i](#)

In the following table, the Atoms column lists the number of modelled atoms in the group and the number defined in the chemical component dictionary. LLDF column lists the quality of electron density of the group with respect to its neighbouring residues in protein, DNA or RNA chains. The B-factors column lists the minimum, median, 95th percentile and maximum values of B factors of atoms in the group. The column labelled 'Q< 0.9' lists the number of atoms with occupancy less than 0.9.

Mol	Type	Chain	Res	Atoms	RSCC	RSR	LLDF	B-factors(\AA^2)	Q<0.9
3	CYC	D	202	43/43	0.96	0.18	1.07	20,26,34,35	0
3	CYC	F	202	43/43	0.95	0.19	0.87	22,29,35,36	0
3	CYC	H	202	43/43	0.94	0.18	0.74	15,21,30,31	0
3	CYC	B	202	43/43	0.95	0.17	0.48	15,23,28,28	0
3	CYC	C	201	43/43	0.96	0.17	0.47	20,27,32,34	0
3	CYC	E	201	43/43	0.97	0.16	-0.13	20,26,31,32	0
3	CYC	A	201	43/43	0.97	0.16	-0.18	18,23,28,29	0
3	CYC	G	201	43/43	0.98	0.13	-0.97	1,8,13,15	0

6.5 Other polymers [i](#)

There are no such residues in this entry.