



Full wwPDB X-ray Structure Validation Report ⓘ

May 28, 2020 – 09:55 pm BST

PDB ID : 2FNQ
Title : Insights from the X-ray crystal structure of coral 8R-lipoxygenase: calcium activation via A C2-like domain and a structural basis of product chirality
Authors : Oldham, M.L.; Brash, A.R.; Newcomer, M.E.
Deposited on : 2006-01-11
Resolution : 3.20 Å(reported)

This is a Full wwPDB X-ray Structure Validation Report for a publicly released PDB entry.

We welcome your comments at validation@mail.wwpdb.org

A user guide is available at

<https://www.wwpdb.org/validation/2017/XrayValidationReportHelp>

with specific help available everywhere you see the ⓘ symbol.

The following versions of software and data (see [references ⓘ](#)) were used in the production of this report:

MolProbity : 4.02b-467
Xtriage (Phenix) : 1.13
EDS : 2.11
Percentile statistics : 20191225.v01 (using entries in the PDB archive December 25th 2019)
Refmac : 5.8.0158
CCP4 : 7.0.044 (Gargrove)
Ideal geometry (proteins) : Engh & Huber (2001)
Ideal geometry (DNA, RNA) : Parkinson et al. (1996)
Validation Pipeline (wwPDB-VP) : 2.11

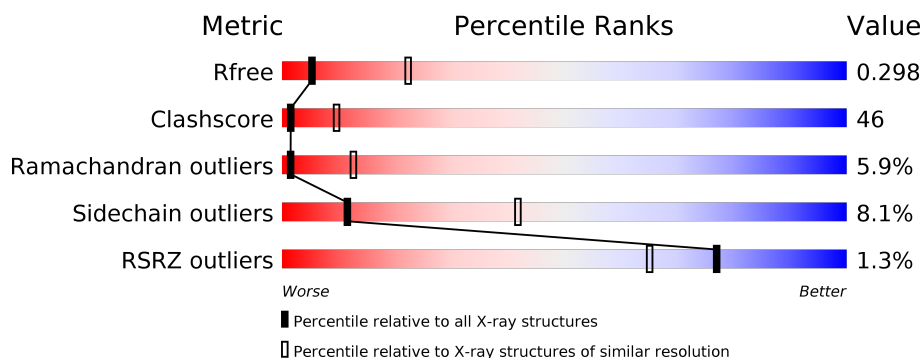
1 Overall quality at a glance

The following experimental techniques were used to determine the structure:

X-RAY DIFFRACTION

The reported resolution of this entry is 3.20 Å.

Percentile scores (ranging between 0-100) for global validation metrics of the entry are shown in the following graphic. The table shows the number of entries on which the scores are based.



Metric	Whole archive (#Entries)	Similar resolution (#Entries, resolution range(Å))
R_{free}	130704	1133 (3.20-3.20)
Clashscore	141614	1253 (3.20-3.20)
Ramachandran outliers	138981	1234 (3.20-3.20)
Sidechain outliers	138945	1233 (3.20-3.20)
RSRZ outliers	127900	1095 (3.20-3.20)

The table below summarises the geometric issues observed across the polymeric chains and their fit to the electron density. The red, orange, yellow and green segments on the lower bar indicate the fraction of residues that contain outliers for ≥ 3 , 2, 1 and 0 types of geometric quality criteria respectively. A grey segment represents the fraction of residues that are not modelled. The numeric value for each fraction is indicated below the corresponding segment, with a dot representing fractions $\leq 5\%$. The upper red bar (where present) indicates the fraction of residues that have poor fit to the electron density. The numeric value is given above the bar.

Mol	Chain	Length	Quality of chain
1	A	699	<div> <div>%</div> <div> <div></div> <div>35%</div> <div>51%</div> <div>8%</div> <div>• •</div> </div> </div>
1	B	699	<div> <div>2%</div> <div> <div></div> <div>35%</div> <div>52%</div> <div>9%</div> <div>• •</div> </div> </div>

2 Entry composition [i](#)

There are 3 unique types of molecules in this entry. The entry contains 10434 atoms, of which 0 are hydrogens and 0 are deuteriums.

In the tables below, the ZeroOcc column contains the number of atoms modelled with zero occupancy, the AltConf column contains the number of residues with at least one atom in alternate conformation and the Trace column contains the number of residues modelled with at most 2 atoms.

- Molecule 1 is a protein called Allene oxide synthase-lipoxygenase protein.

Mol	Chain	Residues	Atoms					ZeroOcc	AltConf	Trace
1	A	669	Total	C	N	O	S	0	0	0
			5213	3339	884	977	13			
1	B	669	Total	C	N	O	S	0	0	0
			5213	3339	884	977	13			

There are 12 discrepancies between the modelled and reference sequences:

Chain	Residue	Modelled	Actual	Comment	Reference
A	368	MET	-	CLONING ARTIFACT	UNP O16025
A	369	HIS	-	CLONING ARTIFACT	UNP O16025
A	370	HIS	-	CLONING ARTIFACT	UNP O16025
A	371	HIS	-	CLONING ARTIFACT	UNP O16025
A	372	HIS	-	CLONING ARTIFACT	UNP O16025
A	373	HIS	-	CLONING ARTIFACT	UNP O16025
B	368	MET	-	CLONING ARTIFACT	UNP O16025
B	369	HIS	-	CLONING ARTIFACT	UNP O16025
B	370	HIS	-	CLONING ARTIFACT	UNP O16025
B	371	HIS	-	CLONING ARTIFACT	UNP O16025
B	372	HIS	-	CLONING ARTIFACT	UNP O16025
B	373	HIS	-	CLONING ARTIFACT	UNP O16025

- Molecule 2 is FE (II) ION (three-letter code: FE2) (formula: Fe).

Mol	Chain	Residues	Atoms		ZeroOcc	AltConf
2	B	1	Total	Fe	0	0
			1	1		
2	A	1	Total	Fe	0	0
			1	1		

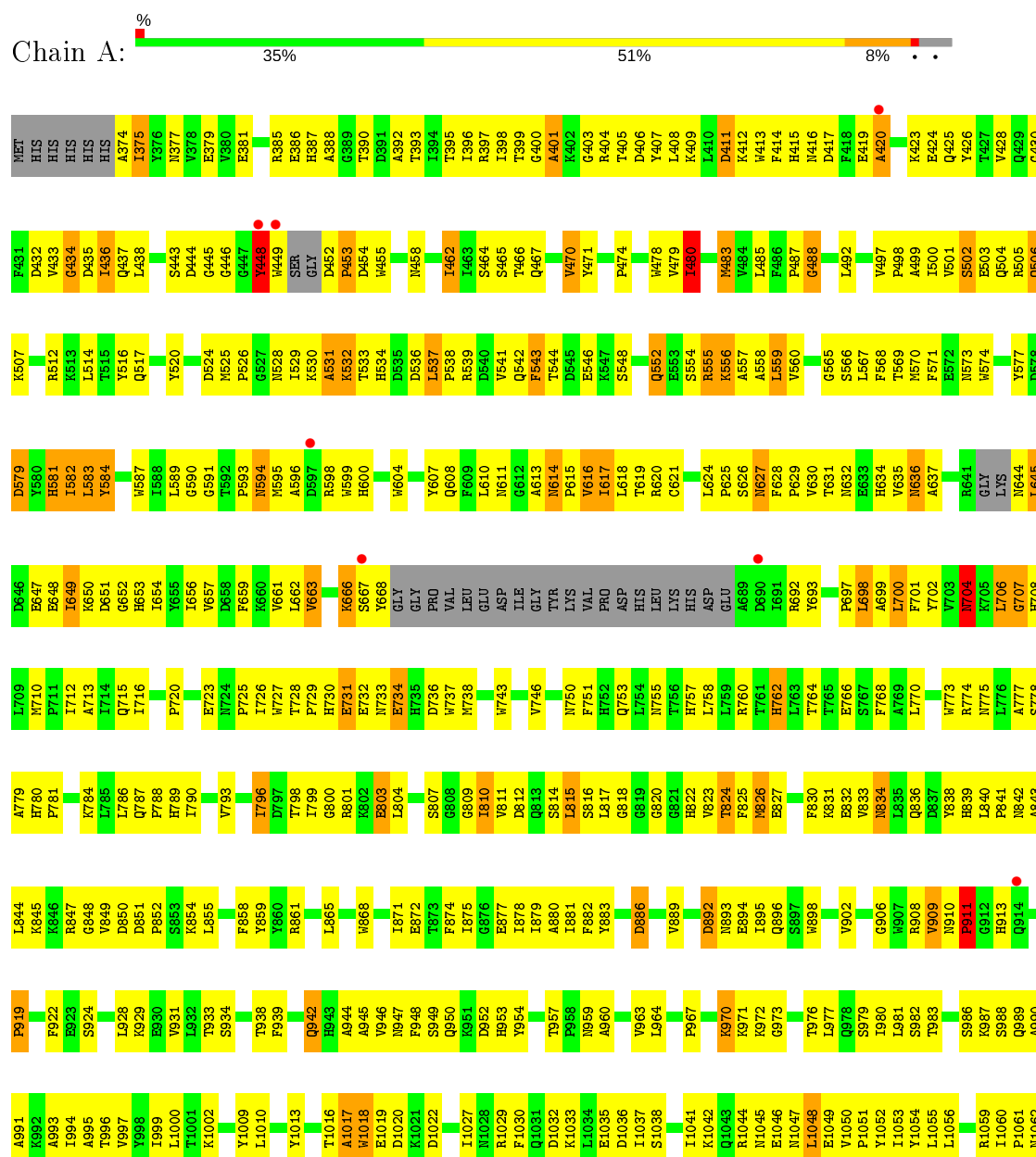
- Molecule 3 is CALCIUM ION (three-letter code: CA) (formula: Ca).


Mol	Chain	Residues	Atoms		ZeroOcc	AltConf
3	B	3	Total 3	Ca 3	0	0
3	A	3	Total 3	Ca 3	0	0

3 Residue-property plots

These plots are drawn for all protein, RNA and DNA chains in the entry. The first graphic for a chain summarises the proportions of the various outlier classes displayed in the second graphic. The second graphic shows the sequence view annotated by issues in geometry and electron density. Residues are color-coded according to the number of geometric quality criteria for which they contain at least one outlier: green = 0, yellow = 1, orange = 2 and red = 3 or more. A red dot above a residue indicates a poor fit to the electron density ($RSRZ > 2$). Stretches of 2 or more consecutive residues without any outlier are shown as a green connector. Residues present in the sample, but not in the model, are shown in grey.

- Molecule 1: Allene oxide synthase-lipoxygenase protein



Chain B:  2% 35% 52% 9% . .



4 Data and refinement statistics

Property	Value	Source
Space group	P 1 21 1	Depositor
Cell constants a, b, c, α , β , γ	69.55Å 78.02Å 176.49Å 90.00° 96.66° 90.00°	Depositor
Resolution (Å)	29.00 – 3.20 29.90 – 3.21	Depositor EDS
% Data completeness (in resolution range)	92.3 (29.00-3.20) 93.0 (29.90-3.21)	Depositor EDS
R_{merge}	(Not available)	Depositor
R_{sym}	(Not available)	Depositor
$\langle I/\sigma(I) \rangle$ ¹	3.81 (at 3.18Å)	Xtriage
Refinement program	CNS	Depositor
R, R_{free}	0.254 , 0.296 0.255 , 0.298	Depositor DCC
R_{free} test set	1529 reflections (4.97%)	wwPDB-VP
Wilson B-factor (Å ²)	51.1	Xtriage
Anisotropy	0.519	Xtriage
Bulk solvent k_{sol} (e/Å ³), B_{sol} (Å ²)	0.39 , 84.0	EDS
L-test for twinning ²	$\langle L \rangle = 0.48$, $\langle L^2 \rangle = 0.31$	Xtriage
Estimated twinning fraction	No twinning to report.	Xtriage
F_o, F_c correlation	0.86	EDS
Total number of atoms	10434	wwPDB-VP
Average B, all atoms (Å ²)	42.0	wwPDB-VP

Xtriage's analysis on translational NCS is as follows: *The largest off-origin peak in the Patterson function is 5.27% of the height of the origin peak. No significant pseudotranslation is detected.*

¹Intensities estimated from amplitudes.

²Theoretical values of $\langle |L| \rangle$, $\langle L^2 \rangle$ for acentric reflections are 0.5, 0.333 respectively for untwinned datasets, and 0.375, 0.2 for perfectly twinned datasets.

5 Model quality [i](#)

5.1 Standard geometry [i](#)

Bond lengths and bond angles in the following residue types are not validated in this section: CA, FE2

The Z score for a bond length (or angle) is the number of standard deviations the observed value is removed from the expected value. A bond length (or angle) with $|Z| > 5$ is considered an outlier worth inspection. RMSZ is the root-mean-square of all Z scores of the bond lengths (or angles).

Mol	Chain	Bond lengths		Bond angles	
		RMSZ	$\# Z > 5$	RMSZ	$\# Z > 5$
1	A	0.42	0/5358	0.70	3/7315 (0.0%)
1	B	0.42	0/5358	0.70	3/7315 (0.0%)
All	All	0.42	0/10716	0.70	6/14630 (0.0%)

There are no bond length outliers.

All (6) bond angle outliers are listed below:

Mol	Chain	Res	Type	Atoms	Z	Observed(°)	Ideal(°)
1	B	649	ILE	N-CA-C	-6.04	94.70	111.00
1	A	649	ILE	N-CA-C	-6.03	94.71	111.00
1	A	502	SER	N-CA-C	-5.30	96.69	111.00
1	B	502	SER	N-CA-C	-5.29	96.72	111.00
1	B	707	GLY	N-CA-C	5.12	125.91	113.10
1	A	707	GLY	N-CA-C	5.09	125.82	113.10

There are no chirality outliers.

There are no planarity outliers.

5.2 Too-close contacts [i](#)

In the following table, the Non-H and H(model) columns list the number of non-hydrogen atoms and hydrogen atoms in the chain respectively. The H(added) column lists the number of hydrogen atoms added and optimized by MolProbity. The Clashes column lists the number of clashes within the asymmetric unit, whereas Symm-Clashes lists symmetry related clashes.

Mol	Chain	Non-H	H(model)	H(added)	Clashes	Symm-Clashes
1	A	5213	0	4854	465	2
1	B	5213	0	4854	463	2
2	A	1	0	0	0	0

Continued on next page...

Continued from previous page...

Mol	Chain	Non-H	H(model)	H(added)	Clashes	Symm-Clashes
2	B	1	0	0	0	0
3	A	3	0	0	0	0
3	B	3	0	0	0	0
All	All	10434	0	9708	928	3

The all-atom clashscore is defined as the number of clashes found per 1000 atoms (including hydrogen atoms). The all-atom clashscore for this structure is 46.

All (928) close contacts within the same asymmetric unit are listed below, sorted by their clash magnitude.

Atom-1	Atom-2	Interatomic distance (Å)	Clash overlap (Å)
1:B:401:ALA:HB3	1:B:434:GLY:HA3	1.26	1.16
1:A:401:ALA:HB3	1:A:434:GLY:HA3	1.26	1.12
1:A:436:ILE:HD12	1:A:462:ILE:HD11	1.36	1.05
1:A:662:LEU:O	1:A:663:VAL:HG23	1.58	1.04
1:B:436:ILE:HD12	1:B:462:ILE:HD11	1.36	1.03
1:B:662:LEU:O	1:B:663:VAL:HG23	1.58	1.02
1:B:631:THR:H	1:B:634:HIS:HD2	1.05	1.01
1:B:834:ASN:ND2	1:B:836:GLN:H	1.60	0.99
1:A:631:THR:H	1:A:634:HIS:HD2	1.05	0.98
1:A:834:ASN:ND2	1:A:836:GLN:H	1.60	0.97
1:A:834:ASN:HD22	1:A:836:GLN:H	0.98	0.97
1:B:631:THR:H	1:B:634:HIS:CD2	1.85	0.94
1:A:631:THR:H	1:A:634:HIS:CD2	1.85	0.94
1:A:644:ASN:HD22	1:A:647:GLU:H	1.15	0.93
1:B:644:ASN:HD22	1:B:647:GLU:H	1.15	0.92
1:B:616:VAL:C	1:B:847:ARG:HH12	1.74	0.91
1:B:573:ASN:ND2	1:B:982:SER:HA	1.85	0.91
1:A:446:GLY:HA3	1:A:453:PRO:HB3	1.53	0.91
1:B:446:GLY:HA3	1:B:453:PRO:HB3	1.53	0.91
1:A:616:VAL:C	1:A:847:ARG:HH12	1.74	0.90
1:B:834:ASN:HD22	1:B:836:GLN:H	0.98	0.90
1:A:573:ASN:ND2	1:A:982:SER:HA	1.85	0.89
1:A:753:GLN:HE22	1:A:950:GLN:HE22	1.22	0.87
1:A:700:LEU:HD12	1:A:712:ILE:HD11	1.57	0.86
1:A:644:ASN:ND2	1:A:647:GLU:H	1.72	0.86
1:B:970:LYS:HD2	1:B:970:LYS:H	1.41	0.85
1:A:595:MET:HG2	1:A:608:GLN:NE2	1.91	0.85
1:B:595:MET:HG2	1:B:608:GLN:NE2	1.91	0.85
1:A:804:LEU:HA	1:A:810:ILE:HD11	1.59	0.85
1:B:573:ASN:HD22	1:B:982:SER:HA	1.39	0.85

Continued on next page...

Continued from previous page...

Atom-1	Atom-2	Interatomic distance (Å)	Clash overlap (Å)
1:B:700:LEU:HD12	1:B:712:ILE:HD11	1.57	0.85
1:A:573:ASN:HD22	1:A:982:SER:HA	1.39	0.84
1:B:644:ASN:ND2	1:B:647:GLU:H	1.72	0.84
1:A:970:LYS:HD2	1:A:970:LYS:H	1.41	0.84
1:A:608:GLN:HE22	1:A:959:ASN:HD21	1.23	0.84
1:B:753:GLN:HE22	1:B:950:GLN:HE22	1.22	0.84
1:B:804:LEU:HA	1:B:810:ILE:HD11	1.59	0.83
1:B:608:GLN:HE22	1:B:959:ASN:HD21	1.23	0.83
1:B:488:GLY:HA2	1:B:1019:GLU:HG3	1.61	0.83
1:A:1045:ASN:HA	1:A:1048:LEU:HD22	1.58	0.83
1:A:488:GLY:HA2	1:A:1019:GLU:HG3	1.61	0.83
1:B:666:LYS:H	1:B:666:LYS:HD3	1.45	0.82
1:B:1045:ASN:HA	1:B:1048:LEU:HD22	1.58	0.82
1:A:644:ASN:ND2	1:A:647:GLU:HG3	1.95	0.82
1:A:839:HIS:CD2	1:A:841:PRO:HD2	2.15	0.82
1:B:480:ILE:H	1:B:480:ILE:HD12	1.44	0.82
1:B:644:ASN:ND2	1:B:647:GLU:HG3	1.95	0.81
1:A:480:ILE:H	1:A:480:ILE:HD12	1.44	0.81
1:B:502:SER:C	1:B:504:GLN:H	1.84	0.81
1:B:839:HIS:CD2	1:B:841:PRO:HD2	2.15	0.81
1:B:780:HIS:CD2	1:B:781:PRO:HD2	2.16	0.81
1:A:938:THR:HA	1:A:942:GLN:HB2	1.62	0.81
1:A:666:LYS:H	1:A:666:LYS:HD3	1.45	0.81
1:A:834:ASN:HD22	1:A:836:GLN:N	1.78	0.81
1:A:502:SER:C	1:A:504:GLN:H	1.84	0.80
1:A:632:ASN:ND2	1:A:645:LEU:H	1.79	0.80
1:B:408:LEU:HB3	1:B:428:VAL:HG21	1.63	0.80
1:B:631:THR:N	1:B:634:HIS:HD2	1.79	0.80
1:A:537:LEU:HD13	1:A:541:VAL:HG23	1.64	0.80
1:A:659:PHE:HB3	1:A:662:LEU:HD23	1.63	0.80
1:A:780:HIS:CD2	1:A:781:PRO:HD2	2.16	0.80
1:B:537:LEU:HD13	1:B:541:VAL:HG23	1.64	0.80
1:A:631:THR:N	1:A:634:HIS:HD2	1.79	0.80
1:B:938:THR:HA	1:B:942:GLN:HB2	1.62	0.80
1:B:632:ASN:ND2	1:B:645:LEU:H	1.80	0.79
1:A:408:LEU:HB3	1:A:428:VAL:HG21	1.63	0.79
1:B:834:ASN:HD22	1:B:836:GLN:N	1.78	0.78
1:B:659:PHE:HB3	1:B:662:LEU:HD23	1.63	0.78
1:B:910:ASN:HB3	1:B:911:PRO:HD2	1.66	0.77
1:B:632:ASN:HD21	1:B:645:LEU:H	1.30	0.77
1:A:632:ASN:HD21	1:A:645:LEU:H	1.30	0.77

Continued on next page...

Continued from previous page...

Atom-1	Atom-2	Interatomic distance (Å)	Clash overlap (Å)
1:A:532:LYS:HE3	1:A:532:LYS:H	1.50	0.77
1:B:840:LEU:HB3	1:B:841:PRO:HD3	1.67	0.77
1:B:577:TYR:OH	1:B:980:ILE:HD11	1.86	0.76
1:A:840:LEU:HB3	1:A:841:PRO:HD3	1.67	0.76
1:A:910:ASN:HB3	1:A:911:PRO:HD2	1.67	0.75
1:A:577:TYR:OH	1:A:980:ILE:HD11	1.86	0.75
1:B:532:LYS:H	1:B:532:LYS:HE3	1.50	0.75
1:A:504:GLN:O	1:A:507:LYS:HB3	1.86	0.75
1:B:400:GLY:HA2	1:B:437:GLN:HG3	1.67	0.75
1:B:504:GLN:O	1:B:507:LYS:HB3	1.86	0.75
1:A:812:ASP:O	1:A:818:GLY:HA3	1.87	0.75
1:B:812:ASP:O	1:B:818:GLY:HA3	1.87	0.74
1:A:400:GLY:HA2	1:A:437:GLN:HG3	1.67	0.74
1:B:1048:LEU:HD21	1:B:1051:PRO:HA	1.70	0.74
1:B:728:THR:OG1	1:B:729:PRO:HD2	1.88	0.74
1:A:446:GLY:CA	1:A:453:PRO:HB3	2.18	0.73
1:A:1048:LEU:HD21	1:A:1051:PRO:HA	1.70	0.73
1:B:503:GLU:HA	1:B:506:GLN:HG2	1.69	0.73
1:A:503:GLU:HA	1:A:506:GLN:HG2	1.69	0.73
1:B:608:GLN:NE2	1:B:959:ASN:HD21	1.86	0.73
1:A:728:THR:OG1	1:A:729:PRO:HD2	1.88	0.73
1:A:503:GLU:O	1:A:507:LYS:HB2	1.89	0.73
1:A:624:LEU:HD11	1:A:630:VAL:HB	1.71	0.73
1:A:843:ALA:O	1:A:847:ARG:HG3	1.89	0.72
1:A:608:GLN:NE2	1:A:959:ASN:HD21	1.86	0.72
1:B:503:GLU:O	1:B:507:LYS:HB2	1.89	0.72
1:B:728:THR:HG23	1:B:730:HIS:H	1.55	0.72
1:B:820:GLY:O	1:B:823:VAL:HG22	1.88	0.72
1:B:624:LEU:HD11	1:B:630:VAL:HB	1.71	0.72
1:A:417:ASP:HB3	1:A:426:TYR:OH	1.89	0.72
1:A:820:GLY:O	1:A:823:VAL:HG22	1.88	0.72
1:B:417:ASP:HB3	1:B:426:TYR:OH	1.89	0.72
1:B:446:GLY:CA	1:B:453:PRO:HB3	2.18	0.72
1:B:843:ALA:O	1:B:847:ARG:HG3	1.89	0.72
1:A:845:LYS:HA	1:A:850:ASP:HB2	1.72	0.72
1:B:875:ILE:HD12	1:B:933:THR:HA	1.72	0.71
1:A:480:ILE:CD1	1:A:480:ILE:H	1.99	0.71
1:B:753:GLN:HE22	1:B:950:GLN:NE2	1.87	0.71
1:B:845:LYS:HA	1:B:850:ASP:HB2	1.72	0.71
1:A:875:ILE:HD12	1:A:933:THR:HA	1.72	0.70
1:A:552:GLN:O	1:A:555:ARG:HB3	1.92	0.70

Continued on next page...

Continued from previous page...

Atom-1	Atom-2	Interatomic distance (Å)	Clash overlap (Å)
1:A:753:GLN:HE22	1:A:950:GLN:NE2	1.87	0.70
1:A:1038:SER:O	1:A:1042:LYS:HG3	1.91	0.70
1:A:753:GLN:O	1:A:758:LEU:HD13	1.92	0.70
1:A:728:THR:HG23	1:A:730:HIS:H	1.55	0.69
1:A:942:GLN:O	1:A:946:VAL:HG12	1.92	0.69
1:B:1038:SER:O	1:B:1042:LYS:HG3	1.91	0.69
1:B:942:GLN:O	1:B:946:VAL:HG12	1.92	0.69
1:A:811:VAL:HG13	1:A:815:LEU:HD21	1.73	0.69
1:B:552:GLN:O	1:B:555:ARG:HB3	1.92	0.69
1:B:1045:ASN:C	1:B:1047:ASN:H	1.95	0.69
1:A:1045:ASN:C	1:A:1047:ASN:H	1.95	0.69
1:B:528:ASN:HB2	1:B:766:GLU:OE2	1.92	0.69
1:A:528:ASN:HB2	1:A:766:GLU:OE2	1.92	0.69
1:B:753:GLN:O	1:B:758:LEU:HD13	1.92	0.69
1:B:811:VAL:HG13	1:B:815:LEU:HD21	1.73	0.69
1:A:728:THR:O	1:A:731:GLU:HG2	1.92	0.69
1:B:412:LYS:HB2	1:B:415:HIS:CD2	2.29	0.68
1:B:728:THR:O	1:B:731:GLU:HG2	1.92	0.68
1:B:644:ASN:HD22	1:B:647:GLU:N	1.91	0.68
1:B:598:ARG:HH12	1:B:1049:GLU:HG2	1.59	0.68
1:B:820:GLY:HA2	1:B:822:HIS:CE1	2.29	0.68
1:A:996:THR:O	1:A:1000:LEU:HD23	1.94	0.68
1:A:820:GLY:HA2	1:A:822:HIS:CE1	2.29	0.67
1:B:996:THR:O	1:B:1000:LEU:HD23	1.94	0.67
1:A:645:LEU:O	1:A:645:LEU:HD12	1.95	0.67
1:A:598:ARG:HH12	1:A:1049:GLU:HG2	1.59	0.67
1:B:532:LYS:HG2	1:B:536:ASP:OD2	1.94	0.67
1:B:616:VAL:CA	1:B:847:ARG:HH12	2.08	0.67
1:B:607:TYR:CE2	1:B:611:ASN:HB2	2.30	0.67
1:B:492:LEU:HD11	1:B:882:PHE:O	1.95	0.67
1:B:970:LYS:CD	1:B:970:LYS:H	2.04	0.67
1:A:412:LYS:HB2	1:A:415:HIS:CD2	2.29	0.67
1:A:492:LEU:HD11	1:A:882:PHE:O	1.95	0.67
1:A:607:TYR:CE2	1:A:611:ASN:HB2	2.30	0.67
1:B:1045:ASN:HA	1:B:1048:LEU:CD2	2.25	0.67
1:A:533:THR:HG22	1:A:534:HIS:H	1.60	0.67
1:A:532:LYS:HG2	1:A:536:ASP:OD2	1.94	0.66
1:B:645:LEU:HD12	1:B:645:LEU:O	1.95	0.66
1:A:1045:ASN:HA	1:A:1048:LEU:CD2	2.25	0.66
1:A:608:GLN:HE22	1:A:959:ASN:ND2	1.94	0.66
1:A:635:VAL:O	1:A:637:ALA:N	2.29	0.66

Continued on next page...

Continued from previous page...

Atom-1	Atom-2	Interatomic distance (Å)	Clash overlap (Å)
1:B:635:VAL:O	1:B:637:ALA:N	2.29	0.66
1:B:645:LEU:C	1:B:645:LEU:HD12	2.15	0.66
1:B:594:ASN:HB2	1:B:595:MET:CE	2.25	0.66
1:A:594:ASN:HB2	1:A:595:MET:CE	2.25	0.66
1:A:977:LEU:O	1:A:981:LEU:HB2	1.96	0.66
1:B:608:GLN:HE22	1:B:959:ASN:ND2	1.94	0.66
1:A:616:VAL:CA	1:A:847:ARG:HH12	2.08	0.66
1:B:452:ASP:C	1:B:454:ASP:H	2.00	0.65
1:B:844:LEU:HD12	1:B:865:LEU:HD21	1.78	0.65
1:A:532:LYS:N	1:A:532:LYS:HE3	2.12	0.65
1:A:644:ASN:O	1:A:648:GLU:HB2	1.97	0.65
1:B:533:THR:HG22	1:B:534:HIS:H	1.60	0.65
1:B:804:LEU:HA	1:B:810:ILE:CD1	2.27	0.65
1:A:374:ALA:HA	1:A:430:GLY:O	1.95	0.65
1:A:804:LEU:HA	1:A:810:ILE:CD1	2.27	0.65
1:B:970:LYS:N	1:B:970:LYS:HD2	2.12	0.65
1:B:624:LEU:CD1	1:B:630:VAL:HB	2.27	0.65
1:A:438:LEU:C	1:A:438:LEU:HD12	2.17	0.65
1:A:452:ASP:C	1:A:454:ASP:H	1.99	0.65
1:A:624:LEU:CD1	1:A:630:VAL:HB	2.27	0.65
1:A:844:LEU:HD12	1:A:865:LEU:HD21	1.78	0.65
1:B:644:ASN:O	1:B:648:GLU:HB2	1.97	0.65
1:B:374:ALA:HA	1:B:430:GLY:O	1.96	0.65
1:A:533:THR:HG22	1:A:534:HIS:N	2.13	0.64
1:A:645:LEU:HD12	1:A:645:LEU:C	2.15	0.64
1:B:977:LEU:O	1:B:981:LEU:HB2	1.96	0.64
1:A:757:HIS:CE1	1:A:947:ASN:HD22	2.14	0.64
1:B:555:ARG:HG3	1:B:556:LYS:N	2.12	0.64
1:A:555:ARG:C	1:A:557:ALA:H	2.01	0.64
1:A:635:VAL:HG11	1:A:712:ILE:HD12	1.80	0.64
1:B:796:ILE:HG13	1:B:1065:ALA:O	1.97	0.64
1:B:757:HIS:CE1	1:B:947:ASN:HD22	2.14	0.64
1:B:438:LEU:C	1:B:438:LEU:HD12	2.17	0.64
1:B:555:ARG:O	1:B:557:ALA:N	2.31	0.64
1:A:796:ILE:HG13	1:A:1065:ALA:O	1.97	0.64
1:B:416:ASN:OD1	1:B:419:GLU:HG2	1.98	0.64
1:A:400:GLY:HA3	1:A:433:VAL:CG1	2.27	0.64
1:B:408:LEU:CB	1:B:428:VAL:HG21	2.28	0.64
1:B:444:ASP:O	1:B:446:GLY:N	2.31	0.64
1:B:532:LYS:HE3	1:B:532:LYS:N	2.12	0.64
1:A:555:ARG:HG3	1:A:556:LYS:N	2.12	0.64

Continued on next page...

Continued from previous page...

Atom-1	Atom-2	Interatomic distance (Å)	Clash overlap (Å)
1:B:816:SER:OG	1:B:963:VAL:HA	1.97	0.64
1:A:416:ASN:OD1	1:A:419:GLU:HG2	1.98	0.63
1:A:574:TRP:NE1	1:A:987:LYS:HA	2.14	0.63
1:A:816:SER:OG	1:A:963:VAL:HA	1.97	0.63
1:B:892:ASP:O	1:B:896:GLN:HG2	1.99	0.63
1:A:408:LEU:CB	1:A:428:VAL:HG21	2.28	0.63
1:A:617:ILE:O	1:A:619:THR:HG23	1.99	0.63
1:B:502:SER:C	1:B:504:GLN:N	2.52	0.63
1:B:617:ILE:O	1:B:619:THR:HG23	1.99	0.63
1:A:444:ASP:O	1:A:446:GLY:N	2.31	0.63
1:B:400:GLY:HA3	1:B:433:VAL:CG1	2.28	0.63
1:B:555:ARG:C	1:B:557:ALA:H	2.01	0.63
1:A:502:SER:C	1:A:504:GLN:N	2.52	0.63
1:A:555:ARG:O	1:A:557:ALA:N	2.31	0.63
1:A:644:ASN:HD22	1:A:647:GLU:N	1.91	0.63
1:A:970:LYS:HD2	1:A:970:LYS:N	2.12	0.62
1:B:533:THR:HG22	1:B:534:HIS:N	2.13	0.62
1:B:635:VAL:HG11	1:B:712:ILE:HD12	1.79	0.62
1:A:666:LYS:N	1:A:666:LYS:HD3	2.14	0.62
1:A:798:THR:HA	1:A:801:ARG:HH12	1.65	0.62
1:B:594:ASN:HB2	1:B:595:MET:HE2	1.81	0.62
1:B:574:TRP:NE1	1:B:987:LYS:HA	2.13	0.62
1:A:403:GLY:O	1:A:433:VAL:HG22	1.99	0.62
1:A:892:ASP:O	1:A:896:GLN:HG2	1.99	0.62
1:B:403:GLY:O	1:B:433:VAL:HG22	1.99	0.62
1:A:1059:ARG:O	1:A:1061:PRO:HD3	1.99	0.62
1:A:377:ASN:O	1:A:462:ILE:HA	2.00	0.62
1:A:498:PRO:HG2	1:A:501:VAL:CG2	2.30	0.62
1:B:1059:ARG:O	1:B:1061:PRO:HD3	1.99	0.62
1:A:942:GLN:HA	1:A:942:GLN:OE1	1.99	0.62
1:B:942:GLN:HA	1:B:942:GLN:OE1	1.99	0.62
1:A:875:ILE:O	1:A:879:ILE:HG13	2.00	0.61
1:B:377:ASN:HB3	1:B:425:GLN:HE22	1.65	0.61
1:B:815:LEU:HD22	1:B:815:LEU:N	2.16	0.61
1:A:424:GLU:HB3	1:A:426:TYR:CE1	2.35	0.61
1:B:436:ILE:HB	1:B:471:TYR:CE2	2.35	0.61
1:A:377:ASN:HB3	1:A:425:GLN:HE22	1.65	0.61
1:A:436:ILE:HB	1:A:471:TYR:CE2	2.35	0.61
1:A:500:ILE:O	1:A:504:GLN:HB2	2.01	0.61
1:B:424:GLU:HB3	1:B:426:TYR:CE1	2.35	0.61
1:B:498:PRO:HG2	1:B:501:VAL:CG2	2.30	0.61

Continued on next page...

Continued from previous page...

Atom-1	Atom-2	Interatomic distance (Å)	Clash overlap (Å)
1:B:500:ILE:O	1:B:504:GLN:HB2	2.01	0.61
1:B:555:ARG:HG3	1:B:556:LYS:H	1.66	0.61
1:B:875:ILE:O	1:B:879:ILE:HG13	2.00	0.61
1:B:377:ASN:O	1:B:462:ILE:HA	2.00	0.61
1:A:1056:LEU:O	1:A:1060:ILE:HG13	2.01	0.60
1:B:762:HIS:CE1	1:B:1066:ILE:C	2.74	0.60
1:B:798:THR:HA	1:B:801:ARG:HH12	1.65	0.60
1:A:544:THR:HG22	1:A:546:GLU:H	1.67	0.60
1:A:970:LYS:CD	1:A:970:LYS:H	2.04	0.60
1:A:815:LEU:N	1:A:815:LEU:HD22	2.16	0.60
1:B:1056:LEU:O	1:B:1060:ILE:HG13	2.01	0.60
1:B:616:VAL:HG12	1:B:617:ILE:H	1.67	0.60
1:B:839:HIS:CD2	1:B:842:ASN:H	2.20	0.60
1:B:913:HIS:CD2	1:B:913:HIS:H	2.19	0.60
1:A:555:ARG:HG3	1:A:556:LYS:H	1.66	0.60
1:A:839:HIS:CD2	1:A:842:ASN:H	2.20	0.60
1:B:706:LEU:HD12	1:B:708:HIS:CE1	2.37	0.60
1:A:788:PRO:O	1:A:1062:ASN:HB3	2.01	0.60
1:B:798:THR:HA	1:B:801:ARG:NH1	2.17	0.60
1:B:788:PRO:O	1:B:1062:ASN:HB3	2.01	0.60
1:B:666:LYS:N	1:B:666:LYS:HD3	2.14	0.59
1:A:762:HIS:CE1	1:A:1066:ILE:C	2.74	0.59
1:B:480:ILE:N	1:B:480:ILE:HD12	2.16	0.59
1:A:613:ALA:C	1:A:615:PRO:HD3	2.23	0.59
1:A:798:THR:HA	1:A:801:ARG:NH1	2.17	0.59
1:B:381:GLU:HB2	1:B:423:LYS:HG3	1.84	0.59
1:A:531:ALA:HA	1:A:532:LYS:HE3	1.83	0.59
1:B:390:THR:CG2	1:B:455:TRP:HB2	2.32	0.59
1:B:544:THR:HG22	1:B:546:GLU:H	1.67	0.59
1:B:613:ALA:C	1:B:615:PRO:HD3	2.23	0.59
1:B:381:GLU:HA	1:B:423:LYS:HA	1.84	0.59
1:B:393:THR:N	1:B:444:ASP:OD1	2.35	0.59
1:B:663:VAL:HG12	1:B:663:VAL:O	2.02	0.59
1:B:831:LYS:HG2	1:B:913:HIS:CD2	2.37	0.59
1:A:831:LYS:HG2	1:A:913:HIS:CD2	2.37	0.59
1:A:666:LYS:HA	1:A:816:SER:O	2.02	0.59
1:A:913:HIS:H	1:A:913:HIS:CD2	2.19	0.59
1:B:531:ALA:HA	1:B:532:LYS:HE3	1.84	0.59
1:A:470:VAL:O	1:A:470:VAL:HG22	2.03	0.59
1:A:706:LEU:HD12	1:A:708:HIS:CE1	2.37	0.59
1:B:644:ASN:ND2	1:B:647:GLU:N	2.50	0.59

Continued on next page...

Continued from previous page...

Atom-1	Atom-2	Interatomic distance (Å)	Clash overlap (Å)
1:B:666:LYS:HA	1:B:816:SER:O	2.02	0.59
1:A:616:VAL:HG12	1:A:617:ILE:H	1.67	0.59
1:B:470:VAL:O	1:B:470:VAL:HG22	2.03	0.59
1:B:556:LYS:O	1:B:559:LEU:HD23	2.03	0.59
1:B:616:VAL:HG12	1:B:617:ILE:N	2.18	0.59
1:B:994:ILE:HD12	1:B:994:ILE:H	1.68	0.59
1:A:390:THR:CG2	1:A:455:TRP:HB2	2.32	0.58
1:A:556:LYS:O	1:A:559:LEU:HD23	2.03	0.58
1:B:395:THR:HG22	1:B:409:LYS:HA	1.85	0.58
1:A:395:THR:HG22	1:A:409:LYS:HA	1.85	0.58
1:A:381:GLU:HA	1:A:423:LYS:HA	1.84	0.58
1:B:595:MET:HE2	1:B:595:MET:H	1.69	0.58
1:A:480:ILE:N	1:A:480:ILE:HD12	2.16	0.58
1:A:582:ILE:O	1:A:584:TYR:N	2.37	0.58
1:A:663:VAL:HG12	1:A:663:VAL:O	2.02	0.58
1:B:1045:ASN:C	1:B:1047:ASN:N	2.57	0.58
1:B:502:SER:O	1:B:504:GLN:N	2.37	0.58
1:A:823:VAL:CG2	1:A:824:THR:N	2.66	0.58
1:A:849:VAL:CG1	1:A:858:PHE:CE2	2.87	0.58
1:B:823:VAL:HG23	1:B:824:THR:N	2.18	0.58
1:A:616:VAL:HG12	1:A:617:ILE:N	2.18	0.58
1:B:582:ILE:O	1:B:584:TYR:N	2.37	0.58
1:B:823:VAL:CG2	1:B:824:THR:N	2.66	0.58
1:A:994:ILE:HD12	1:A:994:ILE:H	1.68	0.57
1:A:393:THR:N	1:A:444:ASP:OD1	2.35	0.57
1:A:910:ASN:HB3	1:A:911:PRO:CD	2.34	0.57
1:A:381:GLU:HB2	1:A:423:LYS:HG3	1.84	0.57
1:B:530:LYS:O	1:B:531:ALA:HB2	2.05	0.57
1:A:879:ILE:O	1:A:883:TYR:HB2	2.05	0.57
1:B:1045:ASN:O	1:B:1047:ASN:N	2.37	0.57
1:B:398:ILE:HG21	1:B:436:ILE:HD13	1.87	0.57
1:B:849:VAL:CG1	1:B:858:PHE:CE2	2.87	0.57
1:B:879:ILE:O	1:B:883:TYR:HB2	2.05	0.57
1:A:400:GLY:CA	1:A:433:VAL:HG13	2.34	0.57
1:A:1045:ASN:C	1:A:1047:ASN:N	2.57	0.57
1:A:950:GLN:HB3	1:A:997:VAL:HG13	1.87	0.57
1:B:780:HIS:HD2	1:B:781:PRO:HD2	1.65	0.57
1:A:1045:ASN:O	1:A:1047:ASN:N	2.37	0.57
1:A:390:THR:HG22	1:A:453:PRO:C	2.25	0.57
1:A:750:ASN:ND2	1:A:815:LEU:HB3	2.19	0.57
1:A:405:THR:HG23	1:A:433:VAL:HG23	1.87	0.57

Continued on next page...

Continued from previous page...

Atom-1	Atom-2	Interatomic distance (Å)	Clash overlap (Å)
1:B:400:GLY:CA	1:B:433:VAL:HG13	2.34	0.57
1:A:396:ILE:O	1:A:407:TYR:HA	2.05	0.56
1:A:398:ILE:HG21	1:A:436:ILE:HD13	1.87	0.56
1:B:452:ASP:O	1:B:454:ASP:N	2.38	0.56
1:B:950:GLN:HB3	1:B:997:VAL:HG13	1.87	0.56
1:A:823:VAL:HG23	1:A:824:THR:N	2.18	0.56
1:B:811:VAL:HG13	1:B:815:LEU:CD2	2.36	0.56
1:B:390:THR:HG22	1:B:453:PRO:C	2.25	0.56
1:B:750:ASN:ND2	1:B:815:LEU:HB3	2.19	0.56
1:A:811:VAL:HG13	1:A:815:LEU:CD2	2.36	0.56
1:A:875:ILE:CD1	1:A:933:THR:HA	2.35	0.56
1:B:479:VAL:HG13	1:B:483:MET:HB2	1.86	0.56
1:A:479:VAL:HG13	1:A:483:MET:HB2	1.86	0.56
1:A:595:MET:HE2	1:A:595:MET:H	1.70	0.56
1:B:944:ALA:HA	1:B:948:PHE:HD1	1.69	0.56
1:A:616:VAL:C	1:A:847:ARG:NH1	2.54	0.56
1:B:396:ILE:O	1:B:407:TYR:HA	2.05	0.56
1:B:405:THR:HG23	1:B:433:VAL:HG23	1.87	0.56
1:A:598:ARG:HH12	1:A:1049:GLU:CG	2.19	0.56
1:A:530:LYS:O	1:A:531:ALA:HB2	2.05	0.56
1:A:944:ALA:HA	1:A:948:PHE:HD1	1.69	0.56
1:B:910:ASN:HB3	1:B:911:PRO:CD	2.34	0.56
1:B:598:ARG:HH12	1:B:1049:GLU:CG	2.19	0.56
1:A:697:PRO:HB3	1:A:716:ILE:O	2.06	0.56
1:A:727:TRP:HA	1:A:731:GLU:OE2	2.06	0.56
1:B:537:LEU:HD13	1:B:541:VAL:CG2	2.36	0.56
1:A:452:ASP:O	1:A:454:ASP:N	2.38	0.55
1:B:571:PHE:N	1:B:571:PHE:CD1	2.74	0.55
1:A:502:SER:O	1:A:504:GLN:N	2.37	0.55
1:A:571:PHE:N	1:A:571:PHE:CD1	2.74	0.55
1:B:594:ASN:ND2	1:B:952:ASP:HB3	2.21	0.55
1:B:875:ILE:CD1	1:B:933:THR:HA	2.35	0.55
1:B:949:SER:HA	1:B:1054:TYR:CE2	2.42	0.55
1:A:621:CYS:HB3	1:A:654:ILE:HG22	1.88	0.55
1:B:727:TRP:HA	1:B:731:GLU:OE2	2.06	0.55
1:A:949:SER:HA	1:A:1054:TYR:CE2	2.42	0.55
1:A:594:ASN:ND2	1:A:952:ASP:HB3	2.22	0.55
1:B:424:GLU:HB3	1:B:426:TYR:HE1	1.71	0.55
1:B:697:PRO:HB3	1:B:716:ILE:O	2.06	0.55
1:B:621:CYS:HB3	1:B:654:ILE:HG22	1.88	0.54
1:A:624:LEU:HD23	1:A:625:PRO:HD2	1.90	0.54

Continued on next page...

Continued from previous page...

Atom-1	Atom-2	Interatomic distance (Å)	Clash overlap (Å)
1:A:892:ASP:HB3	1:A:895:ILE:HG22	1.90	0.54
1:B:448:TYR:C	1:B:448:TYR:HD1	2.11	0.54
1:B:464:SER:HB3	1:B:467:GLN:HG2	1.89	0.54
1:B:537:LEU:HD12	1:B:542:GLN:HG3	1.89	0.54
1:A:448:TYR:HD1	1:A:448:TYR:C	2.11	0.54
1:B:1027:ILE:O	1:B:1030:PHE:HB3	2.08	0.54
1:A:644:ASN:ND2	1:A:647:GLU:N	2.50	0.54
1:B:390:THR:HG23	1:B:455:TRP:HB2	1.90	0.54
1:B:892:ASP:HB3	1:B:895:ILE:HG22	1.90	0.54
1:B:1029:ARG:HG3	1:B:1029:ARG:HH11	1.72	0.54
1:B:627:ASN:C	1:B:629:PRO:HD3	2.28	0.54
1:B:810:ILE:HD12	1:B:811:VAL:H	1.72	0.54
1:A:502:SER:O	1:A:503:GLU:HB3	2.08	0.54
1:B:392:ALA:HB2	1:B:446:GLY:HA2	1.90	0.54
1:A:555:ARG:C	1:A:557:ALA:N	2.61	0.54
1:A:625:PRO:HG2	1:A:628:PHE:HB3	1.89	0.54
1:A:790:ILE:HG22	1:A:939:PHE:CE1	2.43	0.54
1:B:411:ASP:HA	1:B:426:TYR:HE2	1.73	0.54
1:A:537:LEU:HD13	1:A:541:VAL:CG2	2.36	0.54
1:B:790:ILE:HG22	1:B:939:PHE:CE1	2.43	0.54
1:A:390:THR:HG23	1:A:455:TRP:HB2	1.89	0.53
1:A:594:ASN:HB2	1:A:595:MET:HE2	1.89	0.53
1:A:810:ILE:HD12	1:A:811:VAL:H	1.72	0.53
1:A:537:LEU:HD12	1:A:542:GLN:HG3	1.89	0.53
1:B:398:ILE:CG2	1:B:436:ILE:HD13	2.39	0.53
1:B:995:ALA:O	1:B:999:ILE:HG13	2.08	0.53
1:A:398:ILE:CG2	1:A:436:ILE:HD13	2.39	0.53
1:A:411:ASP:HA	1:A:426:TYR:HE2	1.73	0.53
1:A:627:ASN:C	1:A:629:PRO:HD3	2.28	0.53
1:A:656:ILE:HG12	1:A:657:VAL:N	2.23	0.53
1:A:464:SER:HB3	1:A:467:GLN:HG2	1.89	0.53
1:A:478:TRP:CD1	1:A:539:ARG:HG2	2.43	0.53
1:A:780:HIS:HD2	1:A:781:PRO:HD2	1.65	0.53
1:B:502:SER:O	1:B:503:GLU:HB3	2.08	0.53
1:B:616:VAL:C	1:B:847:ARG:NH1	2.54	0.53
1:A:532:LYS:CE	1:A:532:LYS:H	2.20	0.53
1:B:555:ARG:C	1:B:557:ALA:N	2.61	0.53
1:B:656:ILE:HG12	1:B:657:VAL:N	2.23	0.53
1:A:1027:ILE:O	1:A:1030:PHE:HB3	2.08	0.53
1:A:1052:TYR:CE1	1:A:1054:TYR:HD1	2.27	0.53
1:A:662:LEU:O	1:A:663:VAL:CG2	2.44	0.53

Continued on next page...

Continued from previous page...

Atom-1	Atom-2	Interatomic distance (Å)	Clash overlap (Å)
1:B:654:ILE:HG23	1:B:700:LEU:HD11	1.90	0.53
1:B:616:VAL:HA	1:B:847:ARG:HH12	1.74	0.53
1:B:662:LEU:O	1:B:663:VAL:CG2	2.44	0.53
1:A:1029:ARG:HG3	1:A:1029:ARG:HH11	1.72	0.53
1:A:424:GLU:HB3	1:A:426:TYR:HE1	1.71	0.53
1:A:392:ALA:HB2	1:A:446:GLY:HA2	1.90	0.53
1:A:386:GLU:O	1:A:387:HIS:HB2	2.09	0.53
1:A:995:ALA:O	1:A:999:ILE:HG13	2.08	0.53
1:B:386:GLU:O	1:B:387:HIS:HB2	2.10	0.53
1:B:480:ILE:H	1:B:480:ILE:CD1	1.99	0.53
1:B:583:LEU:HD22	1:B:991:ALA:HA	1.90	0.53
1:B:625:PRO:HG2	1:B:628:PHE:HB3	1.89	0.53
1:A:448:TYR:CD1	1:A:448:TYR:C	2.81	0.52
1:A:583:LEU:HD22	1:A:991:ALA:HA	1.90	0.52
1:B:1052:TYR:CE1	1:B:1054:TYR:HD1	2.27	0.52
1:B:478:TRP:CD1	1:B:539:ARG:HG2	2.43	0.52
1:B:624:LEU:HD23	1:B:625:PRO:HD2	1.90	0.52
1:A:644:ASN:HD22	1:A:647:GLU:HG3	1.73	0.52
1:B:583:LEU:HB3	1:B:994:ILE:HG12	1.90	0.52
1:B:400:GLY:HA3	1:B:433:VAL:HG13	1.91	0.52
1:B:701:PHE:HA	1:B:710:MET:O	2.09	0.52
1:A:583:LEU:HB3	1:A:994:ILE:HG12	1.90	0.52
1:B:1044:ARG:HH11	1:B:1044:ARG:HG3	1.74	0.52
1:B:448:TYR:C	1:B:448:TYR:CD1	2.81	0.52
1:A:1059:ARG:NH1	1:A:1059:ARG:HB3	2.25	0.52
1:A:627:ASN:HB2	1:A:720:PRO:HD3	1.91	0.52
1:A:400:GLY:HA3	1:A:433:VAL:HG13	1.91	0.52
1:A:768:PHE:CE1	1:A:902:VAL:HG11	2.44	0.52
1:A:579:ASP:O	1:A:582:ILE:HG13	2.10	0.52
1:A:616:VAL:HA	1:A:847:ARG:HH12	1.74	0.52
1:B:579:ASP:O	1:B:582:ILE:HG13	2.10	0.52
1:A:874:PHE:CE1	1:A:1027:ILE:HA	2.45	0.52
1:A:770:LEU:HG	1:A:774:ARG:HD2	1.92	0.52
1:A:524:ASP:HB2	1:A:827:GLU:HB3	1.92	0.52
1:B:627:ASN:HB2	1:B:720:PRO:HD3	1.91	0.52
1:B:768:PHE:CE1	1:B:902:VAL:HG11	2.44	0.52
1:A:878:ILE:N	1:A:878:ILE:HD12	2.25	0.51
1:B:1059:ARG:NH1	1:B:1059:ARG:HB3	2.25	0.51
1:B:524:ASP:HB2	1:B:827:GLU:HB3	1.92	0.51
1:B:874:PHE:CE1	1:B:1027:ILE:HA	2.45	0.51
1:A:374:ALA:O	1:A:465:SER:OG	2.29	0.51

Continued on next page...

Continued from previous page...

Atom-1	Atom-2	Interatomic distance (Å)	Clash overlap (Å)
1:A:963:VAL:O	1:A:964:LEU:HD23	2.10	0.51
1:B:436:ILE:CD1	1:B:462:ILE:HD11	2.26	0.51
1:A:464:SER:C	1:A:466:THR:H	2.14	0.51
1:A:697:PRO:HB3	1:A:716:ILE:HA	1.93	0.51
1:A:654:ILE:HG23	1:A:700:LEU:HD11	1.90	0.51
1:A:701:PHE:HA	1:A:710:MET:O	2.09	0.51
1:B:374:ALA:O	1:B:465:SER:OG	2.29	0.51
1:B:538:PRO:O	1:B:541:VAL:HG22	2.11	0.51
1:B:839:HIS:HD2	1:B:841:PRO:HD2	1.73	0.51
1:B:569:THR:HG22	1:B:569:THR:O	2.10	0.51
1:B:878:ILE:HD12	1:B:878:ILE:N	2.25	0.51
1:A:1044:ARG:HH11	1:A:1044:ARG:HG3	1.75	0.51
1:A:435:ASP:O	1:A:471:TYR:CE2	2.64	0.51
1:A:525:MET:CE	1:A:827:GLU:HA	2.41	0.51
1:A:538:PRO:O	1:A:541:VAL:HG22	2.11	0.51
1:B:525:MET:CE	1:B:827:GLU:HA	2.41	0.51
1:A:784:LYS:HD3	1:A:1017:ALA:HB3	1.93	0.51
1:B:729:PRO:HA	1:B:737:TRP:CD2	2.46	0.51
1:A:569:THR:HG22	1:A:569:THR:O	2.10	0.51
1:B:412:LYS:HB2	1:B:415:HIS:HD2	1.75	0.51
1:B:697:PRO:HB3	1:B:716:ILE:HA	1.93	0.51
1:A:1041:ILE:O	1:A:1045:ASN:ND2	2.45	0.50
1:A:877:GLU:O	1:A:881:ILE:HG13	2.11	0.50
1:B:435:ASP:O	1:B:471:TYR:CE2	2.64	0.50
1:B:879:ILE:HD12	1:B:929:LYS:HB2	1.93	0.50
1:B:432:ASP:OD2	1:B:466:THR:HG21	2.11	0.50
1:B:770:LEU:HG	1:B:774:ARG:HD2	1.92	0.50
1:B:784:LYS:HD3	1:B:1017:ALA:HB3	1.93	0.50
1:A:632:ASN:ND2	1:A:645:LEU:HB3	2.27	0.50
1:B:574:TRP:HE3	1:B:579:ASP:HB3	1.77	0.50
1:B:512:ARG:NH1	1:B:773:TRP:O	2.44	0.50
1:B:963:VAL:O	1:B:964:LEU:HD23	2.10	0.50
1:A:663:VAL:CG1	1:A:663:VAL:O	2.59	0.50
1:B:814:SER:O	1:B:963:VAL:HG23	2.11	0.50
1:B:877:GLU:O	1:B:881:ILE:HG13	2.11	0.50
1:B:774:ARG:HH11	1:B:774:ARG:HB3	1.77	0.50
1:A:529:ILE:HB	1:A:770:LEU:HD13	1.94	0.50
1:B:1053:ILE:HB	1:B:1056:LEU:HD12	1.92	0.50
1:B:464:SER:C	1:B:466:THR:H	2.14	0.50
1:B:663:VAL:O	1:B:663:VAL:CG1	2.59	0.50
1:B:529:ILE:HB	1:B:770:LEU:HD13	1.94	0.50

Continued on next page...

Continued from previous page...

Atom-1	Atom-2	Interatomic distance (Å)	Clash overlap (Å)
1:A:1053:ILE:HB	1:A:1056:LEU:HD12	1.92	0.50
1:A:559:LEU:HG	1:A:560:VAL:N	2.27	0.50
1:A:729:PRO:HA	1:A:737:TRP:CD2	2.46	0.50
1:B:554:SER:O	1:B:555:ARG:O	2.30	0.50
1:B:751:PHE:O	1:B:755:ASN:HB3	2.12	0.50
1:B:922:PHE:HE2	1:B:931:VAL:HG21	1.77	0.50
1:A:432:ASP:OD2	1:A:466:THR:HG21	2.11	0.50
1:B:559:LEU:HG	1:B:560:VAL:N	2.27	0.50
1:B:815:LEU:H	1:B:815:LEU:HD22	1.76	0.50
1:A:554:SER:O	1:A:555:ARG:O	2.30	0.49
1:A:871:ILE:O	1:A:875:ILE:HG13	2.11	0.49
1:A:879:ILE:HD12	1:A:929:LYS:HB2	1.93	0.49
1:A:398:ILE:HD13	1:A:462:ILE:HD12	1.94	0.49
1:A:567:LEU:O	1:A:988:SER:HB3	2.12	0.49
1:A:814:SER:O	1:A:963:VAL:HG23	2.11	0.49
1:A:815:LEU:H	1:A:815:LEU:HD22	1.77	0.49
1:B:1041:ILE:O	1:B:1044:ARG:HB3	2.12	0.49
1:B:1041:ILE:O	1:B:1045:ASN:ND2	2.44	0.49
1:B:849:VAL:HG11	1:B:858:PHE:CE2	2.47	0.49
1:A:526:PRO:HG3	1:A:764:THR:HA	1.94	0.49
1:A:667:SER:H	1:A:692:ARG:HB2	1.77	0.49
1:A:751:PHE:O	1:A:755:ASN:HB3	2.12	0.49
1:B:723:GLU:O	1:B:725:PRO:HD3	2.12	0.49
1:B:567:LEU:O	1:B:988:SER:HB3	2.12	0.49
1:A:599:TRP:HB2	1:A:959:ASN:HD22	1.77	0.49
1:B:632:ASN:ND2	1:B:645:LEU:HB3	2.27	0.49
1:B:704:ASN:HB3	1:B:706:LEU:H	1.76	0.49
1:B:871:ILE:O	1:B:875:ILE:HG13	2.12	0.49
1:A:1041:ILE:O	1:A:1044:ARG:HB3	2.12	0.49
1:A:520:TYR:CE2	1:A:908:ARG:HD3	2.48	0.49
1:A:723:GLU:O	1:A:725:PRO:HD3	2.12	0.49
1:A:774:ARG:HH11	1:A:774:ARG:HB3	1.76	0.49
1:A:793:VAL:HG21	1:A:939:PHE:CE2	2.47	0.49
1:B:398:ILE:HD13	1:B:462:ILE:HD12	1.93	0.49
1:B:625:PRO:HG2	1:B:628:PHE:CB	2.42	0.49
1:A:559:LEU:HD13	1:A:568:PHE:CE1	2.48	0.49
1:A:879:ILE:HG23	1:A:928:LEU:HD23	1.94	0.49
1:B:649:ILE:O	1:B:650:LYS:CB	2.59	0.49
1:B:879:ILE:HG23	1:B:928:LEU:HD23	1.94	0.49
1:A:625:PRO:HG2	1:A:628:PHE:CB	2.43	0.49
1:B:661:VAL:HG22	1:B:825:PHE:HE1	1.78	0.49

Continued on next page...

Continued from previous page...

Atom-1	Atom-2	Interatomic distance (Å)	Clash overlap (Å)
1:B:667:SER:H	1:B:692:ARG:HB2	1.77	0.49
1:A:599:TRP:CG	1:A:600:HIS:N	2.80	0.49
1:B:731:GLU:OE1	1:B:731:GLU:HA	2.13	0.49
1:B:526:PRO:HG3	1:B:764:THR:HA	1.94	0.49
1:B:574:TRP:HE1	1:B:987:LYS:HA	1.78	0.49
1:A:1044:ARG:NH2	1:A:1052:TYR:HB3	2.28	0.49
1:A:574:TRP:HE3	1:A:579:ASP:HB3	1.77	0.49
1:A:595:MET:HG2	1:A:608:GLN:CD	2.34	0.49
1:A:849:VAL:HG11	1:A:858:PHE:CE2	2.47	0.49
1:A:449:TRP:HA	1:A:449:TRP:CE3	2.47	0.49
1:A:667:SER:HA	1:A:692:ARG:H	1.78	0.49
1:B:874:PHE:CD1	1:B:1030:PHE:HB2	2.48	0.49
1:B:532:LYS:CE	1:B:532:LYS:H	2.20	0.49
1:B:793:VAL:HG21	1:B:939:PHE:CE2	2.47	0.49
1:A:555:ARG:CG	1:A:556:LYS:N	2.76	0.48
1:A:649:ILE:O	1:A:650:LYS:CB	2.59	0.48
1:B:599:TRP:CG	1:B:600:HIS:N	2.80	0.48
1:B:599:TRP:HB2	1:B:959:ASN:HD22	1.77	0.48
1:B:619:THR:HG22	1:B:847:ARG:HB3	1.95	0.48
1:B:520:TYR:CE2	1:B:908:ARG:HD3	2.48	0.48
1:A:464:SER:CB	1:A:467:GLN:HG2	2.44	0.48
1:A:574:TRP:HE1	1:A:987:LYS:HA	1.78	0.48
1:A:922:PHE:HE2	1:A:931:VAL:HG21	1.77	0.48
1:B:595:MET:HG2	1:B:608:GLN:CD	2.34	0.48
1:A:731:GLU:OE1	1:A:731:GLU:HA	2.13	0.48
1:A:661:VAL:HG22	1:A:825:PHE:HE1	1.78	0.48
1:A:839:HIS:HD2	1:A:841:PRO:HD2	1.73	0.48
1:B:1044:ARG:NH2	1:B:1052:TYR:HB3	2.28	0.48
1:B:505:ARG:C	1:B:507:LYS:N	2.65	0.48
1:A:390:THR:HG22	1:A:453:PRO:HA	1.95	0.48
1:A:654:ILE:HG23	1:A:700:LEU:CD1	2.43	0.48
1:A:859:TYR:CZ	1:A:1048:LEU:HD12	2.49	0.48
1:A:704:ASN:HB3	1:A:706:LEU:H	1.76	0.48
1:A:693:TYR:CE2	1:A:967:PRO:HG3	2.49	0.48
1:B:375:ILE:HA	1:B:428:VAL:O	2.14	0.48
1:B:589:LEU:C	1:B:591:GLY:H	2.17	0.48
1:B:617:ILE:HB	1:B:657:VAL:HG13	1.96	0.48
1:B:464:SER:CB	1:B:467:GLN:HG2	2.43	0.48
1:B:693:TYR:CE2	1:B:967:PRO:HG3	2.49	0.48
1:A:386:GLU:O	1:A:387:HIS:CB	2.61	0.48
1:A:406:ASP:O	1:A:408:LEU:CD2	2.62	0.48

Continued on next page...

Continued from previous page...

Atom-1	Atom-2	Interatomic distance (Å)	Clash overlap (Å)
1:A:554:SER:OG	1:A:1002:LYS:HG2	2.14	0.48
1:A:619:THR:HG22	1:A:847:ARG:HB3	1.95	0.48
1:B:554:SER:OG	1:B:1002:LYS:HG2	2.14	0.48
1:B:874:PHE:HE1	1:B:1027:ILE:HA	1.78	0.48
1:B:604:TRP:O	1:B:608:GLN:HG3	2.14	0.48
1:A:1050:VAL:HA	1:A:1051:PRO:HD2	1.65	0.48
1:A:436:ILE:CD1	1:A:462:ILE:HD11	2.26	0.48
1:A:498:PRO:HG2	1:A:501:VAL:HG23	1.95	0.48
1:A:604:TRP:O	1:A:608:GLN:HG3	2.14	0.48
1:A:616:VAL:O	1:A:618:LEU:N	2.47	0.48
1:A:780:HIS:CD2	1:A:781:PRO:CD	2.95	0.48
1:B:616:VAL:O	1:B:618:LEU:N	2.47	0.48
1:B:654:ILE:HG23	1:B:700:LEU:CD1	2.43	0.48
1:B:667:SER:HA	1:B:692:ARG:H	1.78	0.48
1:A:874:PHE:HE1	1:A:1027:ILE:HA	1.78	0.48
1:B:555:ARG:CG	1:B:556:LYS:H	2.27	0.48
1:A:874:PHE:CD1	1:A:1030:PHE:HB2	2.48	0.48
1:B:390:THR:HG22	1:B:453:PRO:HA	1.95	0.48
1:B:559:LEU:HD13	1:B:568:PHE:CE1	2.48	0.48
1:A:488:GLY:CA	1:A:1019:GLU:HG3	2.40	0.47
1:B:780:HIS:CD2	1:B:781:PRO:CD	2.95	0.47
1:A:727:TRP:CH2	1:A:972:LYS:HG2	2.49	0.47
1:B:620:ARG:HB2	1:B:848:GLY:O	2.14	0.47
1:B:727:TRP:CH2	1:B:972:LYS:HG2	2.49	0.47
1:A:419:GLU:O	1:A:420:ALA:C	2.53	0.47
1:B:964:LEU:HD22	1:B:983:THR:HG22	1.97	0.47
1:A:375:ILE:HA	1:A:428:VAL:O	2.14	0.47
1:A:589:LEU:C	1:A:591:GLY:H	2.16	0.47
1:A:964:LEU:HD22	1:A:983:THR:HG22	1.96	0.47
1:B:386:GLU:O	1:B:387:HIS:CB	2.61	0.47
1:B:449:TRP:CE3	1:B:449:TRP:HA	2.48	0.47
1:B:498:PRO:HG2	1:B:501:VAL:HG23	1.95	0.47
1:B:879:ILE:HD11	1:B:929:LYS:HA	1.96	0.47
1:B:406:ASP:O	1:B:408:LEU:CD2	2.62	0.47
1:B:512:ARG:C	1:B:514:LEU:H	2.18	0.47
1:A:667:SER:OG	1:A:668:TYR:N	2.48	0.47
1:B:859:TYR:CZ	1:B:1048:LEU:HD12	2.49	0.47
1:B:413:TRP:O	1:B:414:PHE:C	2.53	0.47
1:B:555:ARG:CG	1:B:556:LYS:N	2.76	0.47
1:B:902:VAL:HA	1:B:906:GLY:HA3	1.96	0.47
1:B:954:TYR:HD2	1:B:960:ALA:HB3	1.80	0.47

Continued on next page...

Continued from previous page...

Atom-1	Atom-2	Interatomic distance (Å)	Clash overlap (Å)
1:A:617:ILE:HB	1:A:657:VAL:HG13	1.96	0.47
1:A:648:GLU:HG3	1:A:653:HIS:HB2	1.97	0.47
1:A:750:ASN:HD21	1:A:816:SER:H	1.63	0.47
1:A:512:ARG:NH1	1:A:773:TRP:O	2.44	0.47
1:B:667:SER:OG	1:B:668:TYR:N	2.48	0.47
1:A:413:TRP:O	1:A:414:PHE:C	2.53	0.47
1:A:555:ARG:CG	1:A:556:LYS:H	2.27	0.47
1:A:443:SER:OG	1:A:444:ASP:N	2.48	0.47
1:A:506:GLN:HG3	1:A:507:LYS:N	2.29	0.47
1:A:760:ARG:O	1:A:838:TYR:HE2	1.98	0.47
1:B:758:LEU:O	1:B:762:HIS:HB2	2.15	0.47
1:A:505:ARG:C	1:A:507:LYS:N	2.65	0.47
1:A:512:ARG:C	1:A:514:LEU:H	2.18	0.47
1:A:520:TYR:CD2	1:A:908:ARG:CZ	2.98	0.47
1:A:879:ILE:HD11	1:A:929:LYS:HA	1.96	0.47
1:B:443:SER:OG	1:B:444:ASP:N	2.48	0.46
1:A:810:ILE:HD12	1:A:811:VAL:N	2.31	0.46
1:A:620:ARG:HB2	1:A:848:GLY:O	2.14	0.46
1:A:913:HIS:N	1:A:913:HIS:CD2	2.83	0.46
1:A:886:ASP:OD2	1:A:924:SER:HB2	2.16	0.46
1:B:452:ASP:C	1:B:454:ASP:N	2.68	0.46
1:B:644:ASN:HD22	1:B:647:GLU:HG3	1.73	0.46
1:B:516:TYR:O	1:B:774:ARG:NE	2.49	0.46
1:A:954:TYR:HD2	1:A:960:ALA:HB3	1.80	0.46
1:B:532:LYS:CD	1:B:532:LYS:N	2.79	0.46
1:A:902:VAL:HA	1:A:906:GLY:HA3	1.96	0.46
1:B:786:LEU:C	1:B:788:PRO:HD2	2.36	0.46
1:B:520:TYR:CD2	1:B:908:ARG:CZ	2.98	0.46
1:A:516:TYR:O	1:A:774:ARG:NE	2.49	0.46
1:B:648:GLU:HG3	1:B:653:HIS:HB2	1.96	0.46
1:A:385:ARG:HB2	1:A:388:ALA:HB2	1.97	0.46
1:A:532:LYS:N	1:A:532:LYS:CD	2.79	0.46
1:B:419:GLU:O	1:B:420:ALA:C	2.53	0.46
1:B:986:SER:OG	1:B:989:GLN:HG3	2.16	0.46
1:A:728:THR:C	1:A:730:HIS:H	2.18	0.46
1:A:799:ILE:HG22	1:A:803:GLU:HG3	1.97	0.46
1:A:758:LEU:O	1:A:762:HIS:HB2	2.15	0.46
1:A:775:ASN:O	1:A:894:GLU:HG2	2.16	0.46
1:B:400:GLY:N	1:B:433:VAL:HG13	2.30	0.46
1:B:525:MET:HE3	1:B:826:MET:C	2.36	0.46
1:B:810:ILE:HD12	1:B:811:VAL:N	2.31	0.46

Continued on next page...

Continued from previous page...

Atom-1	Atom-2	Interatomic distance (Å)	Clash overlap (Å)
1:A:559:LEU:C	1:A:559:LEU:HD12	2.36	0.46
1:B:1044:ARG:HD2	1:B:1048:LEU:HD13	1.97	0.46
1:B:760:ARG:O	1:B:838:TYR:HE2	1.98	0.46
1:B:851:ASP:HA	1:B:852:PRO:HD3	1.68	0.46
1:A:411:ASP:CA	1:A:426:TYR:HE2	2.29	0.46
1:A:631:THR:N	1:A:634:HIS:CD2	2.64	0.46
1:B:1045:ASN:HB3	1:B:1051:PRO:HB3	1.98	0.46
1:B:886:ASP:OD2	1:B:924:SER:HB2	2.16	0.46
1:B:872:GLU:HG3	1:B:929:LYS:HE2	1.98	0.46
1:A:400:GLY:N	1:A:433:VAL:HG13	2.30	0.45
1:A:412:LYS:HB2	1:A:415:HIS:HD2	1.75	0.45
1:B:1018:TRP:CE3	1:B:1018:TRP:HA	2.51	0.45
1:B:922:PHE:CE2	1:B:931:VAL:HG21	2.51	0.45
1:A:1013:TYR:O	1:A:1016:THR:OG1	2.22	0.45
1:A:552:GLN:HE21	1:A:552:GLN:HB2	1.54	0.45
1:A:654:ILE:CG2	1:A:700:LEU:HD11	2.46	0.45
1:A:872:GLU:HG3	1:A:929:LYS:HE2	1.98	0.45
1:B:559:LEU:HD12	1:B:559:LEU:C	2.36	0.45
1:B:574:TRP:CE2	1:B:987:LYS:HA	2.51	0.45
1:B:728:THR:C	1:B:730:HIS:H	2.18	0.45
1:A:1020:ASP:OD1	1:A:1022:ASP:HB2	2.17	0.45
1:A:1044:ARG:HD2	1:A:1048:LEU:HD13	1.97	0.45
1:A:834:ASN:HD21	1:A:836:GLN:HG3	1.80	0.45
1:A:922:PHE:CE2	1:A:931:VAL:HG21	2.51	0.45
1:B:631:THR:N	1:B:634:HIS:CD2	2.64	0.45
1:B:799:ILE:HG22	1:B:803:GLU:HG3	1.97	0.45
1:B:994:ILE:HD12	1:B:994:ILE:N	2.30	0.45
1:A:743:TRP:O	1:A:746:VAL:HG12	2.17	0.45
1:B:1020:ASP:OD1	1:B:1022:ASP:HB2	2.17	0.45
1:A:1018:TRP:HA	1:A:1018:TRP:CE3	2.51	0.45
1:A:397:ARG:HD3	1:A:407:TYR:CE1	2.51	0.45
1:B:411:ASP:CA	1:B:426:TYR:HE2	2.29	0.45
1:B:750:ASN:HD21	1:B:816:SER:H	1.63	0.45
1:A:986:SER:OG	1:A:989:GLN:HG3	2.16	0.45
1:A:1045:ASN:HB3	1:A:1051:PRO:HB3	1.98	0.45
1:B:390:THR:HB	1:B:392:ALA:H	1.82	0.45
1:B:610:LEU:HB3	1:B:858:PHE:CD1	2.52	0.45
1:A:400:GLY:CA	1:A:437:GLN:HG3	2.43	0.45
1:A:851:ASP:HA	1:A:852:PRO:HD3	1.68	0.45
1:A:753:GLN:NE2	1:A:950:GLN:NE2	2.63	0.45
1:B:397:ARG:HD3	1:B:407:TYR:CE1	2.51	0.45

Continued on next page...

Continued from previous page...

Atom-1	Atom-2	Interatomic distance (Å)	Clash overlap (Å)
1:B:628:PHE:HB2	1:B:698:LEU:HD11	1.99	0.45
1:A:390:THR:HB	1:A:392:ALA:H	1.82	0.45
1:B:996:THR:HG22	1:B:1000:LEU:HD23	1.98	0.45
1:B:635:VAL:O	1:B:636:ASN:C	2.56	0.45
1:B:743:TRP:CE3	1:B:964:LEU:HD12	2.52	0.45
1:A:822:HIS:O	1:A:826:MET:HG3	2.17	0.45
1:A:990:ALA:O	1:A:994:ILE:HD13	2.17	0.45
1:B:385:ARG:HB2	1:B:388:ALA:HB2	1.97	0.45
1:B:743:TRP:O	1:B:746:VAL:HG12	2.17	0.45
1:B:834:ASN:HD21	1:B:836:GLN:HG3	1.80	0.45
1:A:438:LEU:O	1:A:438:LEU:HD12	2.17	0.44
1:A:743:TRP:CE3	1:A:964:LEU:HD12	2.52	0.44
1:B:775:ASN:O	1:B:894:GLU:HG2	2.16	0.44
1:B:994:ILE:CD1	1:B:994:ILE:H	2.30	0.44
1:A:610:LEU:HB3	1:A:858:PHE:CD1	2.52	0.44
1:A:1009:TYR:CD1	1:A:1009:TYR:N	2.86	0.44
1:A:786:LEU:C	1:A:788:PRO:HD2	2.36	0.44
1:A:878:ILE:H	1:A:878:ILE:HD12	1.83	0.44
1:A:587:TRP:CZ3	1:A:994:ILE:HG23	2.52	0.44
1:A:787:GLN:N	1:A:788:PRO:HD2	2.33	0.44
1:A:994:ILE:CD1	1:A:994:ILE:H	2.30	0.44
1:B:1009:TYR:N	1:B:1009:TYR:CD1	2.86	0.44
1:B:883:TYR:HE2	1:B:889:VAL:HA	1.83	0.44
1:A:1029:ARG:O	1:A:1032:ASP:HB2	2.18	0.44
1:A:598:ARG:NH1	1:A:1049:GLU:HG2	2.31	0.44
1:A:614:ASN:HA	1:A:614:ASN:HD22	1.62	0.44
1:A:525:MET:HE2	1:A:827:GLU:HA	2.00	0.44
1:A:994:ILE:N	1:A:994:ILE:HD12	2.30	0.44
1:B:587:TRP:CZ3	1:B:994:ILE:HG23	2.53	0.44
1:B:654:ILE:CG2	1:B:700:LEU:HD11	2.47	0.44
1:B:757:HIS:CE1	1:B:947:ASN:ND2	2.84	0.44
1:B:822:HIS:O	1:B:826:MET:HG3	2.17	0.44
1:B:525:MET:HE2	1:B:827:GLU:HA	1.99	0.44
1:B:976:THR:H	1:B:979:SER:HG	1.64	0.44
1:A:398:ILE:HG21	1:A:436:ILE:CD1	2.47	0.44
1:A:525:MET:HE3	1:A:826:MET:C	2.37	0.44
1:A:574:TRP:CE2	1:A:987:LYS:HA	2.51	0.44
1:B:627:ASN:ND2	1:B:627:ASN:H	2.16	0.44
1:B:787:GLN:N	1:B:788:PRO:HD2	2.33	0.44
1:A:533:THR:CG2	1:A:534:HIS:N	2.81	0.44
1:A:628:PHE:HB2	1:A:698:LEU:HD11	1.99	0.44

Continued on next page...

Continued from previous page...

Atom-1	Atom-2	Interatomic distance (Å)	Clash overlap (Å)
1:A:996:THR:HG22	1:A:1000:LEU:HD23	1.98	0.44
1:B:849:VAL:HG13	1:B:855:LEU:HD23	2.00	0.44
1:A:614:ASN:C	1:A:616:VAL:H	2.22	0.44
1:B:506:GLN:HG3	1:B:507:LYS:N	2.29	0.44
1:B:777:ALA:O	1:B:779:ALA:N	2.51	0.44
1:B:990:ALA:O	1:B:994:ILE:HD13	2.17	0.44
1:A:777:ALA:O	1:A:779:ALA:N	2.51	0.44
1:A:662:LEU:HD13	1:A:825:PHE:CE1	2.53	0.44
1:B:1029:ARG:O	1:B:1032:ASP:HB2	2.18	0.44
1:B:849:VAL:O	1:B:849:VAL:HG12	2.18	0.44
1:A:757:HIS:CE1	1:A:947:ASN:ND2	2.84	0.43
1:B:1013:TYR:O	1:B:1016:THR:OG1	2.22	0.43
1:B:614:ASN:C	1:B:616:VAL:H	2.21	0.43
1:A:945:ALA:HB2	1:A:1055:LEU:HD21	2.00	0.43
1:A:452:ASP:C	1:A:454:ASP:N	2.67	0.43
1:A:780:HIS:HA	1:A:781:PRO:HD3	1.90	0.43
1:A:849:VAL:HG12	1:A:849:VAL:O	2.18	0.43
1:A:874:PHE:O	1:A:875:ILE:C	2.57	0.43
1:B:566:SER:O	1:B:570:MET:HG3	2.19	0.43
1:B:830:PHE:C	1:B:832:GLU:N	2.71	0.43
1:A:889:VAL:HG11	1:A:924:SER:O	2.18	0.43
1:B:617:ILE:HG13	1:B:618:LEU:H	1.84	0.43
1:B:878:ILE:H	1:B:878:ILE:HD12	1.83	0.43
1:B:753:GLN:NE2	1:B:950:GLN:NE2	2.63	0.43
1:A:594:ASN:HB2	1:A:595:MET:HE1	1.98	0.43
1:A:635:VAL:O	1:A:636:ASN:C	2.56	0.43
1:A:883:TYR:HE2	1:A:889:VAL:HA	1.83	0.43
1:B:398:ILE:HG21	1:B:436:ILE:CD1	2.47	0.43
1:A:627:ASN:ND2	1:A:627:ASN:H	2.15	0.43
1:B:945:ALA:HB2	1:B:1055:LEU:HD21	2.00	0.43
1:B:593:PRO:HB2	1:B:596:ALA:HB2	2.01	0.43
1:B:889:VAL:HG11	1:B:924:SER:O	2.18	0.43
1:A:849:VAL:HG13	1:A:855:LEU:HD23	2.00	0.43
1:A:849:VAL:CG1	1:A:858:PHE:HE2	2.31	0.43
1:B:474:PRO:HB2	1:B:1017:ALA:HA	2.01	0.43
1:A:617:ILE:HG13	1:A:618:LEU:H	1.84	0.43
1:B:656:ILE:HG13	1:B:699:ALA:O	2.18	0.43
1:B:858:PHE:HB3	1:B:861:ARG:CZ	2.49	0.43
1:A:534:HIS:NE2	1:A:543:PHE:HB2	2.34	0.43
1:A:548:SER:O	1:A:552:GLN:NE2	2.52	0.43
1:A:554:SER:C	1:A:555:ARG:O	2.57	0.43

Continued on next page...

Continued from previous page...

Atom-1	Atom-2	Interatomic distance (Å)	Clash overlap (Å)
1:B:400:GLY:CA	1:B:437:GLN:HG3	2.43	0.43
1:B:874:PHE:O	1:B:875:ILE:C	2.57	0.43
1:A:408:LEU:HB3	1:A:428:VAL:CG2	2.42	0.43
1:A:497:VAL:CG1	1:A:501:VAL:HB	2.49	0.43
1:A:830:PHE:C	1:A:832:GLU:N	2.71	0.42
1:A:877:GLU:O	1:A:880:ALA:HB3	2.18	0.42
1:B:438:LEU:O	1:B:438:LEU:HD12	2.17	0.42
1:B:614:ASN:N	1:B:615:PRO:HD3	2.34	0.42
1:B:662:LEU:HD13	1:B:825:PHE:CE1	2.54	0.42
1:B:533:THR:O	1:B:536:ASP:HB3	2.19	0.42
1:B:534:HIS:NE2	1:B:543:PHE:HB2	2.34	0.42
1:A:498:PRO:O	1:A:499:ALA:C	2.57	0.42
1:A:753:GLN:OE1	1:A:758:LEU:HD11	2.20	0.42
1:A:858:PHE:HB3	1:A:861:ARG:CZ	2.49	0.42
1:B:517:GLN:HA	1:B:774:ARG:HE	1.84	0.42
1:A:661:VAL:O	1:A:661:VAL:HG22	2.19	0.42
1:A:699:ALA:HA	1:A:713:ALA:O	2.20	0.42
1:A:750:ASN:ND2	1:A:817:LEU:HG	2.35	0.42
1:B:750:ASN:ND2	1:B:817:LEU:HG	2.35	0.42
1:B:883:TYR:CE2	1:B:889:VAL:HA	2.54	0.42
1:A:520:TYR:N	1:A:520:TYR:CD1	2.87	0.42
1:A:614:ASN:N	1:A:615:PRO:HD3	2.34	0.42
1:A:661:VAL:HG22	1:A:825:PHE:CE1	2.55	0.42
1:A:803:GLU:H	1:A:803:GLU:HG2	1.60	0.42
1:B:520:TYR:CD1	1:B:520:TYR:N	2.87	0.42
1:B:733:ASN:O	1:B:734:GLU:C	2.58	0.42
1:A:953:HIS:HD2	1:A:954:TYR:CE2	2.38	0.42
1:B:497:VAL:CG1	1:B:501:VAL:HB	2.49	0.42
1:A:474:PRO:HG3	1:A:1019:GLU:HG2	2.01	0.42
1:A:517:GLN:HA	1:A:774:ARG:HE	1.84	0.42
1:A:883:TYR:CE2	1:A:889:VAL:HA	2.54	0.42
1:A:976:THR:O	1:A:980:ILE:HG23	2.19	0.42
1:B:548:SER:O	1:B:552:GLN:NE2	2.52	0.42
1:B:554:SER:C	1:B:555:ARG:O	2.57	0.42
1:B:661:VAL:HG22	1:B:661:VAL:O	2.19	0.42
1:B:849:VAL:CG1	1:B:858:PHE:HE2	2.31	0.42
1:A:400:GLY:CA	1:A:433:VAL:CG1	2.94	0.42
1:A:474:PRO:HB2	1:A:1017:ALA:HA	2.00	0.42
1:A:656:ILE:HG13	1:A:699:ALA:O	2.18	0.42
1:A:723:GLU:O	1:A:725:PRO:CD	2.68	0.42
1:B:488:GLY:CA	1:B:1019:GLU:HG3	2.40	0.42

Continued on next page...

Continued from previous page...

Atom-1	Atom-2	Interatomic distance (Å)	Clash overlap (Å)
1:B:723:GLU:O	1:B:725:PRO:CD	2.68	0.42
1:B:799:ILE:CG2	1:B:803:GLU:HG3	2.50	0.42
1:B:877:GLU:O	1:B:880:ALA:HB3	2.18	0.42
1:B:913:HIS:CD2	1:B:913:HIS:N	2.83	0.42
1:B:993:ALA:O	1:B:994:ILE:C	2.57	0.42
1:A:533:THR:O	1:A:536:ASP:HB3	2.19	0.42
1:A:839:HIS:HD2	1:A:842:ASN:H	1.64	0.42
1:B:474:PRO:HG3	1:B:1019:GLU:HG2	2.01	0.42
1:B:661:VAL:HG22	1:B:825:PHE:CE1	2.55	0.42
1:B:699:ALA:HA	1:B:713:ALA:O	2.20	0.42
1:B:780:HIS:HD2	1:B:781:PRO:CD	2.30	0.42
1:A:881:ILE:HD13	1:A:1022:ASP:CB	2.50	0.42
1:A:799:ILE:CG2	1:A:803:GLU:HG3	2.50	0.42
1:B:881:ILE:HD13	1:B:1022:ASP:CB	2.50	0.42
1:B:458:ASN:HD22	1:B:458:ASN:HA	1.59	0.42
1:B:839:HIS:CD2	1:B:841:PRO:CD	2.98	0.42
1:B:953:HIS:HD2	1:B:954:TYR:CE2	2.38	0.42
1:A:610:LEU:O	1:A:858:PHE:CE1	2.73	0.41
1:A:644:ASN:HD22	1:A:647:GLU:CB	2.33	0.41
1:A:736:ASP:OD2	1:A:973:GLY:HA2	2.20	0.41
1:B:1033:LYS:O	1:B:1037:ILE:HG13	2.20	0.41
1:B:595:MET:HE2	1:B:595:MET:N	2.34	0.41
1:B:647:GLU:O	1:B:651:ASP:HB2	2.20	0.41
1:A:566:SER:O	1:A:570:MET:HG3	2.19	0.41
1:A:800:GLY:O	1:A:804:LEU:HB2	2.20	0.41
1:B:1004:SER:OG	1:B:1006:ASP:OD1	2.29	0.41
1:B:610:LEU:O	1:B:858:PHE:CE1	2.73	0.41
1:B:624:LEU:HA	1:B:624:LEU:HD23	1.86	0.41
1:B:648:GLU:HG2	1:B:702:TYR:CE1	2.55	0.41
1:B:736:ASP:OD2	1:B:973:GLY:HA2	2.20	0.41
1:B:976:THR:O	1:B:980:ILE:HG23	2.19	0.41
1:A:1033:LYS:O	1:A:1037:ILE:HG13	2.19	0.41
1:A:976:THR:HB	1:A:979:SER:H	1.85	0.41
1:B:444:ASP:C	1:B:446:GLY:H	2.24	0.41
1:B:730:HIS:O	1:B:731:GLU:C	2.58	0.41
1:A:593:PRO:HB2	1:A:596:ALA:HB2	2.01	0.41
1:A:627:ASN:O	1:A:629:PRO:HD3	2.21	0.41
1:B:552:GLN:HE21	1:B:552:GLN:HB2	1.54	0.41
1:B:610:LEU:O	1:B:858:PHE:HE1	2.03	0.41
1:B:644:ASN:HD22	1:B:647:GLU:CB	2.33	0.41
1:B:555:ARG:HA	1:B:999:ILE:HD13	2.03	0.41

Continued on next page...

Continued from previous page...

Atom-1	Atom-2	Interatomic distance (Å)	Clash overlap (Å)
1:A:399:THR:HA	1:A:404:ARG:HA	2.02	0.41
1:A:554:SER:O	1:A:558:ALA:HB3	2.21	0.41
1:A:647:GLU:O	1:A:651:ASP:HB2	2.21	0.41
1:A:648:GLU:HG2	1:A:702:TYR:CE1	2.55	0.41
1:A:555:ARG:HA	1:A:999:ILE:HD13	2.03	0.41
1:B:635:VAL:CG1	1:B:712:ILE:HD12	2.48	0.41
1:B:757:HIS:HE1	1:B:1000:LEU:HD12	1.85	0.41
1:B:753:GLN:OE1	1:B:758:LEU:HD11	2.20	0.41
1:B:868:TRP:CZ3	1:B:934:SER:HA	2.55	0.41
1:A:610:LEU:HD21	1:A:618:LEU:HD22	2.03	0.41
1:A:770:LEU:O	1:A:774:ARG:HG3	2.21	0.41
1:A:652:GLY:O	1:A:854:LYS:HB3	2.21	0.41
1:B:598:ARG:NH1	1:B:1049:GLU:HG2	2.31	0.41
1:B:444:ASP:CG	1:B:444:ASP:O	2.59	0.41
1:A:584:TYR:C	1:A:584:TYR:CD1	2.94	0.41
1:A:715:GLN:HB2	1:A:726:ILE:HD13	2.03	0.41
1:A:524:ASP:CB	1:A:827:GLU:HB3	2.51	0.41
1:A:993:ALA:O	1:A:994:ILE:C	2.57	0.41
1:B:483:MET:SD	1:B:485:LEU:HD21	2.61	0.41
1:B:599:TRP:CD2	1:B:600:HIS:N	2.89	0.41
1:B:770:LEU:O	1:B:774:ARG:HG3	2.21	0.41
1:B:800:GLY:O	1:B:804:LEU:HB2	2.21	0.41
1:A:830:PHE:CD1	1:A:833:VAL:HG11	2.56	0.41
1:B:834:ASN:ND2	1:B:836:GLN:N	2.45	0.41
1:B:950:GLN:HE21	1:B:954:TYR:HE1	1.69	0.41
1:A:757:HIS:HE1	1:A:1000:LEU:HD12	1.85	0.41
1:A:444:ASP:O	1:A:444:ASP:CG	2.59	0.41
1:A:834:ASN:ND2	1:A:836:GLN:N	2.45	0.41
1:B:1050:VAL:HA	1:B:1051:PRO:HD2	1.65	0.41
1:B:554:SER:O	1:B:558:ALA:HB3	2.21	0.41
1:B:584:TYR:CD1	1:B:584:TYR:C	2.94	0.41
1:A:762:HIS:CE1	1:A:1064:THR:CG2	3.04	0.41
1:A:504:GLN:C	1:A:507:LYS:HB3	2.41	0.41
1:A:733:ASN:O	1:A:734:GLU:C	2.58	0.41
1:B:762:HIS:CE1	1:B:1064:THR:CG2	3.04	0.41
1:B:379:GLU:OE1	1:B:423:LYS:CE	2.69	0.41
1:B:417:ASP:HB3	1:B:426:TYR:HH	1.85	0.41
1:B:706:LEU:O	1:B:708:HIS:N	2.54	0.41
1:B:788:PRO:HG2	1:B:789:HIS:CD2	2.56	0.41
1:B:976:THR:HB	1:B:979:SER:H	1.85	0.41
1:A:379:GLU:OE1	1:A:423:LYS:CE	2.69	0.41

Continued on next page...

Continued from previous page...

Atom-1	Atom-2	Interatomic distance (Å)	Clash overlap (Å)
1:A:635:VAL:CG1	1:A:712:ILE:HD12	2.48	0.41
1:A:788:PRO:HG2	1:A:789:HIS:CD2	2.56	0.41
1:A:807:SER:C	1:A:809:GLY:N	2.74	0.41
1:A:842:ASN:HA	1:A:842:ASN:HD22	1.69	0.41
1:A:610:LEU:O	1:A:858:PHE:HE1	2.03	0.41
1:B:1035:GLU:O	1:B:1038:SER:HB3	2.20	0.41
1:B:715:GLN:HB2	1:B:726:ILE:HD13	2.03	0.41
1:B:652:GLY:O	1:B:854:LYS:HB3	2.21	0.41
1:A:483:MET:SD	1:A:485:LEU:HD21	2.61	0.40
1:A:582:ILE:H	1:A:582:ILE:HG13	1.51	0.40
1:A:706:LEU:O	1:A:708:HIS:N	2.54	0.40
1:B:400:GLY:CA	1:B:433:VAL:CG1	2.94	0.40
1:B:704:ASN:HB2	1:B:708:HIS:H	1.86	0.40
1:A:594:ASN:HD22	1:A:595:MET:HE1	1.87	0.40
1:A:599:TRP:CD2	1:A:600:HIS:N	2.89	0.40
1:A:653:HIS:O	1:A:702:TYR:HA	2.21	0.40
1:A:730:HIS:O	1:A:731:GLU:C	2.58	0.40
1:A:780:HIS:HD2	1:A:781:PRO:CD	2.30	0.40
1:B:610:LEU:HD21	1:B:618:LEU:HD22	2.03	0.40
1:B:727:TRP:CZ3	1:B:736:ASP:HB3	2.56	0.40
1:B:830:PHE:CD1	1:B:833:VAL:HG11	2.56	0.40
1:A:1035:GLU:O	1:A:1038:SER:HB3	2.20	0.40
1:A:581:HIS:HE1	1:A:596:ALA:O	2.03	0.40
1:A:645:LEU:HD13	1:A:654:ILE:CD1	2.52	0.40
1:A:868:TRP:CZ3	1:A:934:SER:HA	2.55	0.40
1:A:895:ILE:HG12	1:A:928:LEU:HD13	2.03	0.40
1:A:970:LYS:HD2	1:A:971:LYS:H	1.87	0.40
1:B:375:ILE:H	1:B:429:GLN:HA	1.87	0.40
1:B:399:THR:HA	1:B:404:ARG:HA	2.02	0.40
1:B:895:ILE:HG12	1:B:928:LEU:HD13	2.02	0.40
1:B:1044:ARG:NH1	1:B:1044:ARG:HG3	2.37	0.40
1:B:575:ASP:HB2	1:B:579:ASP:OD1	2.22	0.40
1:B:581:HIS:HE1	1:B:596:ALA:O	2.03	0.40
1:B:524:ASP:CB	1:B:827:GLU:HB3	2.51	0.40
1:A:524:ASP:O	1:A:525:MET:HE2	2.21	0.40
1:B:498:PRO:O	1:B:499:ALA:C	2.58	0.40
1:B:592:THR:HG22	1:B:593:PRO:HD2	2.02	0.40

All (3) symmetry-related close contacts are listed below. The label for Atom-2 includes the symmetry operator and encoded unit-cell translations to be applied.

Atom-1	Atom-2	Interatomic distance (Å)	Clash overlap (Å)
1:A:500:ILE:CD1	1:B:633:GLU:CB[1_545]	1.96	0.24
1:A:448:TYR:CE2	1:A:911:PRO:CD[2_655]	1.98	0.22
1:B:413:TRP:CH2	1:B:819:GLY:O[2_544]	2.19	0.01

5.3 Torsion angles [i](#)

5.3.1 Protein backbone [i](#)

In the following table, the Percentiles column shows the percent Ramachandran outliers of the chain as a percentile score with respect to all X-ray entries followed by that with respect to entries of similar resolution.

The Analysed column shows the number of residues for which the backbone conformation was analysed, and the total number of residues.

Mol	Chain	Analysed	Favoured	Allowed	Outliers	Percentiles	
1	A	661/699 (95%)	510 (77%)	112 (17%)	39 (6%)	1	12
1	B	661/699 (95%)	511 (77%)	111 (17%)	39 (6%)	1	12
All	All	1322/1398 (95%)	1021 (77%)	223 (17%)	78 (6%)	1	12

All (78) Ramachandran outliers are listed below:

Mol	Chain	Res	Type
1	A	420	ALA
1	A	445	GLY
1	A	555	ARG
1	A	583	LEU
1	A	616	VAL
1	A	617	ILE
1	A	636	ASN
1	A	663	VAL
1	A	704	ASN
1	A	707	GLY
1	A	734	GLU
1	A	911	PRO
1	A	1018	TRP
1	B	420	ALA
1	B	445	GLY
1	B	555	ARG
1	B	583	LEU
1	B	616	VAL

Continued on next page...

Continued from previous page...

Mol	Chain	Res	Type
1	B	617	ILE
1	B	636	ASN
1	B	663	VAL
1	B	704	ASN
1	B	707	GLY
1	B	734	GLU
1	B	911	PRO
1	B	1018	TRP
1	A	434	GLY
1	A	480	ILE
1	A	487	PRO
1	A	488	GLY
1	A	531	ALA
1	A	556	LYS
1	A	778	SER
1	A	892	ASP
1	A	1017	ALA
1	B	434	GLY
1	B	480	ILE
1	B	487	PRO
1	B	488	GLY
1	B	531	ALA
1	B	556	LYS
1	B	892	ASP
1	B	1017	ALA
1	A	401	ALA
1	A	448	TYR
1	A	581	HIS
1	A	626	SER
1	A	919	PRO
1	A	957	THR
1	A	1046	GLU
1	B	401	ALA
1	B	448	TYR
1	B	581	HIS
1	B	626	SER
1	B	778	SER
1	B	919	PRO
1	B	957	THR
1	B	1046	GLU
1	A	453	PRO
1	A	565	GLY

Continued on next page...

Continued from previous page...

Mol	Chain	Res	Type
1	A	762	HIS
1	A	898	TRP
1	A	1010	LEU
1	B	453	PRO
1	B	565	GLY
1	B	762	HIS
1	B	898	TRP
1	B	1010	LEU
1	A	375	ILE
1	A	436	ILE
1	B	375	ILE
1	B	436	ILE
1	A	590	GLY
1	A	731	GLU
1	B	590	GLY
1	B	731	GLU
1	A	909	VAL
1	B	909	VAL

5.3.2 Protein sidechains ⓘ

In the following table, the Percentiles column shows the percent sidechain outliers of the chain as a percentile score with respect to all X-ray entries followed by that with respect to entries of similar resolution.

The Analysed column shows the number of residues for which the sidechain conformation was analysed, and the total number of residues.

Mol	Chain	Analysed	Rotameric	Outliers	Percentiles	
1	A	533/606 (88%)	490 (92%)	43 (8%)	11	42
1	B	533/606 (88%)	490 (92%)	43 (8%)	11	42
All	All	1066/1212 (88%)	980 (92%)	86 (8%)	11	42

All (86) residues with a non-rotameric sidechain are listed below:

Mol	Chain	Res	Type
1	A	411	ASP
1	A	448	TYR
1	A	458	ASN
1	A	462	ILE
1	A	470	VAL

Continued on next page...

Continued from previous page...

Mol	Chain	Res	Type
1	A	480	ILE
1	A	483	MET
1	A	506	GLN
1	A	532	LYS
1	A	537	LEU
1	A	543	PHE
1	A	552	GLN
1	A	559	LEU
1	A	579	ASP
1	A	582	ILE
1	A	584	TYR
1	A	594	ASN
1	A	614	ASN
1	A	627	ASN
1	A	645	LEU
1	A	666	LYS
1	A	698	LEU
1	A	700	LEU
1	A	704	ASN
1	A	706	LEU
1	A	732	GLU
1	A	738	MET
1	A	796	ILE
1	A	803	GLU
1	A	810	ILE
1	A	815	LEU
1	A	824	THR
1	A	826	MET
1	A	834	ASN
1	A	886	ASP
1	A	893	ASN
1	A	909	VAL
1	A	911	PRO
1	A	919	PRO
1	A	942	GLN
1	A	970	LYS
1	A	1036	ASP
1	A	1048	LEU
1	B	411	ASP
1	B	448	TYR
1	B	458	ASN
1	B	462	ILE

Continued on next page...

Continued from previous page...

Mol	Chain	Res	Type
1	B	470	VAL
1	B	480	ILE
1	B	483	MET
1	B	506	GLN
1	B	532	LYS
1	B	537	LEU
1	B	543	PHE
1	B	552	GLN
1	B	559	LEU
1	B	579	ASP
1	B	582	ILE
1	B	584	TYR
1	B	594	ASN
1	B	614	ASN
1	B	627	ASN
1	B	645	LEU
1	B	666	LYS
1	B	698	LEU
1	B	700	LEU
1	B	704	ASN
1	B	706	LEU
1	B	732	GLU
1	B	738	MET
1	B	796	ILE
1	B	803	GLU
1	B	810	ILE
1	B	815	LEU
1	B	824	THR
1	B	826	MET
1	B	834	ASN
1	B	886	ASP
1	B	893	ASN
1	B	909	VAL
1	B	911	PRO
1	B	919	PRO
1	B	942	GLN
1	B	970	LYS
1	B	1036	ASP
1	B	1048	LEU

Some sidechains can be flipped to improve hydrogen bonding and reduce clashes. All (54) such sidechains are listed below:

Mol	Chain	Res	Type
1	A	377	ASN
1	A	387	HIS
1	A	415	HIS
1	A	425	GLN
1	A	458	ASN
1	A	467	GLN
1	A	552	GLN
1	A	573	ASN
1	A	594	ASN
1	A	608	GLN
1	A	614	ASN
1	A	627	ASN
1	A	632	ASN
1	A	634	HIS
1	A	644	ASN
1	A	653	HIS
1	A	704	ASN
1	A	750	ASN
1	A	775	ASN
1	A	780	HIS
1	A	834	ASN
1	A	839	HIS
1	A	842	ASN
1	A	943	HIS
1	A	950	GLN
1	A	953	HIS
1	A	966	HIS
1	B	377	ASN
1	B	387	HIS
1	B	415	HIS
1	B	425	GLN
1	B	458	ASN
1	B	467	GLN
1	B	552	GLN
1	B	573	ASN
1	B	594	ASN
1	B	608	GLN
1	B	614	ASN
1	B	627	ASN
1	B	632	ASN
1	B	634	HIS
1	B	644	ASN
1	B	653	HIS

Continued on next page...

Continued from previous page...

Mol	Chain	Res	Type
1	B	704	ASN
1	B	750	ASN
1	B	775	ASN
1	B	780	HIS
1	B	834	ASN
1	B	839	HIS
1	B	842	ASN
1	B	943	HIS
1	B	950	GLN
1	B	953	HIS
1	B	966	HIS

5.3.3 RNA ⓘ

There are no RNA molecules in this entry.

5.4 Non-standard residues in protein, DNA, RNA chains ⓘ

There are no non-standard protein/DNA/RNA residues in this entry.

5.5 Carbohydrates ⓘ

There are no carbohydrates in this entry.

5.6 Ligand geometry ⓘ

Of 8 ligands modelled in this entry, 8 are monoatomic - leaving 0 for Mogul analysis.

There are no bond length outliers.

There are no bond angle outliers.

There are no chirality outliers.

There are no torsion outliers.

There are no ring outliers.

No monomer is involved in short contacts.

5.7 Other polymers ⓘ

There are no such residues in this entry.

5.8 Polymer linkage issues

There are no chain breaks in this entry.

6 Fit of model and data [i](#)

6.1 Protein, DNA and RNA chains [i](#)

In the following table, the column labelled ‘#RSRZ> 2’ contains the number (and percentage) of RSRZ outliers, followed by percent RSRZ outliers for the chain as percentile scores relative to all X-ray entries and entries of similar resolution. The OWAB column contains the minimum, median, 95th percentile and maximum values of the occupancy-weighted average B-factor per residue. The column labelled ‘Q< 0.9’ lists the number of (and percentage) of residues with an average occupancy less than 0.9.

Mol	Chain	Analysed	<RSRZ>	#RSRZ>2	OWAB(Å ²)	Q<0.9
1	A	669/699 (95%)	-0.01	7 (1%) 82 72	17, 42, 64, 95	0
1	B	669/699 (95%)	0.03	11 (1%) 72 59	17, 42, 64, 95	0
All	All	1338/1398 (95%)	0.01	18 (1%) 77 65	17, 42, 64, 95	0

All (18) RSRZ outliers are listed below:

Mol	Chain	Res	Type	RSRZ
1	B	545	ASP	3.1
1	B	561	ASN	2.7
1	A	690	ASP	2.7
1	B	429	GLN	2.7
1	B	571	PHE	2.6
1	B	467	GLN	2.5
1	A	914	GLN	2.5
1	B	466	THR	2.5
1	B	569	THR	2.5
1	A	448	TYR	2.4
1	A	449	TRP	2.4
1	B	448	TYR	2.3
1	B	890	LYS	2.2
1	A	420	ALA	2.2
1	B	567	LEU	2.2
1	B	465	SER	2.2
1	A	597	ASP	2.1
1	A	667	SER	2.1

6.2 Non-standard residues in protein, DNA, RNA chains [i](#)

There are no non-standard protein/DNA/RNA residues in this entry.

6.3 Carbohydrates [i](#)

There are no carbohydrates in this entry.

6.4 Ligands [i](#)

In the following table, the Atoms column lists the number of modelled atoms in the group and the number defined in the chemical component dictionary. The B-factors column lists the minimum, median, 95th percentile and maximum values of B factors of atoms in the group. The column labelled 'Q< 0.9' lists the number of atoms with occupancy less than 0.9.

Mol	Type	Chain	Res	Atoms	RSCC	RSR	B-factors(\AA^2)	Q<0.9
3	CA	B	2201	1/1	0.84	0.09	41,41,41,41	0
3	CA	B	2401	1/1	0.87	0.15	41,41,41,41	0
3	CA	A	2200	1/1	0.89	0.12	41,41,41,41	0
3	CA	A	2300	1/1	0.93	0.18	41,41,41,41	0
2	FE2	B	2100	1/1	0.97	0.13	41,41,41,41	0
2	FE2	A	2100	1/1	0.97	0.14	41,41,41,41	0
3	CA	A	2400	1/1	0.97	0.09	41,41,41,41	0
3	CA	B	2301	1/1	0.99	0.11	41,41,41,41	0

6.5 Other polymers [i](#)

There are no such residues in this entry.