



Full wwPDB EM Validation Report ⓘ

Nov 19, 2022 – 02:39 PM EST

PDB ID : 3J96
EMDB ID : EMD-6206
Title : Structure of 20S supercomplex determined by single particle cryoelectron microscopy (State I)
Authors : Zhao, M.; Wu, S.; Cheng, Y.; Brunger, A.T.
Deposited on : 2014-12-05
Resolution : 7.60 Å (reported)
Based on initial models : 1NSF, 1N7S, 1QCS

This is a Full wwPDB EM Validation Report for a publicly released PDB entry.

We welcome your comments at validation@mail.wwpdb.org

A user guide is available at

<https://www.wwpdb.org/validation/2017/EMValidationReportHelp>
with specific help available everywhere you see the ⓘ symbol.

The types of validation reports are described at

<http://www.wwpdb.org/validation/2017/FAQs#types>.

The following versions of software and data (see [references ⓘ](#)) were used in the production of this report:

EMDB validation analysis : 0.0.1.dev43
MolProbity : 4.02b-467
Percentile statistics : 20191225.v01 (using entries in the PDB archive December 25th 2019)
MapQ : 1.9.9
Ideal geometry (proteins) : Engh & Huber (2001)
Ideal geometry (DNA, RNA) : Parkinson et al. (1996)
Validation Pipeline (wwPDB-VP) : 2.31.3

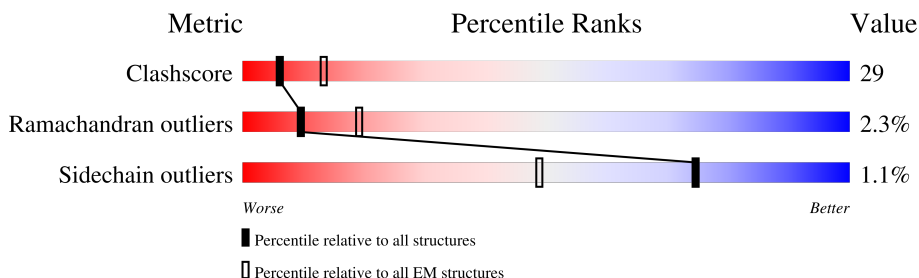
1 Overall quality at a glance

The following experimental techniques were used to determine the structure:

ELECTRON MICROSCOPY

The reported resolution of this entry is 7.60 Å.

Percentile scores (ranging between 0-100) for global validation metrics of the entry are shown in the following graphic. The table shows the number of entries on which the scores are based.



Metric	Whole archive (#Entries)	EM structures (#Entries)
Clashscore	158937	4297
Ramachandran outliers	154571	4023
Sidechain outliers	154315	3826

The table below summarises the geometric issues observed across the polymeric chains and their fit to the map. The red, orange, yellow and green segments of the bar indicate the fraction of residues that contain outliers for ≥ 3 , 2, 1 and 0 types of geometric quality criteria respectively. A grey segment represents the fraction of residues that are not modelled. The numeric value for each fraction is indicated below the corresponding segment, with a dot representing fractions $\leq 5\%$. The upper red bar (where present) indicates the fraction of residues that have poor fit to the EM map (all-atom inclusion $< 40\%$). The numeric value is given above the bar.

Mol	Chain	Length	Quality of chain
1	A	747	<div> <div>35%</div> <div>45%</div> <div>42%</div> <div>9%</div> </div>
1	B	747	<div> <div>18%</div> <div>46%</div> <div>41%</div> <div>10%</div> </div>
1	C	747	<div> <div>28%</div> <div>47%</div> <div>41%</div> <div>10%</div> </div>
1	D	747	<div> <div>30%</div> <div>45%</div> <div>43%</div> <div>10%</div> </div>
1	E	747	<div> <div>28%</div> <div>45%</div> <div>42%</div> <div>10%</div> </div>
1	F	747	<div> <div>36%</div> <div>44%</div> <div>41%</div> <div>12%</div> </div>
2	G	297	<div> <div>26%</div> <div>49%</div> <div>44%</div> <div></div> </div>
2	H	297	<div> <div>28%</div> <div>54%</div> <div>41%</div> <div></div> </div>

Continued on next page...

Continued from previous page...

Mol	Chain	Length	Quality of chain
2	I	297	<div><div></div><div>28%</div><div>57%</div><div>38%</div><div></div><div></div></div>
2	J	297	<div><div></div><div>29%</div><div>52%</div><div>42%</div><div></div><div></div></div>
3	K	63	<div><div></div><div>22%</div><div>38%</div><div>57%</div><div></div><div></div></div>
4	L	67	<div><div></div><div>22%</div><div>51%</div><div>43%</div><div></div><div></div></div>
5	M	188	<div><div></div><div>16%</div><div>29%</div><div>40%</div><div>30%</div><div></div></div>

2 Entry composition

There are 5 unique types of molecules in this entry. The entry contains 41139 atoms, of which 0 are hydrogens and 0 are deuteriums.

In the tables below, the AltConf column contains the number of residues with at least one atom in alternate conformation and the Trace column contains the number of residues modelled with at most 2 atoms.

- Molecule 1 is a protein called Vesicle-fusing ATPase.

Mol	Chain	Residues	Atoms					AltConf	Trace
1	A	678	Total	C	N	O	S	0	0
			5048	3203	876	946	23		
1	B	672	Total	C	N	O	S	0	0
			5037	3197	872	944	24		
1	C	676	Total	C	N	O	S	0	0
			5039	3196	872	948	23		
1	D	673	Total	C	N	O	S	0	0
			4994	3174	857	939	24		
1	E	670	Total	C	N	O	S	0	0
			5012	3183	866	939	24		
1	F	654	Total	C	N	O	S	0	0
			4926	3130	849	923	24		

There are 18 discrepancies between the modelled and reference sequences:

Chain	Residue	Modelled	Actual	Comment	Reference
A	-2	GLY	-	EXPRESSION TAG	UNP P18708
A	-1	ALA	-	EXPRESSION TAG	UNP P18708
A	0	HIS	-	EXPRESSION TAG	UNP P18708
B	-2	GLY	-	EXPRESSION TAG	UNP P18708
B	-1	ALA	-	EXPRESSION TAG	UNP P18708
B	0	HIS	-	EXPRESSION TAG	UNP P18708
C	-2	GLY	-	EXPRESSION TAG	UNP P18708
C	-1	ALA	-	EXPRESSION TAG	UNP P18708
C	0	HIS	-	EXPRESSION TAG	UNP P18708
D	-2	GLY	-	EXPRESSION TAG	UNP P18708
D	-1	ALA	-	EXPRESSION TAG	UNP P18708
D	0	HIS	-	EXPRESSION TAG	UNP P18708
E	-2	GLY	-	EXPRESSION TAG	UNP P18708
E	-1	ALA	-	EXPRESSION TAG	UNP P18708
E	0	HIS	-	EXPRESSION TAG	UNP P18708
F	-2	GLY	-	EXPRESSION TAG	UNP P18708
F	-1	ALA	-	EXPRESSION TAG	UNP P18708
F	0	HIS	-	EXPRESSION TAG	UNP P18708

- Molecule 2 is a protein called Alpha-soluble NSF attachment protein.

Mol	Chain	Residues	Atoms					AltConf	Trace
2	G	286	Total	C	N	O	S	0	0
			2255	1424	373	441	17		
2	H	286	Total	C	N	O	S	0	0
			2255	1424	373	441	17		
2	I	286	Total	C	N	O	S	0	0
			2251	1421	372	441	17		
2	J	286	Total	C	N	O	S	0	0
			2255	1424	373	441	17		

There are 8 discrepancies between the modelled and reference sequences:

Chain	Residue	Modelled	Actual	Comment	Reference
G	-1	GLY	-	EXPRESSION TAG	UNP P54921
G	0	SER	-	EXPRESSION TAG	UNP P54921
H	-1	GLY	-	EXPRESSION TAG	UNP P54921
H	0	SER	-	EXPRESSION TAG	UNP P54921
I	-1	GLY	-	EXPRESSION TAG	UNP P54921
I	0	SER	-	EXPRESSION TAG	UNP P54921
J	-1	GLY	-	EXPRESSION TAG	UNP P54921
J	0	SER	-	EXPRESSION TAG	UNP P54921

- Molecule 3 is a protein called Vesicle-associated membrane protein 2.

Mol	Chain	Residues	Atoms					AltConf	Trace
3	K	61	Total	C	N	O	S	0	0
			493	301	93	98	1		

There is a discrepancy between the modelled and reference sequences:

Chain	Residue	Modelled	Actual	Comment	Reference
K	27	GLY	-	EXPRESSION TAG	UNP P63045

- Molecule 4 is a protein called Syntaxin-1A.

Mol	Chain	Residues	Atoms					AltConf	Trace
4	L	66	Total	C	N	O	S	0	0
			536	331	91	109	5		

There is a discrepancy between the modelled and reference sequences:

Chain	Residue	Modelled	Actual	Comment	Reference
L	190	MET	-	EXPRESSION TAG	UNP P32851

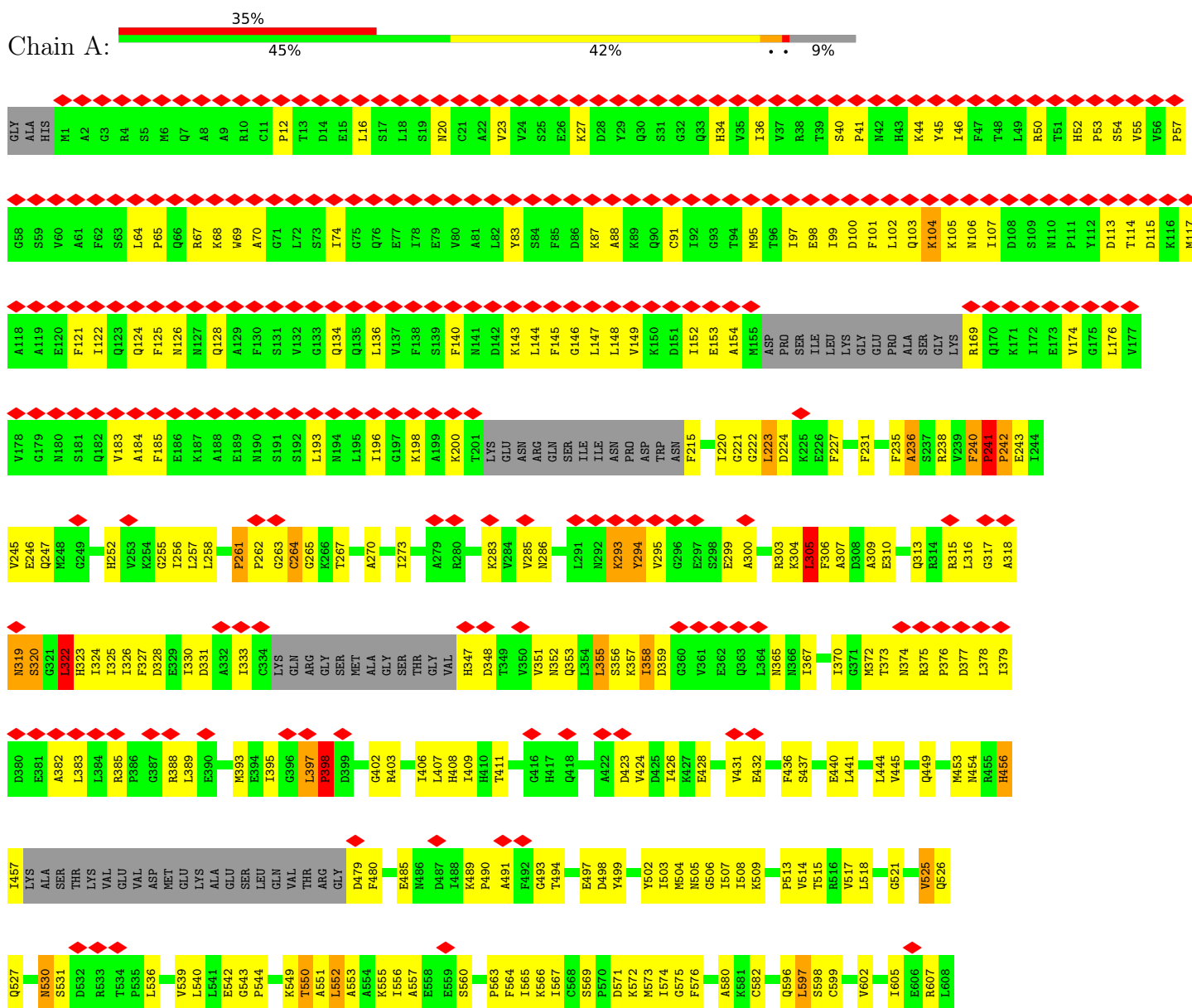
- Molecule 5 is a protein called Synaptosomal-associated protein 25.

Mol	Chain	Residues	Atoms					AltConf	Trace
5	M	131	Total	C	N	O	S	0	0
			1038	614	194	221	9		


3 Residue-property plots

These plots are drawn for all protein, RNA, DNA and oligosaccharide chains in the entry. The first graphic for a chain summarises the proportions of the various outlier classes displayed in the second graphic. The second graphic shows the sequence view annotated by issues in geometry and atom inclusion in map density. Residues are color-coded according to the number of geometric quality criteria for which they contain at least one outlier: green = 0, yellow = 1, orange = 2 and red = 3 or more. A red diamond above a residue indicates a poor fit to the EM map for this residue (all-atom inclusion < 40%). Stretches of 2 or more consecutive residues without any outlier are shown as a green connector. Residues present in the sample, but not in the model, are shown in grey.


• Molecule 1: Vesicle-fusing ATPase









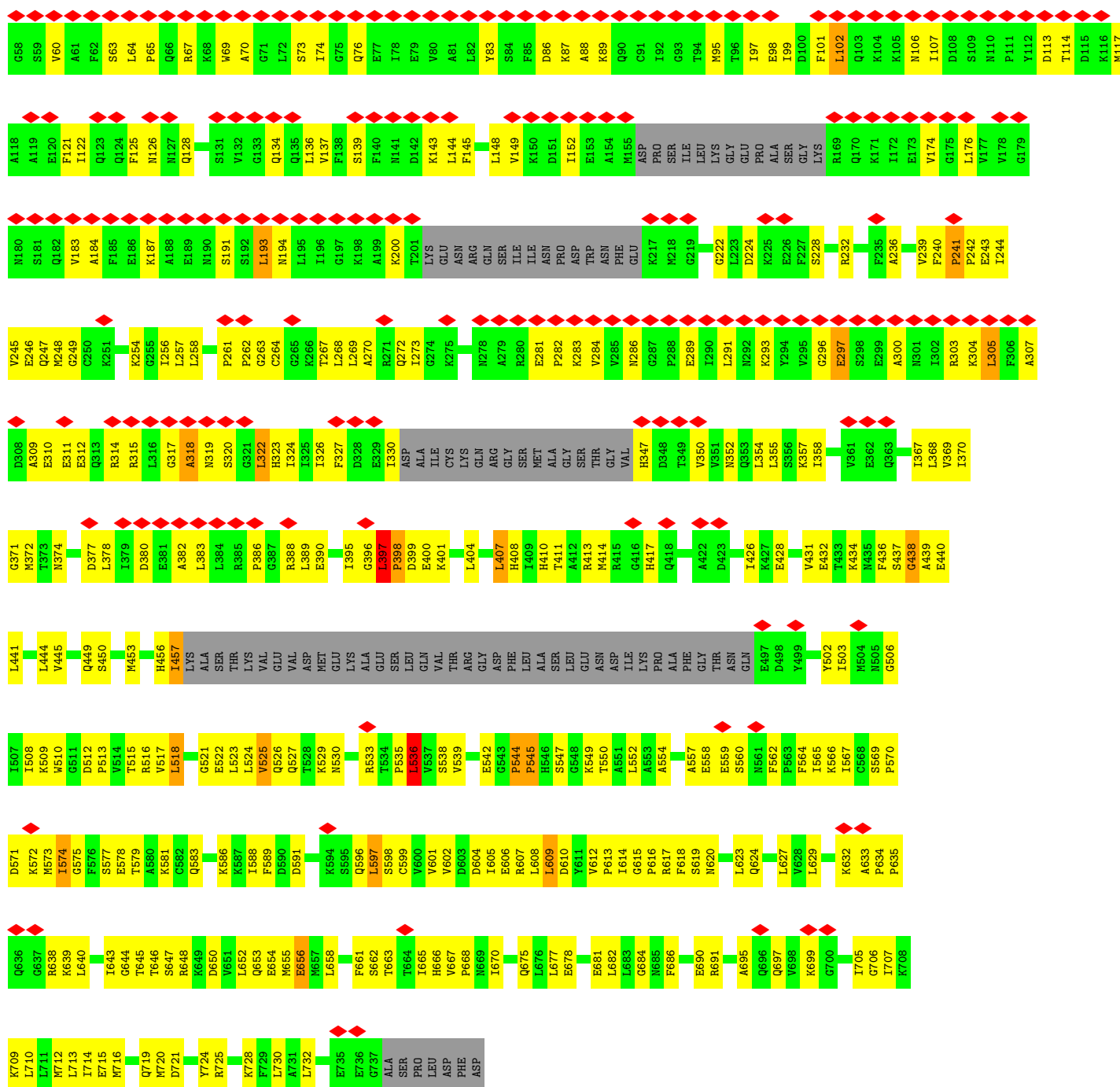
• Molecule 1: Vesicle-fusing ATPase



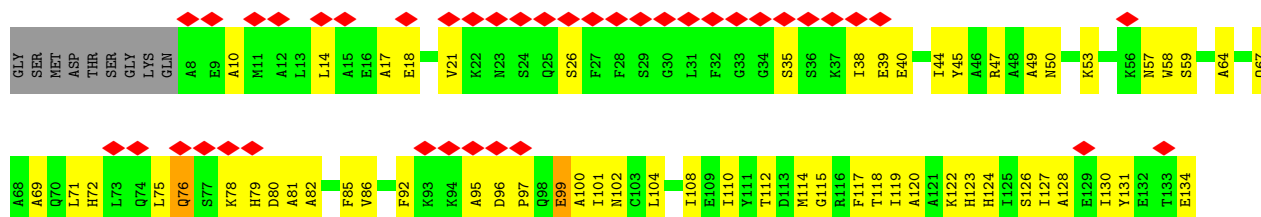
Chain D:  30% 45% 43% 10%

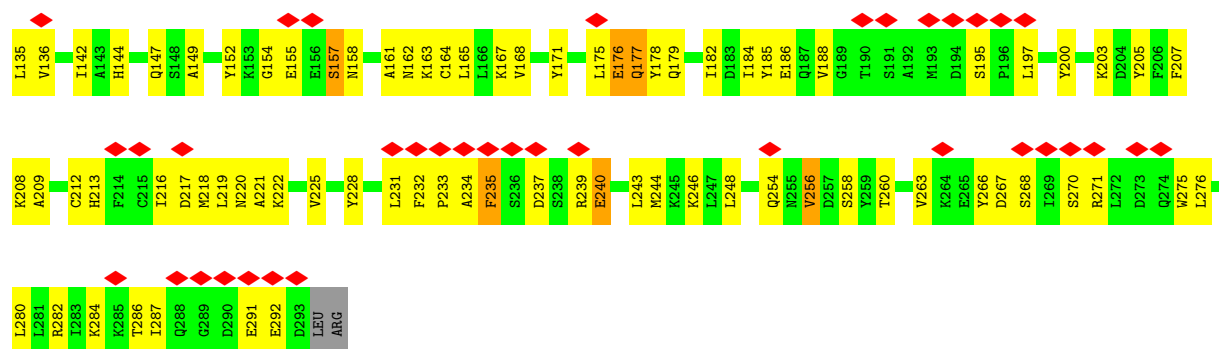




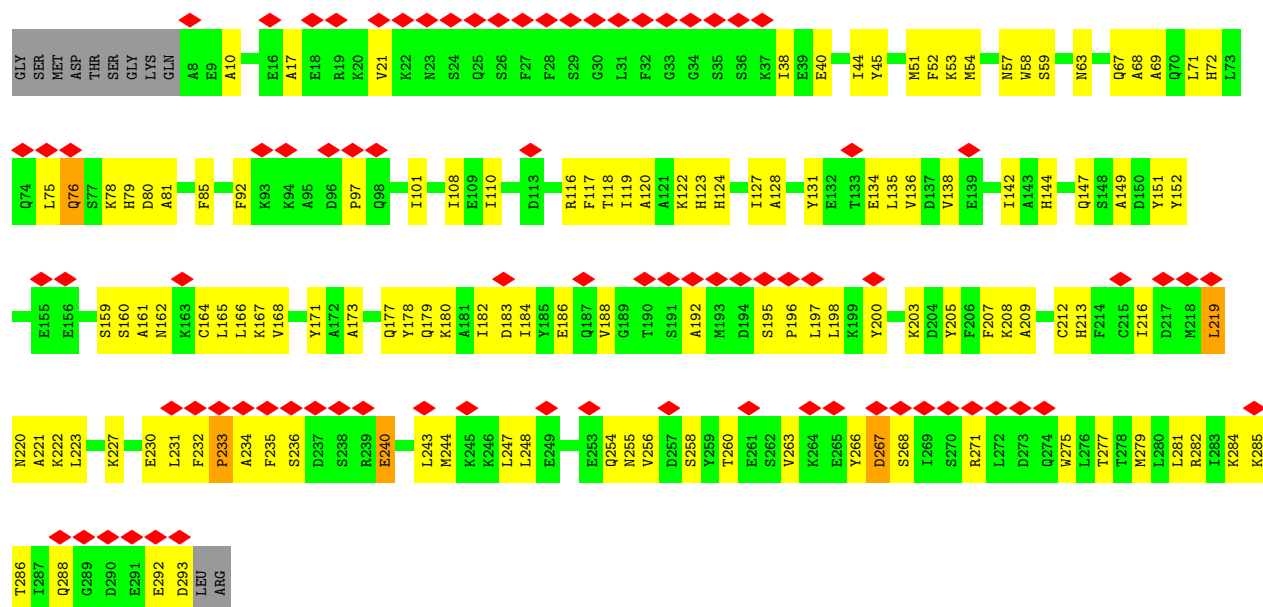


• Molecule 2: Alpha-soluble NSF attachment protein

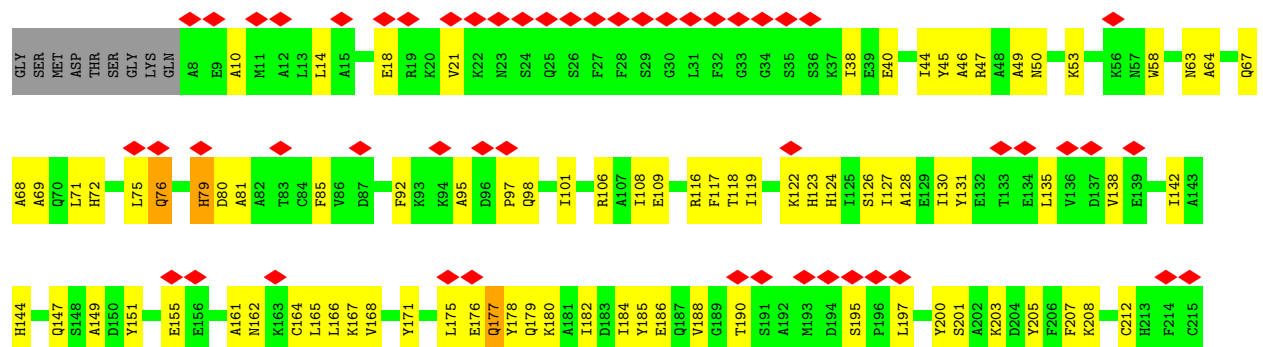


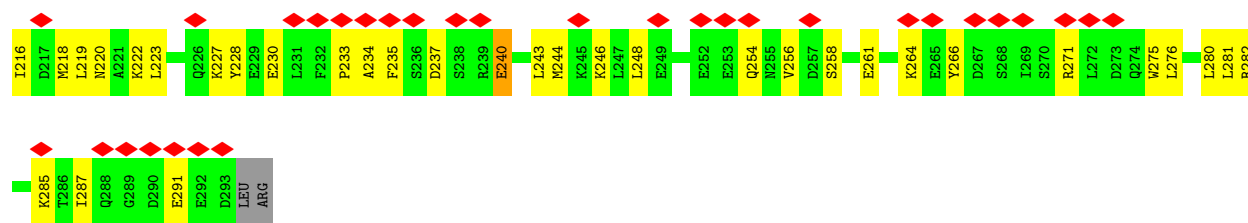


- Molecule 2: Alpha-soluble NSF attachment protein

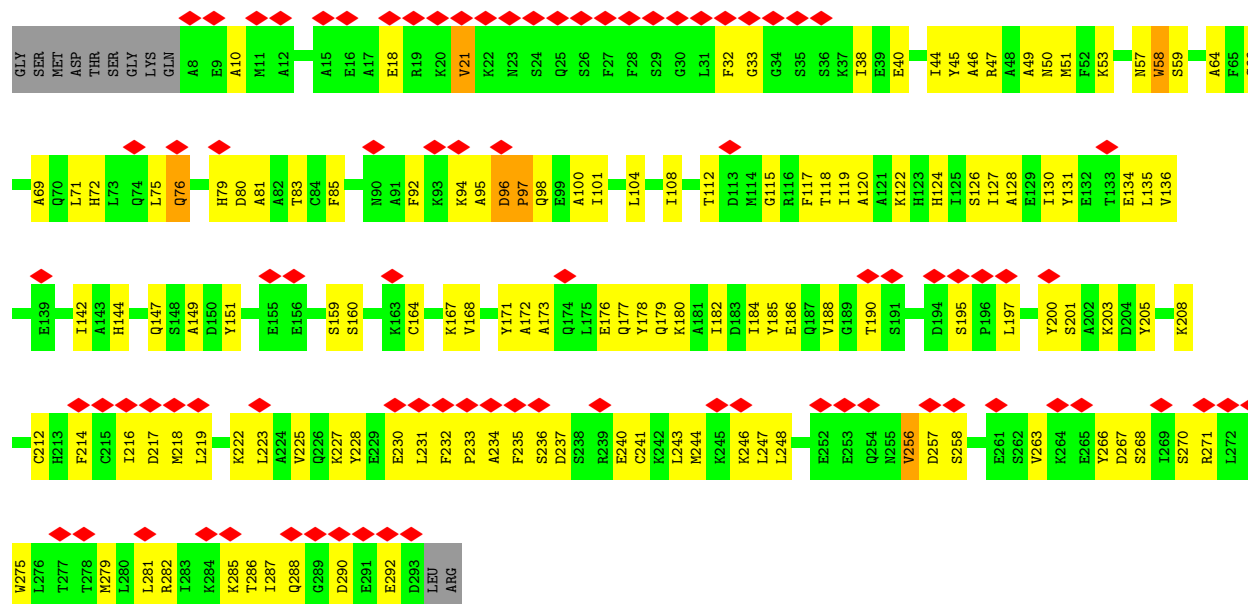


- Molecule 2: Alpha-soluble NSF attachment protein






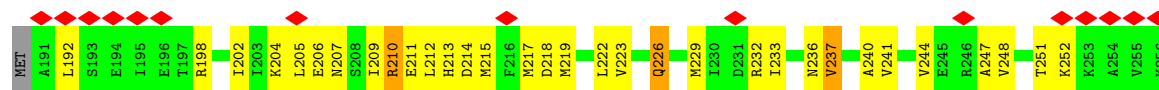
• Molecule 2: Alpha-soluble NSF attachment protein



• Molecule 3: Vesicle-associated membrane protein 2

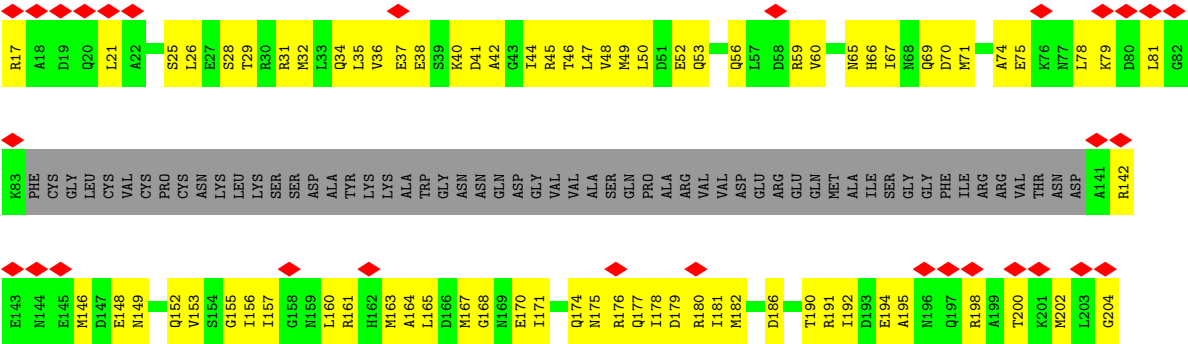


• Molecule 4: Syntaxin-1A



• Molecule 5: Synaptosomal-associated protein 25





4 Experimental information

Property	Value	Source
EM reconstruction method	SINGLE PARTICLE	Depositor
Imposed symmetry	POINT, C1	Depositor
Number of particles used	29717	Depositor
Resolution determination method	FSC 0.143 CUT-OFF	Depositor
CTF correction method	Each particle	Depositor
Microscope	FEI POLARA 300	Depositor
Voltage (kV)	300	Depositor
Electron dose ($e^-/\text{\AA}^2$)	44	Depositor
Minimum defocus (nm)	-1800	Depositor
Maximum defocus (nm)	-2800	Depositor
Magnification	31000	Depositor
Image detector	GATAN K2 (4k x 4k)	Depositor
Maximum map value	12.118	Depositor
Minimum map value	-4.498	Depositor
Average map value	0.000	Depositor
Map value standard deviation	1.000	Depositor
Recommended contour level	5.0	Depositor
Map size (\AA)	311.1936, 311.1936, 311.1936	wwPDB
Map dimensions	128, 128, 128	wwPDB
Map angles ($^\circ$)	90.0, 90.0, 90.0	wwPDB
Pixel spacing (\AA)	2.4312, 2.4312, 2.4312	Depositor

5 Model quality

5.1 Standard geometry

The Z score for a bond length (or angle) is the number of standard deviations the observed value is removed from the expected value. A bond length (or angle) with $|Z| > 5$ is considered an outlier worth inspection. RMSZ is the root-mean-square of all Z scores of the bond lengths (or angles).

Mol	Chain	Bond lengths		Bond angles	
		RMSZ	# Z >5	RMSZ	# Z >5
1	A	0.46	1/5124 (0.0%)	0.85	13/6935 (0.2%)
1	B	0.41	1/5113 (0.0%)	0.77	7/6915 (0.1%)
1	C	0.39	0/5115	0.75	6/6922 (0.1%)
1	D	0.43	0/5069	0.77	8/6864 (0.1%)
1	E	0.44	0/5088	0.83	14/6881 (0.2%)
1	F	0.44	1/5001 (0.0%)	0.81	14/6760 (0.2%)
2	G	0.36	0/2295	0.65	0/3086
2	H	0.36	0/2295	0.62	2/3086 (0.1%)
2	I	0.35	0/2291	0.61	0/3082
2	J	0.35	0/2295	0.62	1/3086 (0.0%)
3	K	0.24	0/496	0.41	0/664
4	L	0.24	0/541	0.43	0/723
5	M	0.22	0/1038	0.41	0/1381
All	All	0.41	3/41761 (0.0%)	0.75	65/56385 (0.1%)

Chiral center outliers are detected by calculating the chiral volume of a chiral center and verifying if the center is modelled as a planar moiety or with the opposite hand. A planarity outlier is detected by checking planarity of atoms in a peptide group, atoms in a mainchain group or atoms of a sidechain that are expected to be planar.

Mol	Chain	#Chirality outliers	#Planarity outliers
1	A	0	1
1	B	0	1
1	E	0	1
1	F	0	1
All	All	0	4

All (3) bond length outliers are listed below:

Mol	Chain	Res	Type	Atoms	Z	Observed(Å)	Ideal(Å)
1	A	320	SER	CB-OG	-6.72	1.33	1.42
1	B	708	LYS	CE-NZ	5.60	1.63	1.49
1	F	545	PRO	N-CD	5.21	1.55	1.47

All (65) bond angle outliers are listed below:

Mol	Chain	Res	Type	Atoms	Z	Observed(°)	Ideal(°)
1	B	708	LYS	CD-CE-NZ	14.61	145.29	111.70
1	F	518	LEU	CB-CG-CD1	-10.49	93.17	111.00
1	A	597	LEU	CB-CG-CD2	-10.05	93.91	111.00
1	F	397	LEU	CA-CB-CG	9.14	136.32	115.30
1	C	322	LEU	CA-CB-CG	8.22	134.21	115.30
1	D	713	LEU	CB-CG-CD2	-8.18	97.09	111.00
1	D	504	MET	C-N-CA	-7.93	101.87	121.70
1	F	305	LEU	CA-CB-CG	7.29	132.07	115.30
1	E	629	LEU	CB-CG-CD1	-7.20	98.77	111.00
1	A	552	LEU	CA-CB-CG	7.06	131.54	115.30
1	E	549	LYS	CB-CG-CD	7.04	129.90	111.60
2	J	96	ASP	CB-CG-OD1	6.96	124.56	118.30
1	E	305	LEU	CA-CB-CG	6.83	131.01	115.30
1	B	305	LEU	CA-CB-CG	6.83	131.00	115.30
1	A	261	PRO	C-N-CD	-6.54	106.22	120.60
1	E	652	LEU	CB-CG-CD2	-6.50	99.94	111.00
1	A	322	LEU	CA-CB-CG	6.35	129.91	115.30
1	C	677	LEU	CA-CB-CG	6.34	129.87	115.30
1	F	609	LEU	CB-CG-CD2	-6.30	100.29	111.00
1	D	627	LEU	CB-CG-CD2	-6.18	100.48	111.00
1	B	395	ILE	CG1-CB-CG2	-6.15	97.88	111.40
1	D	609	LEU	CA-CB-CG	6.10	129.33	115.30
1	E	552	LEU	CA-CB-CG	6.04	129.18	115.30
1	F	536	LEU	CA-CB-CG	5.99	129.08	115.30
1	A	305	LEU	CA-CB-CG	5.94	128.97	115.30
1	C	387	GLY	N-CA-C	-5.92	98.31	113.10
1	E	549	LYS	CG-CD-CE	-5.83	94.41	111.90
1	B	658	LEU	CB-CG-CD1	-5.82	101.10	111.00
1	D	643	ILE	CB-CA-C	-5.81	99.97	111.60
1	E	438	GLY	N-CA-C	5.81	127.62	113.10
1	A	665	ILE	CG1-CB-CG2	-5.80	98.65	111.40
1	F	640	LEU	CA-CB-CG	5.76	128.55	115.30
1	F	457	ILE	CG1-CB-CG2	-5.75	98.76	111.40
1	F	544	PRO	C-N-CD	5.75	140.47	128.40
1	D	416	GLY	N-CA-C	-5.74	98.76	113.10
1	D	643	ILE	CG1-CB-CG2	-5.73	98.79	111.40
1	D	404	LEU	CA-CB-CG	5.72	128.46	115.30
1	F	656	GLU	CA-CB-CG	5.67	125.87	113.40
1	C	677	LEU	CB-CG-CD2	-5.59	101.50	111.00
2	H	219	LEU	CA-CB-CG	5.59	128.15	115.30
1	A	641	LEU	CA-CB-CG	5.54	128.04	115.30
1	A	236	ALA	N-CA-C	-5.51	96.11	111.00

Continued on next page...

Continued from previous page...

Mol	Chain	Res	Type	Atoms	Z	Observed(°)	Ideal(°)
1	B	541	LEU	CA-CB-CG	5.51	127.97	115.30
1	F	407	LEU	CA-CB-CG	5.48	127.91	115.30
1	A	525	VAL	CG1-CB-CG2	5.45	119.62	110.90
1	F	574	ILE	CG1-CB-CG2	-5.41	99.51	111.40
1	A	355	LEU	CA-CB-CG	5.38	127.67	115.30
1	E	655	MET	CA-CB-CG	5.38	122.44	113.30
1	F	597	LEU	CA-CB-CG	5.35	127.61	115.30
1	A	441	LEU	CB-CG-CD2	-5.35	101.91	111.00
1	C	316	LEU	CB-CG-CD1	5.35	120.09	111.00
1	E	549	LYS	CA-CB-CG	-5.31	101.71	113.40
1	E	397	LEU	CA-CB-CG	5.26	127.41	115.30
1	E	231	PHE	N-CA-C	-5.22	96.91	111.00
1	E	652	LEU	CA-CB-CG	5.21	127.27	115.30
1	C	640	LEU	CA-CB-CG	5.19	127.23	115.30
1	A	319	ASN	N-CA-C	-5.17	97.05	111.00
1	F	525	VAL	CG1-CB-CG2	5.17	119.17	110.90
2	H	292	GLU	C-N-CA	-5.15	108.81	121.70
1	E	676	LEU	CA-CB-CG	5.15	127.15	115.30
1	A	398	PRO	CA-N-CD	-5.13	104.32	111.50
1	B	658	LEU	CA-CB-CG	5.09	127.00	115.30
1	B	543	GLY	N-CA-C	-5.07	100.43	113.10
1	E	522	GLU	CA-CB-CG	5.07	124.55	113.40
1	F	397	LEU	C-N-CD	5.05	139.00	128.40

There are no chirality outliers.

All (4) planarity outliers are listed below:

Mol	Chain	Res	Type	Group
1	A	241	PRO	Peptide
1	B	438	GLY	Peptide
1	E	438	GLY	Peptide
1	F	438	GLY	Peptide

5.2 Too-close contacts ⓘ

In the following table, the Non-H and H(model) columns list the number of non-hydrogen atoms and hydrogen atoms in the chain respectively. The H(added) column lists the number of hydrogen atoms added and optimized by MolProbity. The Clashes column lists the number of clashes within the asymmetric unit, whereas Symm-Clashes lists symmetry-related clashes.

Mol	Chain	Non-H	H(model)	H(added)	Clashes	Symm-Clashes
1	A	5048	0	4974	346	0
1	B	5037	0	4996	313	0
1	C	5039	0	4965	309	0
1	D	4994	0	4923	331	0
1	E	5012	0	4954	336	0
1	F	4926	0	4896	311	0
2	G	2255	0	2199	142	0
2	H	2255	0	2199	113	0
2	I	2251	0	2188	117	0
2	J	2255	0	2199	125	0
3	K	493	0	491	61	0
4	L	536	0	527	58	0
5	M	1038	0	1011	117	0
All	All	41139	0	40522	2385	0

The all-atom clashscore is defined as the number of clashes found per 1000 atoms (including hydrogen atoms). The all-atom clashscore for this structure is 29.

All (2385) close contacts within the same asymmetric unit are listed below, sorted by their clash magnitude.

Atom-1	Atom-2	Interatomic distance (Å)	Clash overlap (Å)
1:F:263:GLY:HA3	1:F:437:SER:HB2	1.29	1.14
1:A:549:LYS:NZ	1:A:647:SER:OG	1.93	1.01
2:H:271:ARG:HH11	2:I:234:ALA:HB2	1.28	0.98
2:I:200:TYR:HB3	5:M:161:ARG:HD2	1.43	0.97
2:H:219:LEU:HB2	2:H:222:LYS:HB3	1.46	0.97
2:J:219:LEU:HB2	2:J:222:LYS:HB3	1.48	0.96
1:E:528:THR:HG22	1:E:537:VAL:HG21	1.49	0.94
1:C:327:PHE:HB3	1:C:330:ILE:HD11	1.44	0.94
1:D:509:LYS:HG2	1:D:515:THR:HG23	1.49	0.94
1:E:720:MET:HG3	1:E:728:LYS:HE3	1.49	0.94
1:D:406:ILE:HG22	1:D:441:LEU:HD22	1.50	0.93
1:A:490:PRO:HA	1:A:491:ALA:HB3	1.49	0.93
3:K:39:VAL:HG22	5:M:157:ILE:HG12	1.50	0.92
2:J:228:TYR:OH	2:J:237:ASP:OD1	1.88	0.92
1:C:386:PRO:HA	1:C:390:GLU:HA	1.52	0.91
1:C:407:LEU:HD11	1:C:426:ILE:HG23	1.50	0.91
1:B:649:LYS:HE3	1:B:658:LEU:HD11	1.53	0.91
1:C:724:TYR:HD2	1:C:727:ARG:HH21	1.19	0.91
1:B:256:ILE:HG13	1:B:370:ILE:HG22	1.53	0.90
1:A:331:ASP:HA	1:A:379:ILE:HD11	1.53	0.89
1:C:618:PHE:HE2	1:D:614:ILE:HD11	1.38	0.89

Continued on next page...

Continued from previous page...

Atom-1	Atom-2	Interatomic distance (Å)	Clash overlap (Å)
1:E:585:MET:HG3	1:E:589:PHE:CZ	2.08	0.89
1:C:497:GLU:O	1:C:499:TYR:N	2.06	0.89
1:E:596:GLN:HA	1:E:638:ARG:HG2	1.52	0.89
1:F:386:PRO:HA	1:F:390:GLU:HA	1.54	0.89
1:A:569:SER:OG	1:A:571:ASP:OD1	1.89	0.89
1:B:490:PRO:HA	1:B:491:ALA:HB3	1.55	0.89
1:E:240:PHE:HZ	1:F:456:HIS:HB2	1.35	0.88
1:F:256:ILE:HG13	1:F:370:ILE:HG22	1.53	0.88
1:B:240:PHE:HD2	1:B:244:ILE:HG21	1.34	0.88
1:A:264:CYS:SG	1:A:265:GLY:N	2.46	0.88
1:A:685:ASN:OD1	1:F:533:ARG:NH1	2.07	0.87
2:G:219:LEU:HB2	2:G:222:LYS:HB3	1.56	0.87
1:A:449:GLN:NE2	1:F:248:MET:O	2.08	0.87
1:E:256:ILE:HG13	1:E:370:ILE:HG22	1.56	0.87
3:K:52:LYS:HB3	5:M:171:ILE:HG21	1.53	0.87
1:A:295:VAL:HB	1:B:294:TYR:HB2	1.55	0.87
1:C:313:GLN:O	1:C:317:GLY:N	2.07	0.87
2:G:231:LEU:HB3	2:J:271:ARG:HG3	1.56	0.87
2:H:213:HIS:HE1	2:H:221:ALA:HB2	1.38	0.86
1:A:503:ILE:HG23	1:A:506:GLY:HA2	1.57	0.86
2:G:271:ARG:HH22	2:H:234:ALA:HB2	1.40	0.86
1:E:686:PHE:HE1	1:E:714:ILE:HG23	1.41	0.86
2:G:38:ILE:HD11	2:G:71:LEU:HB3	1.57	0.86
1:A:353:GLN:HA	1:B:288:PRO:HG3	1.58	0.85
1:F:263:GLY:HA3	1:F:437:SER:CB	2.07	0.85
1:F:521:GLY:HA2	1:F:524:LEU:HD12	1.55	0.85
1:B:407:LEU:HD11	1:B:426:ILE:HG23	1.58	0.85
1:B:526:GLN:HE21	1:C:719:GLN:HB3	1.40	0.84
1:C:240:PHE:HD2	1:C:244:ILE:HG21	1.42	0.84
1:F:240:PHE:HD2	1:F:244:ILE:HG21	1.43	0.84
1:B:541:LEU:HD11	1:B:549:LYS:HA	1.57	0.84
1:D:256:ILE:HG13	1:D:370:ILE:HG22	1.59	0.84
2:H:119:ILE:HD12	2:H:122:LYS:HB2	1.59	0.84
1:B:566:LYS:HD2	1:B:588:ILE:HG23	1.59	0.83
5:M:49:MET:HB3	5:M:53:GLN:HE21	1.43	0.83
1:D:606:GLU:HA	1:D:609:LEU:HG	1.59	0.83
1:F:10:ARG:HG3	1:F:67:ARG:HH22	1.44	0.83
1:C:627:LEU:HD12	1:D:607:ARG:HH12	1.41	0.83
1:E:624:GLN:NE2	1:F:610:ASP:OD1	2.11	0.83
1:A:686:PHE:HE2	1:A:714:ILE:HG12	1.44	0.82
2:G:268:SER:HA	2:H:233:PRO:HG3	1.61	0.82

Continued on next page...

Continued from previous page...

Atom-1	Atom-2	Interatomic distance (Å)	Clash overlap (Å)
1:F:545:PRO:HA	1:F:547:SER:H	1.44	0.82
1:E:589:PHE:CZ	1:E:629:LEU:HD11	2.15	0.82
1:E:603:ASP:OD2	1:E:645:THR:OG1	1.97	0.82
1:E:240:PHE:HD2	1:E:244:ILE:HG21	1.45	0.82
1:E:386:PRO:HA	1:E:390:GLU:HA	1.61	0.82
5:M:50:LEU:HB3	5:M:170:GLU:HG2	1.63	0.81
1:B:386:PRO:HA	1:B:390:GLU:HA	1.60	0.81
2:I:235:PHE:CE1	3:K:34:GLN:HA	2.15	0.81
1:E:527:GLN:O	1:E:531:SER:OG	1.99	0.81
1:E:593:TYR:O	1:E:638:ARG:NH1	2.13	0.81
1:A:497:GLU:O	1:A:499:TYR:N	2.14	0.81
1:A:502:TYR:HE2	1:A:567:ILE:HG21	1.46	0.81
1:F:536:LEU:HD11	1:F:634:PRO:HD3	1.61	0.81
1:F:570:PRO:HG2	1:F:604:ASP:HB2	1.61	0.81
1:F:327:PHE:HB2	1:F:330:ILE:HG22	1.60	0.81
1:A:542:GLU:HG2	1:A:649:LYS:HD2	1.63	0.80
1:A:705:ILE:HD13	1:A:710:LEU:HD12	1.62	0.80
1:C:490:PRO:HA	1:C:491:ALA:HB3	1.60	0.80
1:D:386:PRO:HA	1:D:390:GLU:HA	1.64	0.80
1:A:624:GLN:HG3	1:B:610:ASP:HB2	1.62	0.80
1:A:305:LEU:HD23	1:A:325:ILE:HG21	1.64	0.80
1:E:587:LYS:NZ	1:E:587:LYS:O	2.13	0.80
1:F:240:PHE:CD2	1:F:244:ILE:HG21	2.16	0.79
1:D:510:TRP:HE3	1:D:675:GLN:HG2	1.45	0.79
2:G:235:PHE:CG	5:M:31:ARG:HG2	2.17	0.79
1:E:653:GLN:HA	1:E:658:LEU:HB2	1.63	0.79
2:H:38:ILE:HD11	2:H:71:LEU:HB3	1.63	0.79
1:E:528:THR:HG21	1:E:641:LEU:HD23	1.64	0.79
1:A:309:ALA:HB1	1:A:367:ILE:HG21	1.64	0.79
1:D:312:GLU:OE1	1:D:323:HIS:ND1	2.15	0.79
1:E:625:ALA:HA	1:F:574:ILE:HD11	1.64	0.79
1:B:656:GLU:OE1	1:C:648:ARG:NH2	2.16	0.79
3:K:43:VAL:HA	4:L:212:LEU:HD13	1.65	0.79
1:C:540:LEU:HB3	1:C:664:THR:HG22	1.63	0.79
1:C:618:PHE:CE2	1:D:614:ILE:HD11	2.18	0.79
1:E:490:PRO:HA	1:E:491:ALA:HB3	1.62	0.79
1:F:564:PHE:O	1:F:598:SER:OG	2.00	0.79
1:E:407:LEU:HD11	1:E:426:ILE:HG23	1.64	0.78
1:E:606:GLU:OE2	1:E:646:THR:OG1	1.99	0.78
1:F:569:SER:OG	1:F:571:ASP:OD2	2.01	0.78
1:B:581:LYS:NZ	1:B:608:LEU:O	2.16	0.78

Continued on next page...

Continued from previous page...

Atom-1	Atom-2	Interatomic distance (Å)	Clash overlap (Å)
1:D:518:LEU:HD21	1:D:552:LEU:HD22	1.64	0.78
1:E:73:SER:HA	2:G:218:MET:SD	2.24	0.77
2:G:216:ILE:HD13	2:G:220:ASN:HB3	1.65	0.77
1:D:240:PHE:HD2	1:D:244:ILE:HG21	1.47	0.77
1:A:398:PRO:HG3	1:A:436:PHE:O	1.83	0.77
1:B:648:ARG:NH1	1:B:651:VAL:HG22	1.99	0.77
1:E:686:PHE:HB3	1:E:690:GLU:HB2	1.65	0.77
1:F:539:VAL:HB	1:F:643:ILE:HG12	1.65	0.77
2:G:158:ASN:O	2:G:162:ASN:ND2	2.17	0.77
2:I:203:LYS:HE2	5:M:161:ARG:HH12	1.48	0.77
1:D:399:ASP:O	1:D:403:ARG:N	2.17	0.76
1:B:300:ALA:O	1:B:304:LYS:HG2	1.85	0.76
1:C:236:ALA:HB1	1:D:453:MET:HB3	1.67	0.76
1:C:496:GLN:O	1:C:498:ASP:N	2.19	0.76
1:C:544:PRO:O	1:C:547:SER:OG	2.03	0.76
1:E:618:PHE:HZ	1:F:612:VAL:HG11	1.49	0.76
1:B:311:GLU:OE1	1:B:314:ARG:NE	2.15	0.76
1:E:196:ILE:HD13	1:E:196:ILE:H	1.51	0.76
1:E:300:ALA:O	1:E:304:LYS:HG2	1.86	0.76
1:E:652:LEU:HD23	1:E:657:MET:HB3	1.68	0.75
1:A:196:ILE:HG22	1:A:319:ASN:ND2	2.01	0.75
1:C:718:LEU:O	1:C:725:ARG:NH1	2.19	0.75
1:D:711:LEU:HA	1:D:714:ILE:HD12	1.68	0.75
1:A:557:ALA:O	1:A:560:SER:OG	2.03	0.75
1:C:256:ILE:HG13	1:C:370:ILE:HG22	1.67	0.75
1:F:300:ALA:O	1:F:304:LYS:HG2	1.87	0.75
1:D:527:GLN:HE21	1:E:715:GLU:HG3	1.52	0.74
1:B:624:GLN:NE2	1:C:610:ASP:O	2.20	0.74
1:D:240:PHE:HB3	1:D:244:ILE:HD13	1.68	0.74
1:D:510:TRP:CD2	1:D:670:ILE:HG22	2.21	0.74
1:C:18:LEU:HD13	1:C:139:SER:HB2	1.68	0.74
1:F:437:SER:OG	1:F:440:GLU:HG2	1.87	0.74
1:A:672:THR:OG1	1:A:675:GLN:OE1	2.05	0.74
1:B:540:LEU:HD23	1:B:661:PHE:CD1	2.23	0.74
1:C:687:LYS:N	1:C:690:GLU:OE2	2.20	0.74
1:D:543:GLY:H	1:D:549:LYS:HD3	1.52	0.74
1:E:246:GLU:O	1:F:413:ARG:NH1	2.19	0.74
1:E:624:GLN:HG3	1:F:610:ASP:OD2	1.86	0.74
2:G:268:SER:HA	2:H:233:PRO:CG	2.18	0.74
1:A:564:PHE:CE1	1:A:566:LYS:HB2	2.22	0.74
1:D:573:MET:SD	1:D:581:LYS:HD3	2.28	0.74

Continued on next page...

Continued from previous page...

Atom-1	Atom-2	Interatomic distance (Å)	Clash overlap (Å)
1:F:613:PRO:HD3	1:F:648:ARG:HH12	1.52	0.74
1:A:262:PRO:HG2	1:A:374:ASN:OD1	1.87	0.73
2:G:128:ALA:HB2	2:G:144:HIS:HB2	1.69	0.73
1:B:627:LEU:HD21	1:B:657:MET:HG3	1.70	0.73
1:B:713:LEU:HD22	1:B:732:LEU:HB3	1.70	0.73
1:D:301:ASN:HA	1:D:304:LYS:HD3	1.69	0.73
1:E:585:MET:HA	1:E:588:ILE:HD12	1.68	0.73
1:C:596:GLN:HA	1:C:638:ARG:HD3	1.69	0.73
1:D:358:ILE:HD12	1:D:388:ARG:HB3	1.71	0.73
1:D:545:PRO:HD3	1:D:647:SER:OG	1.88	0.73
1:B:67:ARG:HH11	2:I:218:MET:HG2	1.54	0.73
1:A:285:VAL:HG13	1:A:326:ILE:HD11	1.70	0.73
1:E:240:PHE:CZ	1:F:456:HIS:HB2	2.23	0.72
1:E:240:PHE:HZ	1:F:456:HIS:CB	2.01	0.72
1:E:624:GLN:HA	1:E:624:GLN:OE1	1.89	0.72
5:M:177:GLN:HA	5:M:180:ARG:NH1	2.04	0.72
1:C:691:ARG:HA	1:C:694:ILE:HD12	1.71	0.72
1:A:423:ASP:HB2	1:A:480:PHE:CB	2.19	0.72
1:B:12:PRO:HG2	1:B:23:VAL:HG11	1.72	0.72
1:F:194:ASN:ND2	1:F:312:GLU:HG2	2.05	0.72
1:F:565:ILE:HG23	1:F:599:CYS:HB3	1.71	0.72
1:A:713:LEU:HD21	1:A:732:LEU:HB3	1.69	0.72
1:E:549:LYS:HA	1:E:552:LEU:HD12	1.71	0.72
1:F:264:CYS:SG	1:F:395:ILE:HG22	2.29	0.72
1:F:311:GLU:OE1	1:F:314:ARG:NE	2.21	0.72
1:F:517:VAL:HG13	1:F:665:ILE:HG21	1.69	0.72
2:G:228:TYR:OH	2:G:237:ASP:OD1	2.07	0.72
1:E:706:GLY:O	1:E:710:LEU:N	2.19	0.72
1:B:240:PHE:CD2	1:B:244:ILE:HG21	2.23	0.72
1:E:586:LYS:NZ	1:F:574:ILE:O	2.21	0.72
1:A:326:ILE:HG22	1:A:370:ILE:HG12	1.71	0.71
1:A:456:HIS:HB2	1:F:240:PHE:CZ	2.26	0.71
2:J:246:LYS:NZ	2:J:258:SER:OG	2.22	0.71
1:C:513:PRO:O	1:C:516:ARG:HG2	1.90	0.71
1:C:564:PHE:O	1:C:598:SER:OG	2.08	0.71
1:E:307:ALA:O	1:E:311:GLU:HG2	1.90	0.71
1:F:721:ASP:HB2	1:F:724:TYR:HD1	1.54	0.71
1:C:676:LEU:HD12	1:C:705:ILE:HG21	1.71	0.71
1:D:73:SER:OG	2:J:217:ASP:OD1	2.08	0.71
1:E:620:ASN:O	1:E:624:GLN:HG2	1.89	0.71
3:K:59:LYS:HB3	5:M:178:ILE:HG21	1.71	0.71

Continued on next page...

Continued from previous page...

Atom-1	Atom-2	Interatomic distance (Å)	Clash overlap (Å)
1:D:627:LEU:HD21	1:D:657:MET:HG3	1.71	0.71
1:F:10:ARG:HG3	1:F:67:ARG:NH2	2.04	0.71
1:C:331:ASP:HA	1:C:379:ILE:HD11	1.72	0.71
1:E:628:VAL:HB	1:F:574:ILE:HD12	1.72	0.71
1:F:525:VAL:HG13	1:F:562:PHE:CE1	2.25	0.71
1:C:576:PHE:HB2	1:C:581:LYS:HE3	1.72	0.71
2:G:207:PHE:HB2	2:G:240:GLU:HG2	1.71	0.71
3:K:50:VAL:O	3:K:54:LEU:HD23	1.90	0.71
1:D:513:PRO:HA	1:D:516:ARG:HG2	1.71	0.71
1:E:327:PHE:HB2	1:E:330:ILE:HG22	1.73	0.71
1:F:125:PHE:HA	1:F:128:GLN:NE2	2.05	0.70
1:B:74:ILE:H	2:I:218:MET:HE3	1.56	0.70
1:E:437:SER:O	1:E:440:GLU:HB2	1.91	0.70
1:D:125:PHE:HA	1:D:128:GLN:NE2	2.06	0.70
1:E:526:GLN:NE2	1:F:719:GLN:O	2.23	0.70
1:F:317:GLY:O	1:F:318:ALA:CB	2.39	0.70
1:F:549:LYS:HE2	1:F:645:THR:HB	1.72	0.70
1:B:533:ARG:HG3	1:B:534:THR:H	1.57	0.70
1:D:64:LEU:HB3	1:D:65:PRO:HD3	1.74	0.70
1:E:240:PHE:CD2	1:E:244:ILE:HG21	2.25	0.70
1:A:236:ALA:HB1	1:B:453:MET:HB3	1.74	0.70
1:A:549:LYS:HE3	1:A:646:THR:C	2.12	0.70
1:C:695:ALA:HB1	1:C:699:LYS:HE3	1.74	0.70
1:F:263:GLY:CA	1:F:437:SER:HB2	2.18	0.70
1:F:606:GLU:OE1	1:F:606:GLU:N	2.22	0.70
2:G:235:PHE:CD1	5:M:31:ARG:HG2	2.27	0.69
1:D:240:PHE:CD2	1:D:244:ILE:HG21	2.26	0.69
5:M:179:ASP:HA	5:M:182:MET:HE3	1.74	0.69
1:A:113:ASP:OD2	1:A:316:LEU:HD21	1.92	0.69
2:I:201:SER:HB3	5:M:165:LEU:HD13	1.72	0.69
1:F:695:ALA:HB1	1:F:699:LYS:HE3	1.75	0.69
1:C:318:ALA:O	1:C:319:ASN:ND2	2.26	0.69
1:A:316:LEU:O	1:A:320:SER:OG	2.10	0.69
1:B:18:LEU:HD13	1:B:139:SER:HB3	1.74	0.69
1:B:526:GLN:NE2	1:C:719:GLN:HB3	2.07	0.69
1:C:125:PHE:HA	1:C:128:GLN:NE2	2.07	0.69
1:D:632:LYS:HZ1	1:E:571:ASP:HB3	1.57	0.69
2:G:72:HIS:HE1	2:G:80:ASP:HB2	1.58	0.69
1:A:351:VAL:O	1:A:355:LEU:HG	1.92	0.69
1:A:353:GLN:HA	1:B:288:PRO:CG	2.21	0.69
1:D:510:TRP:CE3	1:D:670:ILE:HG22	2.27	0.69

Continued on next page...

Continued from previous page...

Atom-1	Atom-2	Interatomic distance (Å)	Clash overlap (Å)
1:F:187:LYS:HB2	1:F:191:SER:HB3	1.72	0.69
1:E:326:ILE:HG22	1:E:370:ILE:HG13	1.75	0.69
1:E:625:ALA:O	1:E:629:LEU:HG	1.92	0.69
1:F:303:ARG:HG3	1:F:357:LYS:HE2	1.74	0.69
2:G:108:ILE:HD11	2:G:127:ILE:HG13	1.73	0.69
1:A:677:LEU:HD21	1:A:695:ALA:HA	1.73	0.68
1:B:538:SER:HB3	1:B:661:PHE:CD2	2.27	0.68
1:A:50:ARG:NH1	2:H:293:ASP:O	2.26	0.68
1:E:510:TRP:CZ3	1:E:670:ILE:HG13	2.28	0.68
1:E:563:PRO:HG2	1:E:595:SER:OG	1.94	0.68
1:F:397:LEU:HB3	1:F:398:PRO:CD	2.22	0.68
2:I:101:ILE:HG21	2:I:135:LEU:HD11	1.74	0.68
1:C:64:LEU:HA	1:C:67:ARG:HE	1.58	0.68
1:D:528:THR:OG1	1:D:537:VAL:HG21	1.94	0.68
2:H:235:PHE:HD1	4:L:204:LYS:HG3	1.58	0.68
1:A:125:PHE:HA	1:A:128:GLN:NE2	2.08	0.68
1:C:624:GLN:NE2	1:D:610:ASP:HB2	2.09	0.68
1:A:610:ASP:OD1	1:F:620:ASN:ND2	2.26	0.68
1:D:686:PHE:HE1	1:D:714:ILE:HG23	1.59	0.68
1:B:303:ARG:HG3	1:B:357:LYS:HE2	1.74	0.68
1:E:586:LYS:HA	1:E:589:PHE:CD2	2.28	0.68
1:F:538:SER:HB3	1:F:662:SER:H	1.57	0.68
1:A:50:ARG:CZ	2:H:293:ASP:OD1	2.42	0.67
3:K:39:VAL:HG11	4:L:209:ILE:HG12	1.74	0.67
1:A:627:LEU:HD13	1:B:607:ARG:HH12	1.58	0.67
1:A:683:LEU:HB3	1:A:685:ASN:ND2	2.08	0.67
1:B:528:THR:O	1:B:639:LYS:HD2	1.93	0.67
1:D:326:ILE:HG22	1:D:370:ILE:HG13	1.75	0.67
1:D:620:ASN:O	1:D:624:GLN:HG2	1.93	0.67
1:A:553:ALA:HA	1:A:556:ILE:HD12	1.77	0.67
1:A:602:VAL:HG12	1:A:605:ILE:HG12	1.76	0.67
1:C:386:PRO:HD2	1:D:440:GLU:OE1	1.94	0.67
1:E:106:ASN:HB3	1:E:143:LYS:NZ	2.09	0.67
2:G:243:LEU:HD13	2:G:266:TYR:HB2	1.75	0.67
2:H:72:HIS:HE1	2:H:80:ASP:HB2	1.59	0.67
2:J:149:ALA:HB2	2:J:164:CYS:HB2	1.77	0.67
1:A:607:ARG:HD3	1:F:624:GLN:HE22	1.60	0.67
1:B:245:VAL:O	1:B:249:GLY:N	2.27	0.67
1:C:611:TYR:CE1	1:C:616:PRO:HB2	2.29	0.67
1:D:12:PRO:HG2	1:D:23:VAL:HG11	1.74	0.67
3:K:50:VAL:O	3:K:53:VAL:HG12	1.94	0.67

Continued on next page...

Continued from previous page...

Atom-1	Atom-2	Interatomic distance (Å)	Clash overlap (Å)
1:C:630:LEU:HD11	1:C:661:PHE:CE1	2.30	0.67
1:C:690:GLU:HB2	1:C:726:VAL:HG21	1.76	0.67
1:E:508:ILE:HB	1:E:682:LEU:HD13	1.76	0.67
1:B:546:HIS:O	1:B:547:SER:OG	2.13	0.67
1:F:634:PRO:HB2	1:F:638:ARG:HG3	1.77	0.67
2:G:231:LEU:HB2	2:G:234:ALA:HB3	1.76	0.67
1:A:12:PRO:HG2	1:A:23:VAL:HG11	1.77	0.67
1:D:632:LYS:NZ	1:E:571:ASP:HB3	2.10	0.67
1:E:553:ALA:HA	1:E:556:ILE:HD12	1.76	0.67
1:F:258:LEU:HB3	1:F:395:ILE:HD11	1.75	0.67
1:D:527:GLN:HE22	1:E:715:GLU:C	1.98	0.67
1:E:64:LEU:N	1:E:67:ARG:HH21	1.93	0.67
1:A:313:GLN:NE2	1:A:365:ASN:O	2.28	0.67
1:C:358:ILE:CB	1:C:388:ARG:HG3	2.25	0.67
1:E:686:PHE:CE1	1:E:714:ILE:HG23	2.28	0.67
2:I:124:HIS:HE1	2:I:147:GLN:HB3	1.60	0.67
1:D:544:PRO:O	1:D:547:SER:HB3	1.95	0.66
1:A:508:ILE:HB	1:A:682:LEU:HD22	1.76	0.66
1:C:285:VAL:HG13	1:C:326:ILE:HD11	1.76	0.66
1:D:319:ASN:HB3	1:D:320:SER:HB2	1.77	0.66
1:E:604:ASP:HB3	1:E:607:ARG:HB3	1.78	0.66
1:F:245:VAL:O	1:F:249:GLY:N	2.29	0.66
1:B:64:LEU:HB3	1:B:65:PRO:HD3	1.77	0.66
1:D:533:ARG:HD2	1:E:505:ASN:ND2	2.10	0.66
2:G:233:PRO:HB3	2:J:268:SER:O	1.94	0.66
4:L:237:VAL:HG21	5:M:60:VAL:HG13	1.76	0.66
1:D:513:PRO:HB3	1:D:516:ARG:HE	1.59	0.66
1:D:695:ALA:HB1	1:D:699:LYS:HE3	1.78	0.66
2:H:38:ILE:HG23	2:H:75:LEU:HD12	1.76	0.66
1:B:307:ALA:O	1:B:311:GLU:HG2	1.94	0.66
1:B:449:GLN:O	1:B:453:MET:HG2	1.95	0.66
1:D:605:ILE:HD11	1:D:644:GLY:HA3	1.78	0.66
1:B:73:SER:O	1:B:76:GLN:HG2	1.96	0.66
1:E:64:LEU:HB3	1:E:65:PRO:HD3	1.78	0.66
1:F:224:ASP:O	1:F:228:SER:HB2	1.95	0.66
1:A:653:GLN:NE2	1:A:653:GLN:O	2.29	0.66
1:C:616:PRO:HG2	1:D:614:ILE:HD13	1.77	0.66
1:B:125:PHE:HA	1:B:128:GLN:NE2	2.10	0.66
1:B:326:ILE:HG22	1:B:370:ILE:HG13	1.77	0.66
1:C:48:THR:HG21	1:C:128:GLN:HG2	1.78	0.66
1:C:618:PHE:HZ	1:D:612:VAL:HG11	1.61	0.66

Continued on next page...

Continued from previous page...

Atom-1	Atom-2	Interatomic distance (Å)	Clash overlap (Å)
1:D:245:VAL:O	1:D:249:GLY:N	2.29	0.66
2:J:201:SER:HB2	5:M:44:ILE:HD13	1.78	0.66
1:A:628:VAL:HG11	1:B:571:ASP:HA	1.78	0.66
1:F:518:LEU:H	1:F:518:LEU:HD12	1.61	0.66
1:E:681:GLU:HA	1:E:691:ARG:HE	1.59	0.65
4:L:202:ILE:HD12	5:M:25:SER:HB3	1.78	0.65
1:D:230:ILE:HD11	1:D:256:ILE:HD13	1.78	0.65
1:E:670:ILE:HG22	1:E:672:THR:H	1.60	0.65
1:F:12:PRO:HG2	1:F:23:VAL:HG11	1.78	0.65
1:F:317:GLY:O	1:F:318:ALA:HB2	1.96	0.65
1:F:535:PRO:HA	1:F:639:LYS:HG2	1.78	0.65
2:G:188:VAL:HG13	2:G:205:TYR:HD2	1.61	0.65
2:I:216:ILE:HG12	2:I:220:ASN:HB2	1.77	0.65
1:A:64:LEU:HB3	1:A:65:PRO:HD3	1.78	0.65
1:A:710:LEU:O	1:A:714:ILE:HG13	1.96	0.65
1:C:436:PHE:HB3	1:C:440:GLU:OE1	1.96	0.65
1:E:680:LEU:HD13	1:E:694:ILE:HD13	1.77	0.65
1:A:327:PHE:CD1	1:A:330:ILE:HG22	2.32	0.65
1:A:549:LYS:HE3	1:A:646:THR:O	1.97	0.65
1:C:711:LEU:O	1:C:715:GLU:HG2	1.97	0.65
1:D:686:PHE:CE1	1:D:714:ILE:HG23	2.32	0.65
2:G:235:PHE:CD2	5:M:31:ARG:HA	2.31	0.65
2:J:72:HIS:HE1	2:J:80:ASP:HB2	1.61	0.65
5:M:26:LEU:HB2	5:M:146:MET:HE2	1.79	0.65
5:M:56:GLN:O	5:M:60:VAL:HG23	1.97	0.65
1:B:67:ARG:NH1	2:I:218:MET:HG2	2.12	0.65
1:E:527:GLN:HE22	1:F:716:MET:HG2	1.60	0.65
1:A:720:MET:O	1:A:725:ARG:NE	2.22	0.65
1:D:299:GLU:OE1	1:D:350:VAL:HG13	1.97	0.65
1:E:513:PRO:HA	1:E:516:ARG:HG2	1.77	0.65
1:B:589:PHE:HD2	1:B:629:LEU:HD22	1.62	0.65
1:C:649:LYS:HE2	1:C:658:LEU:HD13	1.78	0.65
1:A:521:GLY:O	1:A:525:VAL:HG23	1.97	0.65
1:A:550:THR:HA	1:A:645:THR:HG21	1.79	0.65
1:B:224:ASP:O	1:B:228:SER:HB2	1.97	0.65
1:E:12:PRO:HG2	1:E:23:VAL:HG11	1.79	0.65
1:E:648:ARG:NE	1:E:650:ASP:OD1	2.26	0.65
1:E:697:GLN:HG3	1:E:730:LEU:HD11	1.79	0.65
1:A:503:ILE:CG2	1:A:506:GLY:HA2	2.27	0.64
1:A:539:VAL:HG13	1:A:643:ILE:HA	1.78	0.64
1:F:410:HIS:O	1:F:414:MET:HG2	1.96	0.64

Continued on next page...

Continued from previous page...

Atom-1	Atom-2	Interatomic distance (Å)	Clash overlap (Å)
1:F:635:PRO:O	1:F:638:ARG:HG2	1.96	0.64
1:A:124:GLN:HE21	1:A:125:PHE:HE1	1.43	0.64
1:B:358:ILE:HD12	1:B:388:ARG:HB3	1.79	0.64
1:B:563:PRO:HD2	1:B:597:LEU:HB2	1.79	0.64
1:C:728:LYS:O	1:C:732:LEU:HG	1.97	0.64
2:H:101:ILE:HG21	2:H:135:LEU:HD11	1.79	0.64
1:B:540:LEU:HD11	1:B:649:LYS:NZ	2.12	0.64
3:K:70:LEU:HD11	5:M:192:ILE:HD12	1.77	0.64
1:F:538:SER:HG	1:F:661:PHE:HD1	1.46	0.64
1:A:678:GLU:O	1:A:682:LEU:HD12	1.98	0.64
1:A:502:TYR:CE2	1:A:567:ILE:HG21	2.31	0.64
1:C:590:ASP:HA	1:C:593:TYR:CD2	2.33	0.64
1:D:713:LEU:HD21	1:D:732:LEU:HB2	1.79	0.64
1:B:240:PHE:CE1	1:C:457:ILE:HD11	2.33	0.64
1:B:361:VAL:O	1:C:271:ARG:HD2	1.98	0.64
1:F:326:ILE:HG22	1:F:370:ILE:HG13	1.80	0.64
1:E:602:VAL:O	1:E:644:GLY:HA2	1.98	0.64
1:F:554:ALA:O	1:F:558:GLU:HG3	1.98	0.64
1:A:196:ILE:HB	1:A:319:ASN:O	1.98	0.64
1:D:256:ILE:CG1	1:D:370:ILE:HG22	2.28	0.64
1:F:612:VAL:HG12	1:F:617:ARG:HB2	1.80	0.64
2:H:267:ASP:O	2:I:233:PRO:HB3	1.98	0.64
1:C:18:LEU:HA	1:C:137:VAL:HG23	1.79	0.63
1:C:240:PHE:CD2	1:C:244:ILE:HG21	2.30	0.63
1:D:105:LYS:O	1:D:105:LYS:HD2	1.98	0.63
1:F:589:PHE:HD2	1:F:629:LEU:HD13	1.63	0.63
2:I:155:GLU:O	5:M:176:ARG:NH2	2.31	0.63
2:J:235:PHE:CD1	5:M:152:GLN:HG2	2.33	0.63
1:A:196:ILE:HG22	1:A:319:ASN:HD22	1.63	0.63
1:A:353:GLN:HE21	1:A:357:LYS:HG2	1.63	0.63
1:A:617:ARG:HH11	1:A:617:ARG:HG3	1.63	0.63
1:C:375:ARG:HH12	1:C:378:LEU:HG	1.64	0.63
1:D:680:LEU:HB2	1:D:691:ARG:HH21	1.63	0.63
1:B:289:GLU:O	1:B:291:LEU:N	2.26	0.63
1:B:589:PHE:HE1	1:B:600:VAL:HG11	1.63	0.63
1:D:713:LEU:HD21	1:D:732:LEU:CB	2.27	0.63
1:E:284:VAL:HG23	1:E:324:ILE:O	1.98	0.63
1:F:407:LEU:HD11	1:F:426:ILE:HG23	1.81	0.63
1:A:457:ILE:HD12	1:F:232:ARG:HH21	1.64	0.63
1:B:67:ARG:HD2	2:I:218:MET:HE2	1.81	0.63
1:C:245:VAL:O	1:C:249:GLY:N	2.30	0.63

Continued on next page...

Continued from previous page...

Atom-1	Atom-2	Interatomic distance (Å)	Clash overlap (Å)
1:E:125:PHE:HA	1:E:128:GLN:NE2	2.14	0.63
2:G:175:LEU:HD23	2:G:177:GLN:HE21	1.63	0.63
3:K:46:MET:O	3:K:50:VAL:HG23	1.97	0.63
1:A:258:LEU:HA	1:A:393:MET:O	1.99	0.63
1:A:330:ILE:HG13	1:A:373:THR:HB	1.78	0.63
1:D:651:VAL:O	1:D:655:MET:HG2	1.99	0.63
2:I:175:LEU:HD23	2:I:177:GLN:HE21	1.63	0.63
1:A:355:LEU:HA	1:A:358:ILE:HD11	1.80	0.63
1:D:547:SER:OG	1:D:549:LYS:HG3	1.99	0.63
1:E:311:GLU:OE1	1:E:314:ARG:NE	2.29	0.63
1:E:654:GLU:HG2	1:F:614:ILE:HD11	1.81	0.63
1:E:685:ASN:HB3	1:E:718:LEU:HD11	1.78	0.63
2:G:271:ARG:NH2	2:H:234:ALA:HB2	2.13	0.63
1:D:40:SER:HB2	1:D:41:PRO:HD2	1.81	0.63
1:E:536:LEU:HD12	1:E:640:LEU:O	1.99	0.63
1:F:106:ASN:HB3	1:F:143:LYS:NZ	2.13	0.63
1:F:525:VAL:HG13	1:F:562:PHE:HE1	1.63	0.63
2:H:236:SER:OG	4:L:211:GLU:HG2	1.99	0.63
1:D:67:ARG:HH12	1:D:74:ILE:HD11	1.63	0.63
1:D:593:TYR:O	1:D:638:ARG:HG2	1.98	0.63
1:E:264:CYS:SG	1:E:395:ILE:HG21	2.39	0.63
1:C:377:ASP:OD2	1:C:377:ASP:N	2.32	0.62
1:F:542:GLU:HB2	1:F:666:HIS:HA	1.80	0.62
1:F:545:PRO:HA	1:F:547:SER:N	2.14	0.62
1:F:550:THR:HA	1:F:645:THR:HG21	1.80	0.62
1:A:242:PRO:HD2	1:A:243:GLU:CD	2.19	0.62
1:A:267:THR:OG1	1:A:328:ASP:OD2	2.16	0.62
1:C:521:GLY:HA3	1:C:556:ILE:HD13	1.80	0.62
1:C:546:HIS:HA	1:C:708:LYS:HD3	1.81	0.62
1:D:527:GLN:NE2	1:E:715:GLU:O	2.28	0.62
1:F:327:PHE:HB2	1:F:330:ILE:CG2	2.29	0.62
2:G:213:HIS:ND1	2:G:216:ILE:HD12	2.13	0.62
1:A:382:ALA:O	1:A:385:ARG:HG2	1.99	0.62
1:D:657:MET:HG2	1:D:661:PHE:CE2	2.34	0.62
1:D:677:LEU:O	1:D:691:ARG:NH2	2.32	0.62
1:B:327:PHE:HB2	1:B:330:ILE:HG22	1.81	0.62
1:E:240:PHE:HE1	1:F:457:ILE:HD12	1.64	0.62
1:E:398:PRO:HG3	1:E:436:PHE:O	2.00	0.62
1:D:436:PHE:HE2	1:D:444:LEU:HD12	1.64	0.62
1:F:404:LEU:O	1:F:408:HIS:HB2	1.99	0.62
1:A:503:ILE:HG23	1:A:506:GLY:CA	2.30	0.62

Continued on next page...

Continued from previous page...

Atom-1	Atom-2	Interatomic distance (Å)	Clash overlap (Å)
1:B:670:ILE:HG23	1:B:675:GLN:HB2	1.80	0.62
1:E:538:SER:OG	1:E:661:PHE:HA	1.99	0.62
1:A:104:LYS:HA	1:A:107:ILE:CD1	2.29	0.62
1:A:540:LEU:HD11	1:A:646:THR:HG22	1.82	0.62
1:D:657:MET:HG2	1:D:661:PHE:HE2	1.65	0.62
1:E:224:ASP:O	1:E:228:SER:HB2	2.00	0.62
1:F:354:LEU:O	1:F:358:ILE:HG12	2.00	0.62
1:B:407:LEU:CD1	1:B:426:ILE:HG23	2.30	0.62
1:E:303:ARG:HG3	1:E:357:LYS:HE2	1.80	0.62
2:G:104:LEU:HB3	2:G:127:ILE:HD12	1.80	0.62
1:E:404:LEU:O	1:E:408:HIS:HB2	2.00	0.62
1:F:64:LEU:HB3	1:F:65:PRO:HD3	1.81	0.62
1:F:513:PRO:O	1:F:517:VAL:HG23	1.99	0.62
2:G:231:LEU:HD22	2:J:271:ARG:HH11	1.63	0.62
2:I:128:ALA:HB2	2:I:144:HIS:HB2	1.81	0.62
1:E:674:GLU:HA	1:E:677:LEU:HD12	1.82	0.62
2:G:267:ASP:O	2:H:233:PRO:HG2	1.99	0.62
1:C:289:GLU:O	1:C:291:LEU:N	2.27	0.61
1:E:358:ILE:HD12	1:E:388:ARG:HB3	1.81	0.61
2:I:47:ARG:O	2:I:50:ASN:HB3	2.00	0.61
1:E:652:LEU:CD2	1:E:657:MET:HB3	2.30	0.61
1:D:521:GLY:O	1:D:525:VAL:HG23	2.00	0.61
1:E:693:THR:O	1:E:697:GLN:NE2	2.18	0.61
1:F:535:PRO:HB2	1:F:536:LEU:HD13	1.83	0.61
2:J:112:THR:HG23	2:J:117:PHE:HE1	1.64	0.61
1:A:490:PRO:HA	1:A:491:ALA:CB	2.19	0.61
1:A:624:GLN:HG3	1:B:610:ASP:CB	2.29	0.61
1:B:542:GLU:HB3	1:B:649:LYS:HG3	1.82	0.61
1:C:64:LEU:HB3	1:C:65:PRO:HD3	1.82	0.61
1:A:527:GLN:HB2	1:B:719:GLN:HG3	1.82	0.61
1:B:437:SER:O	1:B:440:GLU:HB2	1.99	0.61
1:D:604:ASP:HB3	1:D:607:ARG:CB	2.31	0.61
1:F:529:LYS:HG3	1:F:597:LEU:HD11	1.81	0.61
1:C:295:VAL:O	1:D:294:TYR:HB2	2.00	0.61
1:D:527:GLN:NE2	1:E:716:MET:HA	2.15	0.61
1:E:623:LEU:HD23	1:E:624:GLN:NE2	2.16	0.61
1:E:710:LEU:O	1:E:714:ILE:HG13	2.01	0.61
1:B:728:LYS:HE3	1:B:732:LEU:HD21	1.83	0.61
1:B:499:TYR:HA	1:B:502:TYR:CD2	2.36	0.61
1:C:511:GLY:HA3	1:C:513:PRO:HD2	1.82	0.61
1:C:540:LEU:HD23	1:C:649:LYS:HE3	1.83	0.61

Continued on next page...

Continued from previous page...

Atom-1	Atom-2	Interatomic distance (Å)	Clash overlap (Å)
1:E:245:VAL:O	1:E:249:GLY:N	2.33	0.61
2:J:142:ILE:HG23	2:J:168:VAL:HG13	1.83	0.61
1:F:562:PHE:HE2	1:F:597:LEU:HD12	1.65	0.61
2:J:200:TYR:HB3	5:M:40:LYS:NZ	2.15	0.61
1:A:299:GLU:HG2	1:A:353:GLN:HG2	1.82	0.61
1:C:536:LEU:HD12	1:C:640:LEU:HB3	1.83	0.61
1:D:46:ILE:HD12	1:D:174:VAL:HG11	1.82	0.61
1:D:728:LYS:HE3	1:D:732:LEU:HD11	1.82	0.61
3:K:63:LEU:HD13	5:M:182:MET:HA	1.81	0.61
3:K:87:LYS:HE3	5:M:204:GLY:HA2	1.82	0.61
1:D:234:ALA:HA	1:D:253:VAL:HG11	1.83	0.60
2:H:120:ALA:O	2:H:124:HIS:HB2	2.01	0.60
1:A:238:ARG:HA	1:A:252:HIS:CE1	2.36	0.60
1:A:247:GLN:O	1:B:414:MET:HE3	2.01	0.60
1:A:625:ALA:O	1:A:629:LEU:HG	2.00	0.60
1:A:671:ALA:HA	1:A:703:VAL:O	2.01	0.60
1:D:300:ALA:O	1:D:303:ARG:HB3	2.01	0.60
1:D:513:PRO:O	1:D:516:ARG:HG2	2.01	0.60
1:D:534:THR:OG1	1:E:715:GLU:HG2	2.01	0.60
2:J:96:ASP:OD1	2:J:97:PRO:HD3	2.01	0.60
1:B:538:SER:HB3	1:B:661:PHE:HD2	1.66	0.60
1:D:64:LEU:HD21	2:J:290:ASP:OD1	2.00	0.60
1:F:538:SER:O	1:F:663:THR:HG22	2.01	0.60
1:A:104:LYS:NZ	1:A:104:LYS:HB3	2.16	0.60
1:A:715:GLU:HG3	1:F:527:GLN:HE21	1.66	0.60
1:B:589:PHE:HE2	1:B:629:LEU:HB3	1.65	0.60
1:D:116:LYS:NZ	1:D:116:LYS:HB3	2.16	0.60
1:D:383:LEU:O	1:D:389:LEU:HB2	2.00	0.60
1:F:18:LEU:HD13	1:F:139:SER:OG	2.00	0.60
1:F:95:MET:HG3	1:F:152:ILE:HG12	1.82	0.60
1:F:411:THR:O	1:F:414:MET:HB2	2.02	0.60
2:J:160:SER:OG	5:M:52:GLU:OE2	2.18	0.60
1:C:399:ASP:O	1:C:403:ARG:N	2.30	0.60
2:H:207:PHE:HB2	2:H:240:GLU:HG2	1.82	0.60
1:B:385:ARG:HH21	1:B:388:ARG:CZ	2.15	0.60
1:B:404:LEU:O	1:B:408:HIS:HB2	2.01	0.60
1:B:548:GLY:O	1:B:552:LEU:HB2	2.01	0.60
1:B:621:LEU:HD11	1:C:575:GLY:HA2	1.82	0.60
1:D:256:ILE:HG22	1:D:391:VAL:HG12	1.83	0.60
1:E:397:LEU:HD13	1:E:398:PRO:HD2	1.83	0.60
1:E:640:LEU:HD12	1:E:641:LEU:N	2.17	0.60

Continued on next page...

Continued from previous page...

Atom-1	Atom-2	Interatomic distance (Å)	Clash overlap (Å)
1:F:521:GLY:O	1:F:525:VAL:HG23	2.02	0.60
1:F:650:ASP:O	1:F:653:GLN:HG3	2.02	0.60
1:A:355:LEU:HB3	1:A:388:ARG:NH1	2.17	0.60
1:C:579:THR:O	1:C:583:GLN:HG2	2.02	0.60
1:C:589:PHE:CD2	1:C:629:LEU:HD13	2.37	0.60
1:D:436:PHE:CE2	1:D:444:LEU:HD12	2.37	0.60
1:D:546:HIS:ND1	1:D:709:LYS:HD3	2.17	0.60
1:E:399:ASP:O	1:E:403:ARG:N	2.32	0.60
1:E:627:LEU:HG	1:E:657:MET:HE1	1.82	0.60
2:H:149:ALA:HB2	2:H:164:CYS:HB2	1.82	0.60
5:M:40:LYS:HG3	5:M:163:MET:CE	2.32	0.60
1:B:284:VAL:HG23	1:B:324:ILE:O	2.02	0.60
1:B:576:PHE:HB3	1:B:580:ALA:HB3	1.83	0.60
1:D:236:ALA:HB1	1:E:453:MET:HG3	1.83	0.60
1:E:95:MET:HG3	1:E:152:ILE:HG12	1.83	0.60
1:F:307:ALA:O	1:F:311:GLU:HG2	2.01	0.60
1:A:687:LYS:N	1:A:690:GLU:OE1	2.33	0.60
4:L:207:ASN:HA	4:L:210:ARG:HB2	1.83	0.60
1:A:270:ALA:O	1:A:273:ILE:HG22	2.02	0.60
1:D:528:THR:OG1	1:D:641:LEU:HD12	2.02	0.60
1:E:399:ASP:HB2	1:E:402:GLY:H	1.67	0.60
2:I:53:LYS:HE3	2:J:117:PHE:CE2	2.36	0.60
2:J:256:VAL:HG11	2:J:288:GLN:HG2	1.84	0.60
1:A:102:LEU:HD23	1:A:144:LEU:HB3	1.84	0.59
1:C:613:PRO:HD3	1:C:648:ARG:HH22	1.66	0.59
1:D:239:VAL:HG13	1:D:240:PHE:CD1	2.37	0.59
1:D:648:ARG:HG3	1:D:651:VAL:HG23	1.84	0.59
5:M:81:LEU:HD23	5:M:202:MET:SD	2.42	0.59
1:A:630:LEU:HD11	1:A:657:MET:HE3	1.84	0.59
1:A:670:ILE:HG23	1:A:675:GLN:HB2	1.84	0.59
1:D:249:GLY:HA3	1:E:413:ARG:NH1	2.17	0.59
1:E:532:ASP:OD2	1:E:533:ARG:N	2.34	0.59
1:F:194:ASN:HD21	1:F:312:GLU:HG2	1.65	0.59
2:G:200:TYR:CE2	5:M:38:GLU:HG2	2.38	0.59
1:B:65:PRO:HG2	1:B:137:VAL:HG13	1.84	0.59
1:D:12:PRO:HB3	1:D:54:SER:OG	2.03	0.59
1:A:720:MET:HG3	1:A:728:LYS:HD2	1.85	0.59
1:D:625:ALA:O	1:D:629:LEU:HG	2.02	0.59
1:F:428:GLU:O	1:F:432:GLU:HG2	2.02	0.59
1:E:67:ARG:NH1	2:G:217:ASP:OD2	2.36	0.59
1:E:196:ILE:HD13	1:E:196:ILE:N	2.16	0.59

Continued on next page...

Continued from previous page...

Atom-1	Atom-2	Interatomic distance (Å)	Clash overlap (Å)
1:E:507:ILE:CD1	1:E:555:LYS:HB2	2.32	0.59
1:E:623:LEU:HD23	1:E:624:GLN:HE22	1.67	0.59
2:J:232:PHE:C	2:J:234:ALA:H	2.05	0.59
1:B:171:LYS:HB2	1:B:171:LYS:NZ	2.17	0.59
1:B:570:PRO:HD3	1:B:603:ASP:HB3	1.83	0.59
1:D:404:LEU:HD11	1:D:427:LYS:HE3	1.84	0.59
1:D:407:LEU:HG	1:D:441:LEU:HD11	1.85	0.59
1:D:628:VAL:HG11	1:E:574:ILE:HG21	1.84	0.59
1:E:589:PHE:CD2	1:E:629:LEU:HD21	2.37	0.59
1:E:705:ILE:HD12	1:E:713:LEU:HD12	1.84	0.59
2:G:271:ARG:NH2	2:H:231:LEU:HB2	2.18	0.59
2:J:230:GLU:HG2	2:J:231:LEU:N	2.18	0.59
3:K:43:VAL:HG22	4:L:212:LEU:HB2	1.84	0.59
1:D:268:LEU:HA	1:D:271:ARG:HD2	1.85	0.59
1:F:114:THR:HG21	1:F:200:LYS:HG2	1.85	0.59
1:A:598:SER:OG	1:A:640:LEU:HD12	2.02	0.59
1:C:334:CYS:HA	1:C:351:VAL:HG22	1.85	0.59
1:C:711:LEU:HA	1:C:714:ILE:HD12	1.85	0.59
2:I:188:VAL:HG13	2:I:205:TYR:HD2	1.68	0.59
2:J:69:ALA:HB1	2:J:85:PHE:CE1	2.38	0.59
4:L:237:VAL:HG11	5:M:60:VAL:HA	1.84	0.59
1:B:289:GLU:C	1:B:291:LEU:H	2.05	0.59
1:C:407:LEU:CD1	1:C:426:ILE:HG23	2.27	0.59
1:F:380:ASP:OD1	1:F:382:ALA:N	2.36	0.59
2:G:268:SER:O	2:H:233:PRO:HB3	2.02	0.59
5:M:42:ALA:HA	5:M:45:ARG:HD3	1.84	0.59
5:M:170:GLU:HG3	5:M:174:GLN:HE21	1.67	0.59
1:A:40:SER:HB2	1:A:41:PRO:HD2	1.85	0.59
1:A:536:LEU:HD23	1:A:634:PRO:HD3	1.85	0.59
1:C:624:GLN:O	1:C:628:VAL:HG23	2.03	0.59
2:G:115:GLY:HA3	2:J:50:ASN:HD21	1.66	0.59
2:H:271:ARG:NH1	2:I:234:ALA:HB2	2.11	0.59
1:B:570:PRO:HG3	1:B:608:LEU:HD23	1.84	0.58
1:C:542:GLU:CB	1:C:649:LYS:HD3	2.33	0.58
1:E:536:LEU:HD22	1:E:634:PRO:HD3	1.85	0.58
2:H:116:ARG:NH1	5:M:186:ASP:OD2	2.36	0.58
2:H:235:PHE:CE1	4:L:204:LYS:HA	2.37	0.58
2:I:80:ASP:OD1	5:M:66:HIS:CD2	2.56	0.58
1:A:686:PHE:CE2	1:A:714:ILE:HG12	2.32	0.58
1:C:614:ILE:C	1:C:616:PRO:HA	2.22	0.58
1:E:659:ASN:HD21	1:F:545:PRO:HB2	1.68	0.58

Continued on next page...

Continued from previous page...

Atom-1	Atom-2	Interatomic distance (Å)	Clash overlap (Å)
2:H:230:GLU:HG2	2:H:231:LEU:N	2.18	0.58
5:M:153:VAL:O	5:M:157:ILE:HD13	2.02	0.58
1:A:257:LEU:HG	1:A:389:LEU:HD12	1.84	0.58
1:A:322:LEU:HD12	1:A:323:HIS:H	1.68	0.58
1:B:540:LEU:HA	1:B:644:GLY:O	2.03	0.58
1:C:578:GLU:HB3	1:C:621:LEU:HB3	1.83	0.58
1:F:358:ILE:HD12	1:F:388:ARG:HB3	1.84	0.58
1:B:313:GLN:O	1:B:317:GLY:N	2.37	0.58
1:B:404:LEU:HG	1:B:426:ILE:HG22	1.85	0.58
1:E:36:ILE:HD11	1:E:44:LYS:HB3	1.85	0.58
1:F:121:PHE:CD2	1:F:183:VAL:HG21	2.38	0.58
1:F:284:VAL:HG23	1:F:324:ILE:O	2.02	0.58
2:I:203:LYS:HB3	2:I:240:GLU:HG3	1.84	0.58
4:L:206:GLU:HA	5:M:32:MET:HG2	1.84	0.58
4:L:207:ASN:HA	4:L:210:ARG:HD3	1.84	0.58
5:M:31:ARG:O	5:M:35:LEU:HG	2.04	0.58
1:C:540:LEU:HD12	1:C:644:GLY:O	2.04	0.58
1:D:654:GLU:HB3	1:E:614:ILE:HD11	1.83	0.58
1:D:686:PHE:HB3	1:D:690:GLU:HG3	1.83	0.58
2:G:124:HIS:HE1	2:G:147:GLN:HB3	1.68	0.58
1:A:563:PRO:HD2	1:A:597:LEU:CD2	2.33	0.58
2:H:17:ALA:O	2:H:21:VAL:HG12	2.03	0.58
3:K:45:ILE:CD1	5:M:161:ARG:HG3	2.34	0.58
1:C:606:GLU:HG2	1:C:607:ARG:N	2.18	0.58
1:E:604:ASP:O	1:E:608:LEU:N	2.37	0.58
1:C:404:LEU:O	1:C:408:HIS:HB2	2.04	0.58
1:C:653:GLN:HG3	1:C:658:LEU:HD23	1.84	0.58
1:E:270:ALA:O	1:E:273:ILE:HG22	2.04	0.58
1:E:513:PRO:O	1:E:517:VAL:HG23	2.03	0.58
2:H:21:VAL:HG21	2:H:71:LEU:HD22	1.85	0.58
1:C:281:GLU:CB	1:C:324:ILE:HD13	2.34	0.58
1:C:555:LYS:HA	1:C:558:GLU:OE1	2.03	0.58
1:E:596:GLN:CA	1:E:638:ARG:HG2	2.31	0.58
4:L:229:MET:O	4:L:233:ILE:HG13	2.04	0.58
1:A:315:ARG:HG2	1:A:316:LEU:CD1	2.33	0.58
1:C:233:ARG:HA	1:D:450:SER:HB2	1.86	0.58
1:D:256:ILE:O	1:D:370:ILE:HA	2.04	0.58
1:D:284:VAL:HG23	1:D:324:ILE:O	2.04	0.58
1:F:256:ILE:O	1:F:370:ILE:HA	2.03	0.58
1:F:436:PHE:HB3	1:F:440:GLU:CB	2.34	0.58
1:B:686:PHE:HB3	1:B:690:GLU:HB2	1.85	0.57

Continued on next page...

Continued from previous page...

Atom-1	Atom-2	Interatomic distance (Å)	Clash overlap (Å)
2:I:235:PHE:CD2	3:K:37:ALA:HB3	2.39	0.57
1:A:503:ILE:O	1:A:505:ASN:N	2.36	0.57
1:E:671:ALA:HA	1:E:703:VAL:O	2.04	0.57
2:J:75:LEU:HD23	2:J:76:GLN:HG2	1.85	0.57
1:A:542:GLU:OE2	1:A:666:HIS:NE2	2.37	0.57
1:F:670:ILE:HG23	1:F:675:GLN:HB2	1.85	0.57
2:I:149:ALA:HB2	2:I:164:CYS:HB2	1.86	0.57
1:B:236:ALA:HA	1:B:239:VAL:HG12	1.87	0.57
1:B:296:GLY:H	1:B:297:GLU:CB	2.18	0.57
1:F:570:PRO:HG2	1:F:604:ASP:CB	2.32	0.57
2:H:119:ILE:HD11	2:H:123:HIS:ND1	2.19	0.57
2:I:244:MET:O	2:I:248:LEU:HG	2.05	0.57
1:A:726:VAL:O	1:A:730:LEU:HG	2.04	0.57
1:D:286:ASN:HB2	1:D:327:PHE:HD1	1.68	0.57
5:M:46:THR:HA	5:M:49:MET:HE3	1.86	0.57
1:A:457:ILE:HG13	1:F:240:PHE:CE1	2.40	0.57
1:C:132:VAL:HG23	1:C:173:GLU:O	2.04	0.57
1:C:688:ASP:O	1:C:692:THR:HG23	2.04	0.57
1:D:404:LEU:HA	1:D:407:LEU:HD12	1.86	0.57
1:E:26:GLU:HG2	1:E:51:THR:HB	1.86	0.57
1:F:236:ALA:HA	1:F:239:VAL:HG12	1.87	0.57
1:F:310:GLU:OE2	1:F:357:LYS:NZ	2.38	0.57
2:G:69:ALA:HB1	2:G:85:PHE:CE1	2.39	0.57
2:H:235:PHE:CD1	4:L:204:LYS:HG3	2.39	0.57
2:J:101:ILE:HG21	2:J:135:LEU:HD11	1.87	0.57
1:B:428:GLU:O	1:B:432:GLU:HG2	2.05	0.57
1:C:14:ASP:O	1:C:18:LEU:HG	2.04	0.57
1:C:194:ASN:ND2	1:C:316:LEU:HG	2.20	0.57
1:C:330:ILE:HG22	1:C:379:ILE:CD1	2.34	0.57
1:E:113:ASP:O	1:E:117:MET:HG3	2.05	0.57
1:E:618:PHE:CZ	1:F:612:VAL:HG11	2.37	0.57
1:A:397:LEU:CB	1:A:398:PRO:HD3	2.34	0.57
1:B:625:ALA:O	1:B:629:LEU:HG	2.05	0.57
1:F:515:THR:HA	1:F:518:LEU:CD1	2.35	0.57
1:F:721:ASP:HB2	1:F:724:TYR:CD1	2.38	0.57
5:M:44:ILE:O	5:M:48:VAL:HG23	2.04	0.57
5:M:190:THR:O	5:M:194:GLU:HG3	2.04	0.57
1:A:724:TYR:HD1	1:A:727:ARG:HH12	1.51	0.57
1:E:296:GLY:H	1:E:297:GLU:CB	2.17	0.57
3:K:56:ARG:HH12	4:L:226:GLN:HE21	1.53	0.57
1:B:20:ASN:HD22	1:B:66:GLN:NE2	2.03	0.57

Continued on next page...

Continued from previous page...

Atom-1	Atom-2	Interatomic distance (Å)	Clash overlap (Å)
1:B:113:ASP:O	1:B:117:MET:HG3	2.04	0.57
1:C:67:ARG:NH1	1:C:74:ILE:HD11	2.20	0.57
1:D:585:MET:O	1:D:589:PHE:HD2	1.88	0.57
1:E:289:GLU:O	1:E:291:LEU:N	2.28	0.57
1:F:11:CYS:SG	1:F:17:SER:HB2	2.45	0.57
1:F:566:LYS:HD2	1:F:567:ILE:N	2.20	0.57
1:C:353:GLN:HA	1:D:288:PRO:HG3	1.87	0.56
1:D:510:TRP:HB3	1:D:679:ALA:HB2	1.87	0.56
1:E:640:LEU:HD12	1:E:641:LEU:H	1.70	0.56
2:J:159:SER:OG	5:M:48:VAL:O	2.15	0.56
5:M:49:MET:HB3	5:M:53:GLN:NE2	2.19	0.56
1:A:64:LEU:HA	1:A:67:ARG:HE	1.70	0.56
1:A:67:ARG:NH1	1:A:74:ILE:HD11	2.20	0.56
1:E:525:VAL:O	1:E:528:THR:OG1	2.14	0.56
2:G:195:SER:C	2:G:197:LEU:H	2.08	0.56
2:I:38:ILE:HD11	2:I:71:LEU:HB3	1.87	0.56
2:J:18:GLU:HA	2:J:21:VAL:HG12	1.87	0.56
3:K:45:ILE:HG21	5:M:164:ALA:HB1	1.87	0.56
1:A:544:PRO:HB2	1:A:669:ASN:ND2	2.20	0.56
1:A:550:THR:HG23	1:A:645:THR:OG1	2.04	0.56
1:B:67:ARG:NH1	1:B:67:ARG:HB2	2.20	0.56
1:B:571:ASP:OD2	1:B:571:ASP:N	2.35	0.56
1:C:98:GLU:HB3	1:C:148:LEU:HB3	1.85	0.56
1:C:231:PHE:O	1:C:235:PHE:HB2	2.05	0.56
1:D:618:PHE:HE1	1:E:612:VAL:HG21	1.69	0.56
1:E:383:LEU:O	1:E:389:LEU:HB2	2.06	0.56
1:F:536:LEU:HD21	1:F:632:LYS:O	2.05	0.56
2:G:119:ILE:HD12	2:G:122:LYS:HB2	1.85	0.56
2:H:142:ILE:HG23	2:H:168:VAL:HG13	1.86	0.56
2:I:254:GLN:HB2	2:I:291:GLU:HG2	1.87	0.56
3:K:46:MET:HB3	4:L:215:MET:SD	2.46	0.56
5:M:177:GLN:HG3	5:M:180:ARG:NH2	2.20	0.56
1:B:559:GLU:O	1:B:561:ASN:ND2	2.37	0.56
1:B:589:PHE:CE2	1:B:629:LEU:HB3	2.40	0.56
1:F:270:ALA:O	1:F:273:ILE:HG22	2.05	0.56
1:F:686:PHE:HE1	1:F:714:ILE:HG23	1.71	0.56
4:L:232:ARG:O	4:L:236:ASN:ND2	2.36	0.56
1:A:563:PRO:HD2	1:A:597:LEU:HD22	1.88	0.56
1:C:490:PRO:HB2	1:C:492:PHE:N	2.19	0.56
1:D:652:LEU:HB3	1:D:658:LEU:HB2	1.87	0.56
1:E:502:TYR:CZ	1:E:567:ILE:HG21	2.41	0.56

Continued on next page...

Continued from previous page...

Atom-1	Atom-2	Interatomic distance (Å)	Clash overlap (Å)
3:K:48:VAL:HG12	3:K:52:LYS:NZ	2.20	0.56
1:A:231:PHE:CD1	1:A:235:PHE:HE2	2.22	0.56
1:A:694:ILE:O	1:A:698:VAL:HG13	2.04	0.56
1:C:577:SER:O	1:C:580:ALA:N	2.33	0.56
1:E:428:GLU:O	1:E:432:GLU:HG2	2.05	0.56
2:G:21:VAL:HG21	2:G:71:LEU:HD22	1.86	0.56
5:M:177:GLN:HA	5:M:180:ARG:HH12	1.69	0.56
1:B:654:GLU:O	1:C:613:PRO:HG3	2.06	0.56
1:E:585:MET:HG3	1:E:589:PHE:HZ	1.65	0.56
1:E:721:ASP:O	1:E:725:ARG:HG3	2.06	0.56
2:J:127:ILE:HG23	2:J:131:TYR:CE1	2.41	0.56
1:B:383:LEU:O	1:B:389:LEU:HB2	2.06	0.56
1:B:549:LYS:HZ2	1:B:647:SER:HA	1.69	0.56
1:C:312:GLU:O	1:C:316:LEU:HD13	2.06	0.56
1:C:584:ALA:O	1:C:588:ILE:HG13	2.06	0.56
1:C:613:PRO:HD3	1:C:648:ARG:NH2	2.20	0.56
1:D:45:TYR:CE2	1:D:70:ALA:HA	2.41	0.56
1:D:353:GLN:HE22	1:E:288:PRO:CG	2.19	0.56
1:D:524:LEU:O	1:D:527:GLN:HB3	2.06	0.56
1:D:604:ASP:HB3	1:D:607:ARG:HB3	1.87	0.56
1:E:132:VAL:HG23	1:E:173:GLU:O	2.06	0.56
2:G:112:THR:HG23	2:G:117:PHE:HE1	1.70	0.56
4:L:218:ASP:O	4:L:222:LEU:HG	2.06	0.56
1:D:527:GLN:HE22	1:E:716:MET:HA	1.71	0.56
1:E:670:ILE:H	1:E:670:ILE:HD12	1.71	0.56
1:E:672:THR:OG1	1:E:675:GLN:HB2	2.05	0.56
1:F:713:LEU:HD22	1:F:732:LEU:HB3	1.87	0.56
3:K:56:ARG:NH1	4:L:226:GLN:NE2	2.54	0.56
1:C:67:ARG:HH12	1:C:74:ILE:HD11	1.70	0.56
2:J:188:VAL:HG13	2:J:205:TYR:HD2	1.71	0.56
3:K:56:ARG:NH1	4:L:226:GLN:HE21	2.03	0.56
1:A:46:ILE:HD12	1:A:174:VAL:HG11	1.87	0.55
1:B:240:PHE:HB3	1:B:244:ILE:HB	1.88	0.55
1:D:284:VAL:HG21	1:D:325:ILE:HG22	1.88	0.55
1:D:353:GLN:HE22	1:E:288:PRO:HG2	1.71	0.55
1:D:104:LYS:HD3	2:J:257:ASP:OD2	2.06	0.55
1:D:512:ASP:O	1:D:515:THR:OG1	2.20	0.55
1:E:311:GLU:O	1:E:314:ARG:HG2	2.07	0.55
1:A:457:ILE:HG13	1:F:240:PHE:HE1	1.72	0.55
1:C:239:VAL:HG11	1:D:457:ILE:HD11	1.87	0.55
1:C:428:GLU:O	1:C:432:GLU:HG2	2.07	0.55

Continued on next page...

Continued from previous page...

Atom-1	Atom-2	Interatomic distance (Å)	Clash overlap (Å)
1:C:596:GLN:HA	1:C:638:ARG:CD	2.36	0.55
1:F:538:SER:H	1:F:662:SER:HB3	1.70	0.55
1:F:715:GLU:O	1:F:719:GLN:HG2	2.07	0.55
1:E:689:LYS:O	1:E:692:THR:OG1	2.21	0.55
1:F:63:SER:O	1:F:67:ARG:HG3	2.06	0.55
2:J:235:PHE:HE2	5:M:155:GLY:HA3	1.72	0.55
1:B:536:LEU:HD22	1:B:632:LYS:O	2.06	0.55
1:D:135:GLN:HG2	1:D:148:LEU:HD13	1.89	0.55
1:D:543:GLY:O	1:D:647:SER:HA	2.06	0.55
1:D:554:ALA:O	1:D:558:GLU:HG2	2.07	0.55
1:E:380:ASP:OD1	1:E:382:ALA:N	2.36	0.55
1:E:528:THR:HG21	1:E:641:LEU:CD2	2.34	0.55
1:F:242:PRO:HD2	1:F:243:GLU:H	1.72	0.55
1:F:314:ARG:HG3	1:F:315:ARG:N	2.22	0.55
1:A:286:ASN:HB2	1:A:327:PHE:HB3	1.88	0.55
1:A:449:GLN:O	1:A:453:MET:HG2	2.06	0.55
1:E:91:CYS:O	1:E:154:ALA:HA	2.07	0.55
1:F:617:ARG:HH11	1:F:617:ARG:HG3	1.72	0.55
2:G:119:ILE:HD11	2:G:123:HIS:CE1	2.42	0.55
4:L:229:MET:HG3	4:L:232:ARG:NH2	2.21	0.55
4:L:236:ASN:H	4:L:236:ASN:HD22	1.53	0.55
5:M:40:LYS:HG3	5:M:163:MET:HE1	1.89	0.55
1:B:132:VAL:HG23	1:B:173:GLU:O	2.07	0.55
1:B:569:SER:HA	1:B:603:ASP:HB3	1.88	0.55
1:C:91:CYS:O	1:C:154:ALA:HA	2.06	0.55
1:E:705:ILE:CD1	1:E:713:LEU:HD12	2.37	0.55
2:H:188:VAL:HG13	2:H:205:TYR:HD2	1.71	0.55
2:H:219:LEU:HD12	2:H:223:LEU:HB2	1.88	0.55
1:A:122:ILE:O	1:A:126:ASN:HB3	2.07	0.55
1:A:485:GLU:O	1:A:489:LYS:CB	2.54	0.55
1:B:385:ARG:NH1	1:C:263:GLY:HA2	2.22	0.55
1:C:12:PRO:HG2	1:C:23:VAL:HG11	1.89	0.55
1:D:592:ALA:HB1	1:D:640:LEU:HD13	1.88	0.55
1:F:67:ARG:NH1	1:F:74:ILE:HD11	2.22	0.55
1:B:124:GLN:HE21	1:B:125:PHE:HE1	1.53	0.55
1:C:577:SER:O	1:C:579:THR:N	2.40	0.55
1:E:121:PHE:CD2	1:E:183:VAL:HG21	2.42	0.55
1:F:102:LEU:H	1:F:145:PHE:HA	1.72	0.55
2:G:200:TYR:HB3	4:L:217:MET:HE1	1.89	0.55
5:M:45:ARG:O	5:M:49:MET:HG3	2.07	0.55
1:C:308:ASP:OD1	1:C:309:ALA:N	2.40	0.55

Continued on next page...

Continued from previous page...

Atom-1	Atom-2	Interatomic distance (Å)	Clash overlap (Å)
1:C:721:ASP:O	1:C:725:ARG:HG3	2.07	0.55
1:D:731:ALA:HA	1:D:734:ARG:NH1	2.21	0.55
4:L:212:LEU:HA	4:L:215:MET:HE2	1.89	0.55
1:A:128:GLN:O	1:A:176:LEU:HD12	2.07	0.54
1:B:614:ILE:O	1:B:616:PRO:HA	2.08	0.54
1:D:380:ASP:OD1	1:D:382:ALA:N	2.40	0.54
1:F:284:VAL:O	1:F:326:ILE:HG12	2.06	0.54
1:A:406:ILE:O	1:A:409:ILE:HG22	2.08	0.54
1:D:303:ARG:HD3	1:D:353:GLN:CG	2.38	0.54
1:E:40:SER:OG	1:E:41:PRO:HD2	2.07	0.54
1:D:686:PHE:HB2	1:D:691:ARG:HG2	1.89	0.54
1:E:106:ASN:HB3	1:E:143:LYS:HZ2	1.71	0.54
1:F:267:THR:HA	1:F:372:MET:SD	2.47	0.54
1:F:296:GLY:H	1:F:297:GLU:CB	2.20	0.54
1:F:606:GLU:OE2	1:F:647:SER:HB2	2.07	0.54
1:F:612:VAL:CG1	1:F:617:ARG:HB2	2.37	0.54
2:G:243:LEU:HD22	2:G:266:TYR:CG	2.42	0.54
2:I:177:GLN:HB3	2:I:180:LYS:HB2	1.89	0.54
2:I:243:LEU:HD22	2:I:266:TYR:CD2	2.42	0.54
2:J:72:HIS:CE1	2:J:80:ASP:HB2	2.40	0.54
3:K:64:ASP:O	3:K:68:ASP:HB2	2.07	0.54
1:A:300:ALA:O	1:A:304:LYS:HG3	2.08	0.54
1:A:683:LEU:HB3	1:A:685:ASN:HD22	1.72	0.54
1:B:436:PHE:HB3	1:B:440:GLU:CB	2.37	0.54
1:B:695:ALA:HB1	1:B:699:LYS:HE3	1.89	0.54
1:C:686:PHE:HE1	1:C:714:ILE:HG23	1.72	0.54
1:E:596:GLN:HA	1:E:638:ARG:CG	2.34	0.54
1:A:313:GLN:OE1	1:A:317:GLY:HA2	2.08	0.54
1:A:493:GLY:HA2	1:A:494:THR:CB	2.37	0.54
1:C:691:ARG:HH11	1:C:691:ARG:HB2	1.72	0.54
1:A:315:ARG:HG2	1:A:316:LEU:HD13	1.90	0.54
1:D:312:GLU:HG2	1:D:313:GLN:H	1.72	0.54
1:F:437:SER:O	1:F:440:GLU:HB2	2.07	0.54
2:G:115:GLY:HA3	2:J:50:ASN:ND2	2.22	0.54
2:I:72:HIS:CE1	2:I:80:ASP:HB2	2.42	0.54
3:K:48:VAL:HG12	3:K:52:LYS:HZ1	1.72	0.54
1:A:121:PHE:HD2	1:A:183:VAL:HG21	1.73	0.54
1:A:306:PHE:CD1	1:A:357:LYS:HB3	2.43	0.54
1:B:1:MET:HG2	1:B:82:LEU:HB2	1.90	0.54
1:C:540:LEU:HB2	1:C:661:PHE:CD2	2.42	0.54
1:A:690:GLU:O	1:A:694:ILE:HG13	2.07	0.54

Continued on next page...

Continued from previous page...

Atom-1	Atom-2	Interatomic distance (Å)	Clash overlap (Å)
1:B:354:LEU:O	1:B:358:ILE:HG12	2.08	0.54
1:C:256:ILE:HA	1:C:391:VAL:HG13	1.90	0.54
1:E:354:LEU:O	1:E:358:ILE:HG12	2.08	0.54
1:E:620:ASN:ND2	1:F:617:ARG:HB3	2.23	0.54
1:F:128:GLN:O	1:F:176:LEU:HD12	2.08	0.54
2:G:200:TYR:HB3	4:L:217:MET:CE	2.38	0.54
1:A:690:GLU:HB3	1:A:726:VAL:HG22	1.89	0.54
1:F:383:LEU:O	1:F:389:LEU:HB2	2.08	0.54
2:G:49:ALA:HB2	2:G:64:ALA:HB3	1.89	0.54
2:G:235:PHE:HB3	5:M:31:ARG:HG2	1.90	0.54
2:G:246:LYS:HZ1	2:G:258:SER:HB3	1.73	0.54
2:H:92:PHE:HD1	2:H:97:PRO:HG2	1.73	0.54
1:A:536:LEU:HD23	1:A:633:ALA:HA	1.89	0.54
1:B:270:ALA:O	1:B:273:ILE:HG22	2.08	0.54
1:B:327:PHE:HB2	1:B:330:ILE:CG2	2.38	0.54
1:D:599:CYS:SG	1:D:641:LEU:HD22	2.48	0.54
1:E:654:GLU:CG	1:F:614:ILE:HD11	2.37	0.54
2:G:101:ILE:HG13	2:G:102:ASN:N	2.23	0.54
2:J:167:LYS:HE2	2:J:171:TYR:HE2	1.73	0.54
3:K:45:ILE:HD13	5:M:161:ARG:HG3	1.89	0.54
1:A:293:LYS:O	1:A:294:TYR:CG	2.61	0.53
1:C:614:ILE:O	1:C:616:PRO:HA	2.07	0.53
1:C:694:ILE:O	1:C:698:VAL:HG22	2.08	0.53
1:D:533:ARG:HD2	1:E:505:ASN:HD22	1.73	0.53
1:D:568:CYS:N	1:D:601:VAL:O	2.21	0.53
1:E:552:LEU:HD11	1:E:667:VAL:HG11	1.90	0.53
5:M:152:GLN:O	5:M:156:ILE:HG13	2.08	0.53
1:B:149:VAL:HG11	1:B:152:ILE:HD11	1.90	0.53
1:B:310:GLU:OE2	1:B:357:LYS:NZ	2.41	0.53
1:C:510:TRP:CZ3	1:C:670:ILE:HG12	2.43	0.53
1:C:606:GLU:HB2	1:C:648:ARG:HD2	1.90	0.53
1:F:712:MET:O	1:F:716:MET:HG3	2.07	0.53
2:I:276:LEU:O	2:I:280:LEU:HG	2.08	0.53
2:J:38:ILE:HD11	2:J:71:LEU:HB3	1.90	0.53
2:J:235:PHE:CE2	5:M:155:GLY:HA3	2.42	0.53
1:B:533:ARG:HH22	1:C:683:LEU:HD22	1.72	0.53
1:E:664:THR:C	1:E:665:ILE:HD13	2.28	0.53
1:E:713:LEU:HD22	1:E:732:LEU:HD13	1.90	0.53
2:J:200:TYR:HB3	5:M:40:LYS:HZ2	1.73	0.53
3:K:42:VAL:HA	3:K:45:ILE:HD12	1.89	0.53
1:B:22:ALA:HB3	1:B:49:LEU:HD23	1.89	0.53

Continued on next page...

Continued from previous page...

Atom-1	Atom-2	Interatomic distance (Å)	Clash overlap (Å)
1:B:46:ILE:HD12	1:B:174:VAL:HG21	1.91	0.53
1:B:649:LYS:HE3	1:B:658:LEU:CD1	2.31	0.53
1:C:708:LYS:HA	1:C:711:LEU:HG	1.90	0.53
1:F:560:SER:HB2	1:F:562:PHE:CD1	2.44	0.53
2:G:119:ILE:HD13	3:K:65:ASP:OD1	2.08	0.53
2:J:179:GLN:O	2:J:182:ILE:HG12	2.09	0.53
4:L:198:ARG:O	4:L:202:ILE:HG13	2.09	0.53
1:A:136:LEU:N	1:A:136:LEU:HD23	2.22	0.53
1:A:509:LYS:HG2	1:A:515:THR:OG1	2.09	0.53
1:B:40:SER:HB2	1:B:43:HIS:ND1	2.23	0.53
1:D:43:HIS:HB3	1:D:45:TYR:HE1	1.73	0.53
1:E:549:LYS:HG3	1:E:550:THR:N	2.24	0.53
1:E:592:ALA:HB1	1:E:640:LEU:HD22	1.90	0.53
2:G:155:GLU:C	2:G:157:SER:H	2.11	0.53
2:I:216:ILE:HD11	2:I:218:MET:HB2	1.90	0.53
1:A:307:ALA:O	1:A:310:GLU:HG3	2.08	0.53
1:A:626:LEU:HD21	1:A:657:MET:HE1	1.90	0.53
1:C:256:ILE:HG22	1:C:391:VAL:HG11	1.88	0.53
1:C:533:ARG:O	1:D:505:ASN:ND2	2.41	0.53
1:C:547:SER:HB2	1:C:549:LYS:HG3	1.89	0.53
1:D:512:ASP:N	1:D:513:PRO:CD	2.72	0.53
1:E:240:PHE:HD2	1:E:244:ILE:CG2	2.19	0.53
1:E:705:ILE:HG13	1:E:709:LYS:HG3	1.90	0.53
2:H:128:ALA:HB2	2:H:144:HIS:HB2	1.90	0.53
2:I:185:TYR:HA	2:I:188:VAL:HG12	1.90	0.53
2:J:182:ILE:O	2:J:186:GLU:HG2	2.08	0.53
1:A:428:GLU:O	1:A:432:GLU:HG2	2.08	0.53
1:A:687:LYS:HB2	1:A:690:GLU:HG3	1.91	0.53
1:B:571:ASP:O	1:B:574:ILE:HG13	2.09	0.53
1:C:542:GLU:HB3	1:C:649:LYS:HD3	1.89	0.53
1:D:540:LEU:HD12	1:D:661:PHE:CE1	2.44	0.53
1:E:247:GLN:HA	1:F:417:HIS:ND1	2.24	0.53
1:E:407:LEU:CD1	1:E:426:ILE:HG23	2.35	0.53
1:F:526:GLN:O	1:F:530:ASN:HB2	2.08	0.53
1:A:352:ASN:HA	1:A:355:LEU:HD12	1.91	0.53
1:A:513:PRO:O	1:A:517:VAL:HG23	2.08	0.53
1:C:510:TRP:CE3	1:C:670:ILE:HG12	2.43	0.53
1:D:312:GLU:CG	1:D:313:GLN:H	2.22	0.53
1:F:570:PRO:HA	1:F:573:MET:HE2	1.90	0.53
2:G:101:ILE:HD13	2:G:135:LEU:HD11	1.90	0.53
2:H:108:ILE:HD12	2:H:127:ILE:HD12	1.90	0.53

Continued on next page...

Continued from previous page...

Atom-1	Atom-2	Interatomic distance (Å)	Clash overlap (Å)
2:H:244:MET:O	2:H:248:LEU:HG	2.09	0.53
2:I:92:PHE:HB3	2:I:98:GLN:O	2.08	0.53
3:K:41:GLU:O	3:K:45:ILE:HG13	2.09	0.53
5:M:29:THR:HA	5:M:32:MET:HE3	1.89	0.53
5:M:167:MET:O	5:M:171:ILE:HG13	2.09	0.53
1:B:406:ILE:HB	1:B:441:LEU:HD13	1.91	0.53
1:C:311:GLU:HA	1:C:314:ARG:HG2	1.89	0.53
1:D:313:GLN:O	1:D:317:GLY:N	2.41	0.53
1:A:564:PHE:HE1	1:A:566:LYS:HB2	1.72	0.53
1:B:627:LEU:CD2	1:B:657:MET:HG3	2.39	0.53
1:C:227:PHE:O	1:C:231:PHE:HB2	2.09	0.53
1:D:67:ARG:NH1	1:D:74:ILE:HD11	2.23	0.53
1:D:326:ILE:HG22	1:D:370:ILE:CG1	2.39	0.53
1:D:407:LEU:O	1:D:411:THR:HG23	2.09	0.53
1:E:573:MET:O	1:E:576:PHE:HB2	2.09	0.53
5:M:174:GLN:O	5:M:178:ILE:HG13	2.09	0.53
1:C:525:VAL:HG13	1:C:562:PHE:CZ	2.44	0.52
1:D:136:LEU:N	1:D:136:LEU:HD23	2.24	0.52
1:E:696:GLN:HB3	1:E:697:GLN:NE2	2.24	0.52
1:F:64:LEU:HA	1:F:67:ARG:HD2	1.91	0.52
1:F:407:LEU:CD1	1:F:426:ILE:HG23	2.39	0.52
2:G:18:GLU:HA	2:G:21:VAL:HG12	1.90	0.52
2:G:57:ASN:O	2:G:59:SER:N	2.42	0.52
1:A:256:ILE:HG13	1:A:370:ILE:HG22	1.90	0.52
1:A:614:ILE:HD12	1:F:654:GLU:HG2	1.91	0.52
1:F:149:VAL:HG11	1:F:152:ILE:HD11	1.91	0.52
2:G:231:LEU:HD13	2:J:271:ARG:HB3	1.91	0.52
2:J:182:ILE:HG22	2:J:212:CYS:HB2	1.92	0.52
1:A:95:MET:HG3	1:A:152:ILE:HG12	1.90	0.52
1:A:106:ASN:HB3	1:A:143:LYS:NZ	2.24	0.52
1:A:236:ALA:HB1	1:B:453:MET:CB	2.40	0.52
1:D:298:SER:O	1:D:301:ASN:HB3	2.10	0.52
1:F:517:VAL:HG21	1:F:667:VAL:HG22	1.92	0.52
2:I:18:GLU:HA	2:I:21:VAL:HG12	1.90	0.52
2:I:116:ARG:HH11	2:I:116:ARG:HG3	1.72	0.52
2:I:203:LYS:HE2	5:M:161:ARG:NH1	2.22	0.52
3:K:53:VAL:HG23	4:L:226:GLN:HE22	1.73	0.52
1:A:678:GLU:O	1:A:681:GLU:HG2	2.09	0.52
1:B:267:THR:HA	1:B:372:MET:SD	2.49	0.52
1:E:674:GLU:O	1:E:677:LEU:HB2	2.09	0.52
1:F:538:SER:OG	1:F:661:PHE:HD1	1.91	0.52

Continued on next page...

Continued from previous page...

Atom-1	Atom-2	Interatomic distance (Å)	Clash overlap (Å)
1:F:707:ILE:O	1:F:710:LEU:HB3	2.10	0.52
2:I:219:LEU:H	2:I:219:LEU:HD23	1.74	0.52
2:J:92:PHE:HA	2:J:95:ALA:HB3	1.90	0.52
4:L:207:ASN:O	4:L:210:ARG:HB2	2.09	0.52
1:A:184:ALA:HB1	1:A:200:LYS:O	2.09	0.52
1:A:454:ASN:HA	1:F:232:ARG:NH2	2.25	0.52
1:B:533:ARG:HD2	1:C:711:LEU:HD13	1.92	0.52
1:C:46:ILE:HD12	1:C:174:VAL:HG21	1.92	0.52
1:D:543:GLY:N	1:D:549:LYS:HD3	2.22	0.52
1:D:681:GLU:HG2	1:D:691:ARG:NH1	2.25	0.52
1:D:690:GLU:O	1:D:693:THR:OG1	2.24	0.52
2:H:80:ASP:OD2	5:M:191:ARG:NH2	2.42	0.52
1:A:300:ALA:HA	1:A:303:ARG:HG2	1.90	0.52
1:A:611:TYR:CE2	1:A:651:VAL:HG11	2.45	0.52
1:A:677:LEU:HG	1:A:695:ALA:HB2	1.90	0.52
1:A:686:PHE:O	1:A:691:ARG:NH2	2.43	0.52
1:C:686:PHE:CE1	1:C:714:ILE:HG23	2.44	0.52
1:C:690:GLU:CB	1:C:726:VAL:HG21	2.40	0.52
1:E:136:LEU:N	1:E:136:LEU:HD23	2.25	0.52
1:E:653:GLN:OE1	1:E:658:LEU:HD23	2.09	0.52
2:G:101:ILE:HG21	2:G:135:LEU:HD11	1.92	0.52
2:I:228:TYR:OH	2:I:237:ASP:OD1	2.22	0.52
3:K:82:ALA:HB1	3:K:86:ARG:HH12	1.75	0.52
5:M:29:THR:HA	5:M:32:MET:CE	2.40	0.52
1:A:531:SER:O	1:A:639:LYS:HE2	2.10	0.52
1:C:20:ASN:ND2	1:C:66:GLN:HE21	2.08	0.52
1:D:312:GLU:CD	1:D:323:HIS:ND1	2.63	0.52
1:E:128:GLN:O	1:E:176:LEU:HD12	2.10	0.52
1:F:309:ALA:HA	1:F:312:GLU:OE1	2.10	0.52
1:F:503:ILE:HG22	1:F:506:GLY:H	1.73	0.52
2:H:124:HIS:HE1	2:H:147:GLN:HB3	1.75	0.52
4:L:233:ILE:O	4:L:237:VAL:HG23	2.10	0.52
1:B:26:GLU:HG2	1:B:51:THR:HB	1.92	0.52
1:E:516:ARG:O	1:E:519:ASP:OD1	2.27	0.52
3:K:59:LYS:HD3	5:M:178:ILE:HB	1.91	0.52
1:B:128:GLN:O	1:B:176:LEU:HD12	2.10	0.52
1:C:658:LEU:HD11	1:C:664:THR:HG21	1.90	0.52
1:D:721:ASP:O	1:D:725:ARG:HG3	2.09	0.52
2:G:197:LEU:HD22	5:M:45:ARG:CZ	2.40	0.52
2:H:69:ALA:HB1	2:H:85:PHE:CE1	2.45	0.52
2:I:216:ILE:HG13	2:I:218:MET:H	1.75	0.52

Continued on next page...

Continued from previous page...

Atom-1	Atom-2	Interatomic distance (Å)	Clash overlap (Å)
2:J:108:ILE:HD12	2:J:127:ILE:HD12	1.91	0.52
5:M:149:ASN:O	5:M:153:VAL:HG23	2.09	0.52
1:A:650:ASP:OD1	1:A:650:ASP:N	2.43	0.51
1:C:247:GLN:HA	1:D:417:HIS:CD2	2.45	0.51
1:C:331:ASP:HA	1:C:379:ILE:CD1	2.41	0.51
1:D:18:LEU:HA	1:D:137:VAL:HG23	1.91	0.51
1:D:593:TYR:OH	1:D:632:LYS:HD2	2.10	0.51
1:F:307:ALA:HA	1:F:310:GLU:HG2	1.92	0.51
1:F:589:PHE:CD2	1:F:629:LEU:HD22	2.45	0.51
1:F:608:LEU:HD12	1:F:609:LEU:N	2.24	0.51
2:I:49:ALA:HB2	2:I:64:ALA:HB3	1.91	0.51
2:J:219:LEU:HD12	2:J:223:LEU:HB2	1.92	0.51
1:D:626:LEU:HB3	1:D:657:MET:HE3	1.92	0.51
2:G:231:LEU:HB2	2:G:234:ALA:CB	2.40	0.51
2:H:40:GLU:O	2:H:44:ILE:HG12	2.10	0.51
2:I:182:ILE:O	2:I:186:GLU:HG2	2.11	0.51
4:L:202:ILE:CD1	5:M:25:SER:HB3	2.40	0.51
1:A:101:PHE:HE1	1:A:193:LEU:HB2	1.75	0.51
1:C:560:SER:HB2	1:C:562:PHE:CE1	2.45	0.51
1:E:327:PHE:HB2	1:E:330:ILE:CG2	2.39	0.51
2:H:38:ILE:CD1	2:H:71:LEU:HB3	2.38	0.51
2:H:118:THR:O	2:H:122:LYS:HG2	2.09	0.51
2:H:159:SER:OG	3:K:54:LEU:HB3	2.10	0.51
1:C:24:VAL:O	1:C:51:THR:HA	2.11	0.51
1:D:95:MET:HG3	1:D:152:ILE:HG12	1.93	0.51
1:D:143:LYS:HB3	1:D:145:PHE:HE1	1.74	0.51
1:D:258:LEU:HB2	1:D:395:ILE:HD11	1.91	0.51
1:E:236:ALA:O	1:E:239:VAL:HG12	2.09	0.51
1:F:236:ALA:O	1:F:239:VAL:HG12	2.11	0.51
1:F:327:PHE:CZ	1:F:369:VAL:HG21	2.46	0.51
2:H:167:LYS:HE2	2:H:171:TYR:HE2	1.74	0.51
1:A:231:PHE:CE1	1:A:235:PHE:HE2	2.28	0.51
1:A:676:LEU:CD1	1:A:710:LEU:HD11	2.40	0.51
1:C:383:LEU:HD22	1:C:388:ARG:HD2	1.93	0.51
1:D:509:LYS:HE2	1:D:515:THR:HG22	1.92	0.51
1:D:609:LEU:CD1	1:D:611:TYR:HB2	2.41	0.51
2:G:167:LYS:HE2	2:G:171:TYR:HE2	1.75	0.51
2:H:57:ASN:O	2:H:59:SER:N	2.43	0.51
2:H:72:HIS:CE1	2:H:80:ASP:HB2	2.42	0.51
3:K:36:GLN:HA	4:L:205:LEU:HD13	1.92	0.51
5:M:46:THR:O	5:M:50:LEU:HG	2.09	0.51

Continued on next page...

Continued from previous page...

Atom-1	Atom-2	Interatomic distance (Å)	Clash overlap (Å)
1:D:527:GLN:NE2	1:E:715:GLU:HG3	2.24	0.51
1:E:284:VAL:O	1:E:326:ILE:HG12	2.09	0.51
1:F:101:PHE:CB	1:F:107:ILE:HG12	2.40	0.51
2:I:142:ILE:HG23	2:I:168:VAL:HG13	1.93	0.51
2:I:219:LEU:HB2	2:I:222:LYS:CB	2.40	0.51
1:B:136:LEU:N	1:B:136:LEU:HD23	2.26	0.51
1:C:101:PHE:CD2	1:C:107:ILE:HA	2.46	0.51
1:C:728:LYS:HE3	1:C:732:LEU:HD21	1.93	0.51
2:J:244:MET:O	2:J:248:LEU:HG	2.10	0.51
3:K:77:PHE:CE2	4:L:247:ALA:HB1	2.46	0.51
5:M:25:SER:O	5:M:29:THR:HG23	2.11	0.51
5:M:28:SER:HA	5:M:31:ARG:CZ	2.41	0.51
1:B:423:ASP:C	1:B:479:ASP:N	2.64	0.51
1:C:544:PRO:HG2	1:C:669:ASN:CG	2.31	0.51
1:D:407:LEU:HB2	1:D:426:ILE:HG23	1.92	0.51
1:D:604:ASP:HB3	1:D:607:ARG:HB2	1.92	0.51
2:H:67:GLN:O	2:H:71:LEU:HG	2.11	0.51
2:H:127:ILE:HG23	2:H:131:TYR:CE1	2.46	0.51
1:A:222:GLY:O	1:A:224:ASP:N	2.43	0.51
1:A:246:GLU:O	1:B:413:ARG:NH1	2.41	0.51
1:C:45:TYR:CE2	1:C:70:ALA:HA	2.45	0.51
1:D:98:GLU:HB3	1:D:148:LEU:HB3	1.93	0.51
1:E:503:ILE:HG12	1:E:507:ILE:HD11	1.93	0.51
1:F:222:GLY:HA3	1:F:399:ASP:OD2	2.11	0.51
1:F:524:LEU:HD13	1:F:539:VAL:HG22	1.91	0.51
2:G:53:LYS:HE3	2:H:117:PHE:CE2	2.46	0.51
2:G:235:PHE:CB	5:M:31:ARG:HG2	2.41	0.51
2:I:124:HIS:CE1	2:I:147:GLN:HB3	2.42	0.51
1:B:578:GLU:HG3	1:B:619:SER:HB2	1.93	0.51
1:C:611:TYR:CZ	1:C:651:VAL:HG11	2.45	0.51
1:E:263:GLY:O	1:E:439:ALA:HB3	2.11	0.51
1:E:352:ASN:HA	1:E:355:LEU:HD12	1.93	0.51
1:E:436:PHE:HB3	1:E:440:GLU:CB	2.41	0.51
2:G:78:LYS:HB3	2:G:110:ILE:HG23	1.92	0.51
2:G:179:GLN:O	2:G:182:ILE:HG12	2.11	0.51
2:J:188:VAL:HG13	2:J:205:TYR:CD2	2.46	0.51
3:K:53:VAL:CG2	4:L:226:GLN:HE22	2.24	0.51
5:M:17:ARG:O	5:M:21:LEU:HG	2.10	0.51
1:A:242:PRO:HD2	1:A:243:GLU:OE1	2.11	0.50
1:A:356:SER:CB	1:B:288:PRO:HD3	2.40	0.50
1:A:628:VAL:CG1	1:B:571:ASP:HA	2.41	0.50

Continued on next page...

Continued from previous page...

Atom-1	Atom-2	Interatomic distance (Å)	Clash overlap (Å)
1:A:709:LYS:HE2	1:A:709:LYS:HA	1.93	0.50
1:C:233:ARG:CZ	1:C:233:ARG:HB2	2.41	0.50
1:C:386:PRO:HA	1:C:390:GLU:CA	2.35	0.50
1:E:184:ALA:HB1	1:E:200:LYS:O	2.10	0.50
1:E:260:GLY:HA3	1:E:266:LYS:HD3	1.93	0.50
1:E:310:GLU:OE2	1:E:357:LYS:NZ	2.44	0.50
1:F:522:GLU:OE2	1:F:526:GLN:HG2	2.10	0.50
4:L:226:GLN:HA	4:L:229:MET:CE	2.40	0.50
5:M:200:THR:HG22	5:M:200:THR:O	2.12	0.50
1:B:540:LEU:HD11	1:B:649:LYS:HZ2	1.75	0.50
1:C:730:LEU:O	1:C:734:ARG:HG3	2.11	0.50
1:D:190:ASN:HB3	1:D:316:LEU:HG	1.93	0.50
1:F:258:LEU:CB	1:F:395:ILE:HD11	2.41	0.50
2:I:230:GLU:HG3	2:I:237:ASP:CB	2.40	0.50
1:A:673:GLY:O	1:A:677:LEU:HD22	2.10	0.50
1:A:721:ASP:O	1:A:725:ARG:HG3	2.12	0.50
1:D:312:GLU:CG	1:D:313:GLN:N	2.74	0.50
1:D:687:LYS:O	1:D:691:ARG:HG3	2.11	0.50
1:E:620:ASN:HD21	1:F:617:ARG:HB3	1.77	0.50
2:G:117:PHE:CD2	2:J:53:LYS:HE3	2.46	0.50
2:G:188:VAL:HG13	2:G:205:TYR:CD2	2.44	0.50
4:L:240:ALA:O	4:L:244:VAL:HG23	2.12	0.50
1:B:264:CYS:HA	1:B:437:SER:HB2	1.93	0.50
1:B:686:PHE:HE1	1:B:714:ILE:HG23	1.76	0.50
1:D:11:CYS:SG	1:D:17:SER:HB2	2.51	0.50
1:D:233:ARG:HA	1:E:450:SER:HB2	1.94	0.50
1:D:611:TYR:CE2	1:D:613:PRO:HA	2.47	0.50
1:E:73:SER:O	1:E:76:GLN:HG2	2.11	0.50
1:E:242:PRO:HD2	1:E:243:GLU:H	1.76	0.50
1:E:581:LYS:NZ	1:E:610:ASP:OD1	2.41	0.50
1:F:632:LYS:HD2	1:F:633:ALA:H	1.76	0.50
2:G:104:LEU:HB3	2:G:127:ILE:CD1	2.41	0.50
1:A:610:ASP:HA	1:F:624:GLN:NE2	2.27	0.50
1:B:542:GLU:OE1	1:B:649:LYS:HD3	2.12	0.50
1:B:552:LEU:O	1:B:556:ILE:HG13	2.11	0.50
1:C:236:ALA:HB1	1:D:453:MET:CB	2.37	0.50
1:C:445:VAL:HG12	1:C:449:GLN:HE22	1.77	0.50
1:D:268:LEU:HA	1:D:271:ARG:CD	2.42	0.50
1:D:713:LEU:HD21	1:D:732:LEU:HB3	1.93	0.50
1:E:281:GLU:N	1:E:282:PRO:HA	2.27	0.50
1:F:605:ILE:HD11	1:F:644:GLY:HA3	1.93	0.50

Continued on next page...

Continued from previous page...

Atom-1	Atom-2	Interatomic distance (Å)	Clash overlap (Å)
2:H:277:THR:O	2:H:281:LEU:HB2	2.12	0.50
2:I:79:HIS:CD2	5:M:69:GLN:HG3	2.47	0.50
3:K:39:VAL:CG1	4:L:209:ILE:HG12	2.41	0.50
4:L:219:MET:O	4:L:223:VAL:HG23	2.11	0.50
1:A:688:ASP:OD1	1:A:689:LYS:N	2.44	0.50
1:B:20:ASN:ND2	1:B:66:GLN:HE21	2.09	0.50
1:B:531:SER:CB	1:B:639:LYS:HD3	2.40	0.50
1:B:589:PHE:CE1	1:B:600:VAL:HG11	2.47	0.50
1:C:511:GLY:C	1:C:513:PRO:HD2	2.32	0.50
1:C:688:ASP:OD1	1:C:691:ARG:NH2	2.31	0.50
1:E:666:HIS:CD2	1:E:668:PRO:HD3	2.46	0.50
1:F:256:ILE:CG1	1:F:370:ILE:HG22	2.35	0.50
1:F:512:ASP:OD1	1:F:513:PRO:HD3	2.12	0.50
1:F:609:LEU:HD21	1:F:623:LEU:HD13	1.93	0.50
2:H:75:LEU:O	2:H:76:GLN:HB3	2.12	0.50
2:I:178:TYR:OH	2:I:282:ARG:HG2	2.12	0.50
2:J:235:PHE:CG	5:M:152:GLN:HA	2.46	0.50
1:A:428:GLU:O	1:A:431:VAL:HG12	2.11	0.50
1:A:611:TYR:HA	1:A:618:PHE:HB3	1.94	0.50
1:B:309:ALA:HB1	1:B:367:ILE:HG21	1.94	0.50
1:D:24:VAL:O	1:D:51:THR:HA	2.12	0.50
1:D:567:ILE:HG23	1:D:601:VAL:HB	1.94	0.50
1:D:589:PHE:CE2	1:D:629:LEU:HD13	2.47	0.50
1:E:236:ALA:HA	1:E:239:VAL:HG12	1.94	0.50
1:A:198:LYS:HB2	1:A:198:LYS:NZ	2.26	0.50
1:A:227:PHE:CE1	1:A:273:ILE:HD13	2.46	0.50
1:A:502:TYR:O	1:A:551:ALA:HB1	2.11	0.50
1:B:352:ASN:HA	1:B:355:LEU:HD12	1.93	0.50
1:C:136:LEU:N	1:C:136:LEU:HD23	2.26	0.50
1:F:559:GLU:HA	1:F:559:GLU:OE1	2.11	0.50
2:G:233:PRO:HB2	2:J:271:ARG:HG2	1.94	0.50
2:J:184:ILE:O	2:J:188:VAL:HG12	2.12	0.50
3:K:32:LEU:HD11	4:L:202:ILE:HG12	1.94	0.50
1:A:103:GLN:O	1:A:107:ILE:HG13	2.11	0.50
1:A:286:ASN:HB2	1:A:327:PHE:CB	2.41	0.50
1:A:315:ARG:O	1:A:316:LEU:HD12	2.12	0.50
1:A:509:LYS:HE3	1:A:514:VAL:HG12	1.94	0.50
1:B:98:GLU:HB3	1:B:148:LEU:HB3	1.93	0.50
1:C:388:ARG:NH1	1:C:388:ARG:HB2	2.27	0.50
1:C:569:SER:HB3	1:C:572:LYS:HG2	1.94	0.50
1:C:689:LYS:O	1:C:692:THR:OG1	2.17	0.50

Continued on next page...

Continued from previous page...

Atom-1	Atom-2	Interatomic distance (Å)	Clash overlap (Å)
1:D:560:SER:HB2	1:D:562:PHE:CD1	2.46	0.50
1:F:18:LEU:HA	1:F:137:VAL:HG23	1.93	0.50
1:F:136:LEU:N	1:F:136:LEU:HD23	2.26	0.50
1:F:710:LEU:O	1:F:714:ILE:HG13	2.12	0.50
5:M:75:GLU:O	5:M:79:LYS:HG2	2.12	0.50
1:A:283:LYS:HA	1:A:324:ILE:O	2.12	0.49
1:A:596:GLN:HA	1:A:638:ARG:HD3	1.94	0.49
1:B:414:MET:N	1:B:414:MET:HE2	2.27	0.49
1:E:428:GLU:O	1:E:431:VAL:HG12	2.12	0.49
1:E:506:GLY:O	1:E:508:ILE:N	2.45	0.49
1:E:673:GLY:HA3	1:E:698:VAL:HB	1.93	0.49
2:G:185:TYR:HA	2:G:188:VAL:HG12	1.94	0.49
1:A:575:GLY:HA3	1:F:586:LYS:CE	2.43	0.49
1:B:265:GLY:O	1:B:268:LEU:HG	2.11	0.49
1:C:349:THR:O	1:C:352:ASN:HB3	2.12	0.49
1:C:688:ASP:HA	1:C:691:ARG:NH1	2.27	0.49
1:D:149:VAL:HG11	1:D:152:ILE:HD11	1.93	0.49
1:D:690:GLU:O	1:D:694:ILE:HG13	2.12	0.49
1:F:720:MET:HB3	1:F:724:TYR:HB2	1.94	0.49
2:H:256:VAL:HG21	2:H:288:GLN:HG3	1.94	0.49
2:J:216:ILE:HG13	2:J:218:MET:H	1.76	0.49
1:A:114:THR:HG21	1:A:200:LYS:HG2	1.95	0.49
1:A:247:GLN:O	1:B:413:ARG:NH1	2.46	0.49
1:A:611:TYR:CE1	1:A:616:PRO:HB2	2.46	0.49
1:B:315:ARG:HG3	1:B:316:LEU:HD12	1.94	0.49
1:C:242:PRO:HD2	1:C:243:GLU:H	1.77	0.49
1:D:564:PHE:HB3	1:D:598:SER:CB	2.42	0.49
1:D:628:VAL:HG11	1:E:574:ILE:CG2	2.42	0.49
1:E:267:THR:HA	1:E:372:MET:SD	2.52	0.49
2:G:149:ALA:HB2	2:G:164:CYS:HB2	1.93	0.49
2:H:159:SER:HB3	3:K:58:GLN:OE1	2.11	0.49
1:A:153:GLU:OE1	1:A:169:ARG:HD3	2.13	0.49
1:A:540:LEU:HD12	1:A:644:GLY:O	2.13	0.49
1:A:624:GLN:OE1	1:A:624:GLN:HA	2.13	0.49
1:B:380:ASP:OD1	1:B:382:ALA:N	2.41	0.49
1:B:549:LYS:NZ	1:B:647:SER:HA	2.26	0.49
1:C:95:MET:HG3	1:C:152:ILE:HG12	1.94	0.49
1:D:527:GLN:HA	1:E:719:GLN:HG3	1.94	0.49
1:D:528:THR:CB	1:D:641:LEU:HD12	2.42	0.49
1:F:184:ALA:HB1	1:F:200:LYS:O	2.12	0.49
1:F:257:LEU:HB2	1:F:389:LEU:HD13	1.95	0.49

Continued on next page...

Continued from previous page...

Atom-1	Atom-2	Interatomic distance (Å)	Clash overlap (Å)
2:G:243:LEU:HD22	2:G:266:TYR:CD2	2.48	0.49
2:H:260:THR:HG21	2:H:284:LYS:HE3	1.93	0.49
2:J:128:ALA:HB2	2:J:144:HIS:HB2	1.93	0.49
1:A:397:LEU:CB	1:A:398:PRO:CD	2.90	0.49
1:A:652:LEU:HA	1:A:655:MET:SD	2.52	0.49
1:A:719:GLN:HG2	1:F:523:LEU:HD21	1.92	0.49
1:F:98:GLU:HB3	1:F:148:LEU:HB3	1.94	0.49
1:F:113:ASP:O	1:F:117:MET:HG3	2.13	0.49
2:G:123:HIS:O	2:G:127:ILE:HG12	2.12	0.49
3:K:55:GLU:HB3	3:K:59:LYS:NZ	2.28	0.49
1:A:69:TRP:NE1	1:A:134:GLN:HA	2.27	0.49
1:B:353:GLN:OE1	1:C:288:PRO:HG2	2.13	0.49
1:B:533:ARG:HG3	1:B:534:THR:N	2.25	0.49
1:E:397:LEU:HD22	1:E:398:PRO:HD2	1.95	0.49
1:F:261:PRO:O	1:F:264:CYS:HB2	2.11	0.49
1:C:315:ARG:HB2	1:C:316:LEU:HD12	1.95	0.49
1:E:586:LYS:NZ	1:F:575:GLY:HA3	2.28	0.49
1:F:326:ILE:HG22	1:F:370:ILE:CG1	2.41	0.49
1:F:686:PHE:CE1	1:F:714:ILE:HG23	2.48	0.49
2:G:239:ARG:HH11	4:L:210:ARG:HH12	1.59	0.49
2:H:45:TYR:HB2	2:H:68:ALA:HB2	1.94	0.49
2:H:147:GLN:HG2	2:H:151:TYR:CE2	2.47	0.49
2:I:21:VAL:HG21	2:I:71:LEU:HD22	1.94	0.49
1:B:236:ALA:O	1:B:239:VAL:HG12	2.13	0.49
1:B:606:GLU:OE1	1:B:606:GLU:N	2.45	0.49
1:C:128:GLN:O	1:C:176:LEU:HD12	2.11	0.49
1:C:533:ARG:HB2	1:D:715:GLU:OE1	2.13	0.49
1:D:257:LEU:HB2	1:D:389:LEU:HD13	1.95	0.49
1:D:536:LEU:HD21	1:D:630:LEU:O	2.12	0.49
1:E:598:SER:O	1:E:640:LEU:HA	2.13	0.49
2:G:182:ILE:CG2	2:G:212:CYS:HB2	2.42	0.49
2:G:244:MET:O	2:G:248:LEU:HG	2.13	0.49
2:H:195:SER:C	2:H:197:LEU:H	2.15	0.49
2:J:47:ARG:O	2:J:50:ASN:HB3	2.13	0.49
1:A:247:GLN:O	1:B:414:MET:CE	2.60	0.49
1:A:531:SER:OG	1:B:715:GLU:OE1	2.30	0.49
1:D:627:LEU:CD2	1:D:657:MET:HG3	2.42	0.49
1:D:688:ASP:O	1:D:692:THR:HG23	2.12	0.49
1:E:569:SER:HB2	1:E:572:LYS:HG2	1.95	0.49
1:F:38:ARG:HG2	1:F:38:ARG:HH11	1.78	0.49
1:F:324:ILE:HG12	1:F:368:LEU:HD11	1.94	0.49

Continued on next page...

Continued from previous page...

Atom-1	Atom-2	Interatomic distance (Å)	Clash overlap (Å)
1:F:436:PHE:HB3	1:F:440:GLU:HB2	1.95	0.49
1:F:615:GLY:HA3	1:F:616:PRO:C	2.33	0.49
1:A:503:ILE:HG22	1:A:506:GLY:H	1.78	0.49
1:C:86:ASP:C	1:C:88:ALA:H	2.15	0.49
1:C:512:ASP:N	1:C:513:PRO:CD	2.76	0.49
1:C:586:LYS:NZ	1:D:574:ILE:O	2.40	0.49
1:D:242:PRO:HD2	1:D:243:GLU:H	1.78	0.49
1:D:547:SER:HG	1:D:549:LYS:HG3	1.77	0.49
1:D:552:LEU:O	1:D:556:ILE:HG13	2.13	0.49
1:F:653:GLN:HA	1:F:658:LEU:HB3	1.94	0.49
2:J:112:THR:HG23	2:J:117:PHE:CE1	2.45	0.49
5:M:41:ASP:O	5:M:45:ARG:HD3	2.13	0.49
1:A:231:PHE:CD2	1:A:235:PHE:HD2	2.31	0.48
1:A:457:ILE:HD12	1:F:232:ARG:NH2	2.28	0.48
1:A:598:SER:O	1:A:640:LEU:HA	2.13	0.48
1:C:231:PHE:CE1	1:C:235:PHE:HD2	2.30	0.48
1:C:284:VAL:HB	1:C:325:ILE:HA	1.95	0.48
1:D:686:PHE:HB2	1:D:691:ARG:CG	2.43	0.48
1:E:697:GLN:HG3	1:E:730:LEU:CD1	2.43	0.48
2:H:164:CYS:O	2:H:168:VAL:HG23	2.13	0.48
2:H:177:GLN:OE1	2:H:180:LYS:HD3	2.13	0.48
2:I:50:ASN:HD21	2:J:115:GLY:CA	2.25	0.48
2:I:118:THR:O	2:I:122:LYS:HG2	2.13	0.48
2:I:167:LYS:HE2	2:I:171:TYR:HE2	1.78	0.48
1:A:383:LEU:O	1:A:389:LEU:HB2	2.13	0.48
1:B:440:GLU:O	1:B:444:LEU:HG	2.13	0.48
1:B:533:ARG:HG3	1:B:534:THR:HG23	1.95	0.48
1:D:602:VAL:O	1:D:644:GLY:HA2	2.13	0.48
1:F:236:ALA:HA	1:F:239:VAL:CG1	2.43	0.48
2:G:266:TYR:CZ	2:G:270:SER:HB2	2.48	0.48
5:M:142:ARG:O	5:M:146:MET:HB2	2.12	0.48
1:A:16:LEU:HD11	1:A:52:HIS:HD2	1.78	0.48
1:A:322:LEU:HD12	1:A:323:HIS:N	2.28	0.48
1:A:612:VAL:HG11	1:F:618:PHE:HZ	1.78	0.48
1:B:23:VAL:HG12	1:B:55:VAL:CG2	2.43	0.48
1:B:45:TYR:CE2	1:B:70:ALA:HA	2.49	0.48
1:B:87:LYS:C	1:B:89:LYS:H	2.17	0.48
1:C:122:ILE:O	1:C:126:ASN:HB3	2.12	0.48
1:D:652:LEU:HD13	1:D:657:MET:HB3	1.94	0.48
1:D:681:GLU:HG2	1:D:691:ARG:CZ	2.43	0.48
1:E:627:LEU:HG	1:E:657:MET:CE	2.43	0.48

Continued on next page...

Continued from previous page...

Atom-1	Atom-2	Interatomic distance (Å)	Clash overlap (Å)
1:E:705:ILE:HD13	1:E:710:LEU:HD13	1.95	0.48
2:J:195:SER:C	2:J:197:LEU:H	2.17	0.48
1:A:196:ILE:HD12	1:A:316:LEU:HD22	1.96	0.48
1:A:403:ARG:O	1:A:407:LEU:HG	2.13	0.48
1:B:43:HIS:HB3	1:B:45:TYR:HE1	1.79	0.48
1:B:284:VAL:O	1:B:326:ILE:HG12	2.13	0.48
1:C:322:LEU:HD12	1:C:324:ILE:HD11	1.94	0.48
1:D:564:PHE:HB3	1:D:598:SER:HB3	1.95	0.48
1:D:606:GLU:O	1:D:610:ASP:N	2.46	0.48
1:E:95:MET:CE	1:E:97:ILE:HD11	2.42	0.48
1:E:307:ALA:HA	1:E:310:GLU:HG2	1.95	0.48
2:G:118:THR:O	2:G:122:LYS:HG2	2.12	0.48
2:I:69:ALA:HB1	2:I:85:PHE:CE1	2.48	0.48
3:K:35:THR:O	3:K:39:VAL:HG23	2.13	0.48
5:M:163:MET:O	5:M:167:MET:HG2	2.13	0.48
1:A:104:LYS:C	1:A:106:ASN:H	2.17	0.48
1:B:67:ARG:HH11	1:B:67:ARG:HB2	1.79	0.48
1:C:656:GLU:OE2	1:D:648:ARG:NH1	2.46	0.48
1:F:539:VAL:CB	1:F:643:ILE:HG12	2.39	0.48
2:H:256:VAL:HG21	2:H:288:GLN:CG	2.43	0.48
4:L:237:VAL:CG2	5:M:60:VAL:HG13	2.43	0.48
1:A:411:THR:HG21	1:A:426:ILE:HD11	1.95	0.48
1:A:436:PHE:HA	1:A:440:GLU:OE2	2.14	0.48
1:B:36:ILE:HG23	1:B:36:ILE:O	2.13	0.48
1:B:64:LEU:O	1:B:68:LYS:HG3	2.14	0.48
1:B:256:ILE:O	1:B:370:ILE:HA	2.14	0.48
1:B:528:THR:HG21	1:B:641:LEU:HD13	1.96	0.48
1:C:64:LEU:HB2	1:C:67:ARG:HH21	1.79	0.48
1:C:611:TYR:HE1	1:C:616:PRO:HB2	1.78	0.48
1:D:402:GLY:HA2	1:D:405:GLN:OE1	2.14	0.48
1:D:655:MET:O	1:D:656:GLU:HB2	2.13	0.48
1:E:726:VAL:O	1:E:730:LEU:HG	2.14	0.48
2:G:246:LYS:NZ	2:G:258:SER:HB3	2.29	0.48
2:H:160:SER:OG	3:K:58:GLN:NE2	2.41	0.48
3:K:85:LYS:HG3	3:K:89:TRP:HE3	1.79	0.48
1:C:612:VAL:CG2	1:C:613:PRO:HD2	2.44	0.48
1:D:582:CYS:O	1:D:586:LYS:HG3	2.14	0.48
1:F:281:GLU:N	1:F:282:PRO:HA	2.29	0.48
1:F:542:GLU:O	1:F:666:HIS:ND1	2.46	0.48
1:F:658:LEU:HA	1:F:661:PHE:HD2	1.79	0.48
2:G:231:LEU:HD22	2:J:271:ARG:NH1	2.29	0.48

Continued on next page...

Continued from previous page...

Atom-1	Atom-2	Interatomic distance (Å)	Clash overlap (Å)
2:I:81:ALA:O	2:I:85:PHE:HD1	1.95	0.48
1:A:315:ARG:C	1:A:316:LEU:HD12	2.34	0.48
1:A:423:ASP:O	1:A:479:ASP:N	2.46	0.48
1:A:715:GLU:HG3	1:F:527:GLN:NE2	2.27	0.48
1:D:542:GLU:OE2	1:D:649:LYS:HD2	2.14	0.48
1:E:248:MET:HA	1:F:449:GLN:OE1	2.13	0.48
1:F:653:GLN:HB3	1:F:658:LEU:HD23	1.96	0.48
2:G:17:ALA:O	2:G:21:VAL:HG12	2.14	0.48
2:G:101:ILE:HG13	2:G:102:ASN:H	1.79	0.48
2:G:239:ARG:HH11	4:L:210:ARG:NH1	2.10	0.48
2:J:200:TYR:O	2:J:203:LYS:HE2	2.13	0.48
1:B:67:ARG:HH11	1:B:67:ARG:CB	2.27	0.48
1:B:67:ARG:HB3	2:I:218:MET:SD	2.53	0.48
1:B:545:PRO:O	1:B:546:HIS:HB2	2.13	0.48
1:C:122:ILE:HD11	1:C:183:VAL:HG23	1.96	0.48
1:C:576:PHE:HB3	1:C:580:ALA:HB3	1.96	0.48
1:D:358:ILE:CD1	1:D:388:ARG:HB3	2.42	0.48
1:D:530:ASN:ND2	1:E:719:GLN:OE1	2.40	0.48
1:D:609:LEU:HD12	1:D:611:TYR:H	1.77	0.48
1:E:721:ASP:HB2	1:E:724:TYR:CD2	2.48	0.48
2:H:281:LEU:O	2:H:285:LYS:HG3	2.14	0.48
2:I:138:VAL:O	2:I:142:ILE:HG13	2.14	0.48
1:A:97:ILE:HG21	1:A:147:LEU:HD22	1.94	0.48
1:B:74:ILE:HG13	2:I:218:MET:CE	2.44	0.48
1:B:232:ARG:O	1:B:236:ALA:HB3	2.14	0.48
1:C:436:PHE:CD1	1:C:436:PHE:N	2.82	0.48
1:C:590:ASP:HA	1:C:593:TYR:HD2	1.77	0.48
1:D:184:ALA:HB1	1:D:200:LYS:O	2.14	0.48
1:F:86:ASP:C	1:F:88:ALA:H	2.17	0.48
2:I:98:GLN:CD	2:I:98:GLN:H	2.17	0.48
2:J:232:PHE:O	2:J:234:ALA:N	2.47	0.48
1:A:104:LYS:HA	1:A:107:ILE:HG13	1.94	0.47
1:A:113:ASP:OD2	1:A:316:LEU:HD11	2.14	0.47
1:A:258:LEU:HD12	1:A:258:LEU:O	2.13	0.47
1:A:445:VAL:O	1:A:449:GLN:HG2	2.14	0.47
1:B:541:LEU:HA	1:B:665:ILE:O	2.14	0.47
1:B:593:TYR:O	1:B:638:ARG:NE	2.46	0.47
1:C:265:GLY:O	1:C:268:LEU:HG	2.14	0.47
1:D:499:TYR:N	1:D:499:TYR:CD1	2.80	0.47
1:D:635:PRO:O	1:D:638:ARG:HB2	2.14	0.47
1:F:286:ASN:OD1	1:F:327:PHE:HD1	1.97	0.47

Continued on next page...

Continued from previous page...

Atom-1	Atom-2	Interatomic distance (Å)	Clash overlap (Å)
1:F:440:GLU:O	1:F:444:LEU:HG	2.14	0.47
1:F:635:PRO:HB2	1:F:638:ARG:NH1	2.29	0.47
2:I:287:ILE:O	2:I:291:GLU:HG3	2.13	0.47
2:J:223:LEU:O	2:J:227:LYS:HG3	2.14	0.47
1:B:516:ARG:O	1:B:519:ASP:OD1	2.32	0.47
1:B:576:PHE:HB2	1:B:581:LYS:HG3	1.96	0.47
1:C:237:SER:OG	1:C:252:HIS:ND1	2.41	0.47
1:C:270:ALA:O	1:C:273:ILE:HG22	2.15	0.47
1:C:513:PRO:HA	1:C:516:ARG:HG2	1.95	0.47
1:D:527:GLN:NE2	1:E:715:GLU:C	2.66	0.47
1:D:578:GLU:OE1	1:D:621:LEU:HD13	2.15	0.47
1:E:64:LEU:N	1:E:67:ARG:NH2	2.59	0.47
1:E:404:LEU:HG	1:E:426:ILE:HG22	1.96	0.47
1:F:34:HIS:HB2	1:F:83:TYR:O	2.14	0.47
1:F:655:MET:O	1:F:656:GLU:CG	2.62	0.47
2:I:147:GLN:HG2	2:I:151:TYR:CE2	2.48	0.47
2:I:246:LYS:HZ1	2:I:258:SER:HB3	1.79	0.47
2:J:40:GLU:O	2:J:44:ILE:HG12	2.14	0.47
2:J:243:LEU:HD13	2:J:266:TYR:HB2	1.95	0.47
1:A:34:HIS:HB2	1:A:83:TYR:O	2.14	0.47
1:A:231:PHE:CE2	1:A:235:PHE:HD2	2.33	0.47
1:A:347:HIS:N	1:A:348:ASP:HA	2.29	0.47
1:A:489:LYS:N	1:A:490:PRO:HD2	2.29	0.47
1:C:135:GLN:HG2	1:C:148:LEU:HD13	1.97	0.47
1:C:609:LEU:O	1:C:610:ASP:HB2	2.14	0.47
1:D:593:TYR:HB3	1:D:635:PRO:HD3	1.96	0.47
1:D:669:ASN:OD1	1:D:669:ASN:N	2.47	0.47
1:F:396:GLY:O	1:F:397:LEU:HG	2.14	0.47
2:G:21:VAL:HG23	2:G:38:ILE:HD13	1.95	0.47
2:H:232:PHE:HB2	2:H:233:PRO:HD3	1.96	0.47
5:M:36:VAL:HG23	5:M:37:GLU:N	2.29	0.47
1:A:100:ASP:O	1:A:146:GLY:N	2.48	0.47
1:D:101:PHE:CD2	1:D:107:ILE:HA	2.48	0.47
1:F:557:ALA:HB2	1:F:601:VAL:HG21	1.96	0.47
2:J:188:VAL:HG22	2:J:205:TYR:HE2	1.79	0.47
1:A:64:LEU:O	1:A:68:LYS:HG3	2.15	0.47
1:A:91:CYS:O	1:A:154:ALA:HA	2.14	0.47
1:A:388:ARG:O	1:A:389:LEU:HD22	2.15	0.47
1:B:451:THR:HG22	1:B:455:ARG:HH21	1.79	0.47
1:C:618:PHE:HE1	1:C:620:ASN:OD1	1.97	0.47
1:D:265:GLY:O	1:D:268:LEU:HG	2.14	0.47

Continued on next page...

Continued from previous page...

Atom-1	Atom-2	Interatomic distance (Å)	Clash overlap (Å)
1:E:549:LYS:HD2	1:E:645:THR:HB	1.96	0.47
2:G:117:PHE:HD2	2:J:53:LYS:HE3	1.79	0.47
2:H:80:ASP:OD2	5:M:191:ARG:NH1	2.48	0.47
3:K:30:ARG:O	3:K:34:GLN:HB2	2.14	0.47
3:K:59:LYS:HE2	5:M:175:ASN:HB3	1.95	0.47
1:A:424:VAL:HG22	1:A:479:ASP:O	2.15	0.47
1:A:627:LEU:O	1:A:631:LYS:NZ	2.47	0.47
1:C:232:ARG:O	1:C:236:ALA:HB3	2.14	0.47
1:D:268:LEU:O	1:D:271:ARG:HG2	2.14	0.47
1:D:528:THR:HG22	1:D:597:LEU:HD11	1.95	0.47
1:D:690:GLU:HB2	1:D:726:VAL:CG2	2.44	0.47
1:E:303:ARG:CG	1:E:357:LYS:HE2	2.44	0.47
1:F:569:SER:O	1:F:572:LYS:HB2	2.14	0.47
2:G:276:LEU:O	2:G:280:LEU:HG	2.14	0.47
2:J:124:HIS:HE1	2:J:147:GLN:HB3	1.80	0.47
1:A:326:ILE:HG22	1:A:370:ILE:CG1	2.43	0.47
1:A:571:ASP:HA	1:A:574:ILE:HG23	1.95	0.47
1:A:617:ARG:HG3	1:A:617:ARG:NH1	2.29	0.47
1:B:523:LEU:HA	1:B:526:GLN:HG2	1.95	0.47
1:B:640:LEU:CD2	1:B:642:ILE:HG13	2.45	0.47
1:C:240:PHE:HZ	1:D:456:HIS:HB3	1.80	0.47
1:C:284:VAL:HG11	1:C:305:LEU:HD11	1.96	0.47
1:C:399:ASP:O	1:C:402:GLY:N	2.48	0.47
1:C:510:TRP:O	1:C:675:GLN:HG3	2.14	0.47
1:D:231:PHE:CD1	1:D:235:PHE:HD2	2.32	0.47
1:E:272:GLN:OE1	1:E:272:GLN:HA	2.15	0.47
1:E:289:GLU:C	1:E:291:LEU:H	2.14	0.47
1:E:406:ILE:HB	1:E:441:LEU:HD13	1.96	0.47
1:E:550:THR:HG23	1:E:603:ASP:OD1	2.14	0.47
1:E:633:ALA:HA	1:E:634:PRO:HD3	1.81	0.47
1:F:508:ILE:C	1:F:509:LYS:HD3	2.34	0.47
2:G:235:PHE:HB3	5:M:31:ARG:CG	2.45	0.47
2:H:243:LEU:HD22	2:H:266:TYR:CD2	2.49	0.47
2:I:72:HIS:HE1	2:I:80:ASP:HB2	1.80	0.47
2:J:203:LYS:NZ	2:J:236:SER:HB3	2.29	0.47
2:J:281:LEU:O	2:J:285:LYS:HG3	2.15	0.47
3:K:70:LEU:CD1	5:M:192:ILE:HD12	2.43	0.47
4:L:248:VAL:O	4:L:252:LYS:HG3	2.15	0.47
1:A:215:PHE:N	1:A:231:PHE:CZ	2.83	0.47
1:B:85:PHE:HE2	1:B:174:VAL:HG22	1.79	0.47
1:B:499:TYR:HA	1:B:502:TYR:CE2	2.50	0.47

Continued on next page...

Continued from previous page...

Atom-1	Atom-2	Interatomic distance (Å)	Clash overlap (Å)
1:C:285:VAL:HA	1:C:326:ILE:HG13	1.97	0.47
1:C:353:GLN:HA	1:D:288:PRO:CG	2.44	0.47
1:C:511:GLY:CA	1:C:513:PRO:HD2	2.45	0.47
1:D:330:ILE:HD12	1:D:331:ASP:N	2.30	0.47
1:D:546:HIS:HB3	1:D:708:LYS:HB3	1.97	0.47
1:D:608:LEU:O	1:D:622:VAL:HG11	2.15	0.47
1:D:609:LEU:O	1:D:610:ASP:OD1	2.33	0.47
1:F:121:PHE:HD2	1:F:183:VAL:HG21	1.79	0.47
1:F:450:SER:O	1:F:453:MET:HB2	2.15	0.47
2:H:51:MET:O	2:H:54:MET:HB3	2.15	0.47
2:I:203:LYS:CE	5:M:161:ARG:HH12	2.21	0.47
1:B:388:ARG:O	1:B:389:LEU:HD23	2.15	0.47
1:E:172:ILE:HD12	1:E:174:VAL:O	2.15	0.47
1:E:563:PRO:HD2	1:E:597:LEU:O	2.15	0.47
1:F:428:GLU:O	1:F:431:VAL:HG12	2.15	0.47
2:I:116:ARG:NH1	5:M:65:ASN:ND2	2.63	0.47
4:L:237:VAL:HG21	5:M:60:VAL:HG22	1.96	0.47
5:M:156:ILE:O	5:M:160:LEU:HG	2.15	0.47
1:A:299:GLU:OE1	1:A:303:ARG:NH2	2.44	0.47
1:B:428:GLU:O	1:B:431:VAL:HG12	2.15	0.47
1:C:582:CYS:SG	1:C:621:LEU:HG	2.55	0.47
1:D:18:LEU:HA	1:D:137:VAL:CG2	2.44	0.47
1:D:581:LYS:O	1:D:585:MET:HG2	2.15	0.47
1:D:586:LYS:HG2	1:E:574:ILE:CD1	2.45	0.47
1:D:694:ILE:O	1:D:698:VAL:HG22	2.15	0.47
1:E:717:SER:OG	1:E:729:PHE:HB2	2.15	0.47
1:F:597:LEU:HA	1:F:639:LYS:O	2.15	0.47
2:H:63:ASN:O	2:H:67:GLN:HG3	2.14	0.47
2:I:75:LEU:O	2:I:76:GLN:HB2	2.15	0.47
1:B:104:LYS:HA	1:B:107:ILE:HG13	1.96	0.46
1:B:319:ASN:HB3	1:B:320:SER:HB2	1.97	0.46
1:B:503:ILE:HD11	1:B:554:ALA:HB3	1.96	0.46
1:B:533:ARG:HD2	1:C:711:LEU:CD1	2.45	0.46
1:B:605:ILE:HD11	1:B:644:GLY:HA3	1.96	0.46
1:C:453:MET:O	1:C:457:ILE:HD12	2.14	0.46
1:C:555:LYS:O	1:C:559:GLU:HG2	2.15	0.46
1:C:593:TYR:CE2	1:C:632:LYS:NZ	2.83	0.46
1:D:627:LEU:CD1	1:E:607:ARG:HH12	2.28	0.46
1:E:106:ASN:HB3	1:E:143:LYS:HZ1	1.77	0.46
1:F:46:ILE:HD12	1:F:174:VAL:HG21	1.97	0.46
2:G:124:HIS:HA	2:G:127:ILE:HG12	1.97	0.46

Continued on next page...

Continued from previous page...

Atom-1	Atom-2	Interatomic distance (Å)	Clash overlap (Å)
2:G:263:VAL:HG23	2:G:280:LEU:HD13	1.96	0.46
2:J:49:ALA:HB2	2:J:64:ALA:HB3	1.97	0.46
1:A:45:TYR:CE2	1:A:70:ALA:HA	2.50	0.46
1:A:169:ARG:HH11	1:A:169:ARG:HG2	1.80	0.46
1:A:299:GLU:HG3	1:B:289:GLU:CB	2.45	0.46
1:A:407:LEU:O	1:A:411:THR:HG23	2.15	0.46
1:D:267:THR:HA	1:D:372:MET:SD	2.55	0.46
1:E:246:GLU:HG2	1:E:247:GLN:N	2.30	0.46
2:G:96:ASP:N	2:G:97:PRO:HD2	2.31	0.46
2:H:81:ALA:O	2:H:85:PHE:HD1	1.97	0.46
2:H:216:ILE:HG12	2:H:220:ASN:HB2	1.97	0.46
2:H:232:PHE:N	2:H:233:PRO:CD	2.78	0.46
2:J:182:ILE:CG2	2:J:212:CYS:HB2	2.45	0.46
5:M:74:ALA:O	5:M:78:LEU:HG	2.15	0.46
1:A:101:PHE:CE1	1:A:193:LEU:HD13	2.50	0.46
1:A:240:PHE:HD2	1:B:453:MET:SD	2.38	0.46
1:A:686:PHE:CE2	1:A:714:ILE:HG23	2.50	0.46
1:B:242:PRO:HD2	1:B:243:GLU:H	1.79	0.46
1:B:327:PHE:CE2	1:B:369:VAL:HG21	2.50	0.46
1:B:579:THR:O	1:B:583:GLN:HG2	2.15	0.46
1:B:677:LEU:O	1:B:681:GLU:HG3	2.15	0.46
1:E:241:PRO:HA	1:E:242:PRO:HA	1.62	0.46
2:G:266:TYR:C	2:G:268:SER:H	2.19	0.46
2:H:162:ASN:O	2:H:166:LEU:HG	2.15	0.46
2:H:213:HIS:CE1	2:H:221:ALA:HB2	2.30	0.46
2:I:271:ARG:HA	2:I:271:ARG:HD3	1.75	0.46
3:K:39:VAL:HA	5:M:157:ILE:HG21	1.97	0.46
3:K:77:PHE:CZ	5:M:195:ALA:HB1	2.50	0.46
1:A:607:ARG:HD3	1:F:624:GLN:NE2	2.29	0.46
1:C:194:ASN:ND2	1:C:316:LEU:CG	2.79	0.46
1:C:681:GLU:HG3	1:C:691:ARG:HD2	1.98	0.46
1:D:116:LYS:HB3	1:D:116:LYS:HZ3	1.79	0.46
1:D:153:GLU:OE1	1:D:169:ARG:HD3	2.15	0.46
1:D:223:LEU:HD12	1:D:395:ILE:HG23	1.96	0.46
1:E:240:PHE:HE1	1:F:457:ILE:CD1	2.26	0.46
2:I:166:LEU:HD21	2:I:205:TYR:CE2	2.50	0.46
2:J:95:ALA:HB1	2:J:97:PRO:HD2	1.97	0.46
1:A:223:LEU:CD1	1:A:227:PHE:HB2	2.46	0.46
1:A:509:LYS:NZ	1:A:518:LEU:HD11	2.31	0.46
1:B:320:SER:O	1:B:320:SER:OG	2.32	0.46
1:C:299:GLU:OE2	1:C:349:THR:OG1	2.22	0.46

Continued on next page...

Continued from previous page...

Atom-1	Atom-2	Interatomic distance (Å)	Clash overlap (Å)
1:E:319:ASN:HB3	1:E:320:SER:HB2	1.96	0.46
1:E:398:PRO:HG2	1:E:434:LYS:O	2.15	0.46
2:I:46:ALA:O	2:I:50:ASN:HB2	2.14	0.46
2:I:67:GLN:O	2:I:71:LEU:HG	2.15	0.46
2:I:126:SER:O	2:I:130:ILE:HG13	2.16	0.46
1:A:99:ILE:HB	1:A:185:PHE:HD2	1.79	0.46
1:A:261:PRO:HD2	1:A:395:ILE:O	2.15	0.46
1:A:582:CYS:SG	1:A:621:LEU:HG	2.56	0.46
1:B:596:GLN:HA	1:B:638:ARG:HG2	1.97	0.46
1:B:612:VAL:HG13	1:B:614:ILE:O	2.16	0.46
1:C:652:LEU:HD22	1:C:657:MET:HG2	1.97	0.46
1:D:113:ASP:HA	1:D:196:ILE:HG13	1.98	0.46
1:D:121:PHE:CD2	1:D:183:VAL:HG21	2.50	0.46
1:D:264:CYS:HA	1:D:437:SER:HB3	1.96	0.46
1:E:36:ILE:HG23	1:E:36:ILE:O	2.15	0.46
1:E:327:PHE:CZ	1:E:369:VAL:HG21	2.50	0.46
1:F:241:PRO:HA	1:F:242:PRO:HA	1.67	0.46
2:G:260:THR:HA	2:G:263:VAL:HG12	1.97	0.46
1:A:149:VAL:HG11	1:A:152:ILE:HD11	1.98	0.46
1:A:597:LEU:C	1:A:597:LEU:HD23	2.36	0.46
1:C:566:LYS:HD2	1:C:567:ILE:H	1.80	0.46
1:F:577:SER:O	1:F:581:LYS:HG3	2.16	0.46
2:I:101:ILE:HB	2:I:131:TYR:OH	2.16	0.46
1:B:121:PHE:CD2	1:B:183:VAL:HG21	2.51	0.46
1:B:397:LEU:HD11	1:B:638:ARG:NH2	2.30	0.46
1:B:631:LYS:NZ	1:C:604:ASP:OD2	2.45	0.46
1:C:143:LYS:HB3	1:C:145:PHE:HE1	1.81	0.46
1:C:325:ILE:HG13	1:C:369:VAL:HG23	1.97	0.46
1:D:136:LEU:HD23	1:D:136:LEU:H	1.80	0.46
1:D:731:ALA:HA	1:D:734:ARG:HH12	1.81	0.46
1:E:56:VAL:HG13	1:E:57:PRO:HD2	1.98	0.46
1:E:436:PHE:N	1:E:436:PHE:CD1	2.83	0.46
1:E:519:ASP:O	1:E:522:GLU:HB2	2.16	0.46
1:E:714:ILE:O	1:E:718:LEU:HG	2.16	0.46
1:F:542:GLU:N	1:F:665:ILE:O	2.48	0.46
2:G:232:PHE:HB2	2:G:233:PRO:HD3	1.98	0.46
2:G:260:THR:HG21	2:G:284:LYS:HE3	1.96	0.46
2:H:184:ILE:O	2:H:188:VAL:HG12	2.14	0.46
2:I:179:GLN:HA	2:I:182:ILE:HG12	1.98	0.46
2:J:118:THR:O	2:J:122:LYS:HG2	2.16	0.46
4:L:192:LEU:N	4:L:192:LEU:HD22	2.31	0.46

Continued on next page...

Continued from previous page...

Atom-1	Atom-2	Interatomic distance (Å)	Clash overlap (Å)
4:L:247:ALA:O	4:L:251:THR:HG23	2.16	0.46
1:A:23:VAL:HG12	1:A:55:VAL:HG21	1.98	0.46
1:B:327:PHE:CZ	1:B:369:VAL:HG21	2.50	0.46
1:B:593:TYR:OH	1:B:632:LYS:HG2	2.16	0.46
1:B:721:ASP:HB2	1:B:724:TYR:CD1	2.51	0.46
1:D:510:TRP:CE3	1:D:675:GLN:HG2	2.37	0.46
1:E:524:LEU:HD11	1:E:663:THR:HG21	1.98	0.46
1:E:549:LYS:O	1:E:552:LEU:HB2	2.15	0.46
1:E:648:ARG:NE	1:E:651:VAL:HG13	2.31	0.46
1:F:254:LYS:O	1:F:368:LEU:HA	2.16	0.46
2:G:208:LYS:HG2	2:G:275:TRP:CZ3	2.51	0.46
2:I:40:GLU:O	2:I:44:ILE:HG12	2.16	0.46
2:I:127:ILE:HG23	2:I:131:TYR:CE1	2.51	0.46
2:I:200:TYR:HD1	2:I:200:TYR:H	1.62	0.46
2:J:118:THR:HB	5:M:59:ARG:HH12	1.81	0.46
1:A:609:LEU:O	1:A:610:ASP:HB3	2.16	0.46
1:C:560:SER:HB2	1:C:562:PHE:CZ	2.51	0.46
1:C:677:LEU:HD21	1:C:695:ALA:CB	2.46	0.46
1:D:121:PHE:HD2	1:D:183:VAL:HG21	1.81	0.46
1:D:528:THR:HG21	1:D:641:LEU:HD12	1.98	0.46
1:D:545:PRO:O	1:D:546:HIS:HB2	2.16	0.46
1:E:624:GLN:CD	1:F:610:ASP:OD1	2.53	0.46
1:E:696:GLN:OE1	1:E:696:GLN:HA	2.15	0.46
1:F:502:TYR:CD2	1:F:503:ILE:HG13	2.51	0.46
2:G:45:TYR:HE2	2:G:71:LEU:HD11	1.81	0.46
2:G:213:HIS:HE1	2:G:221:ALA:HB2	1.81	0.46
2:J:180:LYS:O	2:J:184:ILE:HG13	2.16	0.46
2:J:186:GLU:O	2:J:190:THR:HG23	2.16	0.46
1:C:322:LEU:HD22	1:C:366:ASN:O	2.17	0.45
1:D:128:GLN:O	1:D:176:LEU:HD12	2.15	0.45
1:D:577:SER:O	1:D:580:ALA:N	2.49	0.45
1:D:616:PRO:HG2	1:E:614:ILE:HG21	1.98	0.45
1:E:125:PHE:HA	1:E:128:GLN:HE22	1.81	0.45
1:E:325:ILE:O	1:E:369:VAL:HG23	2.15	0.45
1:F:323:HIS:HB2	1:F:367:ILE:HG22	1.98	0.45
2:H:138:VAL:O	2:H:142:ILE:HG13	2.16	0.45
2:I:80:ASP:OD1	5:M:66:HIS:HD2	1.98	0.45
3:K:51:ASP:O	3:K:55:GLU:HG3	2.15	0.45
1:A:36:ILE:HG23	1:A:36:ILE:O	2.17	0.45
1:B:122:ILE:O	1:B:126:ASN:HB3	2.15	0.45
1:C:69:TRP:CE2	1:C:134:GLN:HA	2.51	0.45

Continued on next page...

Continued from previous page...

Atom-1	Atom-2	Interatomic distance (Å)	Clash overlap (Å)
1:C:231:PHE:CE1	1:C:235:PHE:CD2	3.04	0.45
1:C:428:GLU:O	1:C:431:VAL:HG12	2.16	0.45
1:C:540:LEU:HD22	1:C:661:PHE:CE2	2.51	0.45
1:D:508:ILE:HG12	1:D:683:LEU:HD21	1.97	0.45
1:E:121:PHE:CE2	1:E:183:VAL:HG21	2.52	0.45
1:E:307:ALA:O	1:E:310:GLU:HG2	2.16	0.45
1:F:388:ARG:O	1:F:389:LEU:HD23	2.15	0.45
1:F:400:GLU:OE2	1:F:434:LYS:HA	2.15	0.45
2:H:203:LYS:HE3	2:H:203:LYS:HB2	1.74	0.45
1:A:241:PRO:HA	1:A:242:PRO:HA	1.52	0.45
1:A:258:LEU:O	1:A:372:MET:HA	2.16	0.45
1:C:508:ILE:HD13	1:C:683:LEU:HD21	1.98	0.45
1:E:16:LEU:HD11	1:E:52:HIS:HD2	1.82	0.45
1:F:319:ASN:HB3	1:F:320:SER:HB2	1.99	0.45
1:F:377:ASP:OD1	1:F:378:LEU:N	2.49	0.45
1:F:579:THR:O	1:F:583:GLN:HG2	2.17	0.45
2:H:10:ALA:HB1	2:H:52:PHE:CZ	2.50	0.45
2:H:53:LYS:HE3	2:I:117:PHE:CE2	2.51	0.45
2:I:45:TYR:HE2	2:I:71:LEU:HD11	1.81	0.45
2:I:223:LEU:O	2:I:227:LYS:HG3	2.17	0.45
2:I:243:LEU:HD22	2:I:266:TYR:CG	2.50	0.45
3:K:48:VAL:O	3:K:52:LYS:HG3	2.16	0.45
1:A:36:ILE:HD11	1:A:44:LYS:HB3	1.97	0.45
1:A:121:PHE:CD2	1:A:183:VAL:HG21	2.51	0.45
1:A:611:TYR:HD1	1:A:618:PHE:HB3	1.81	0.45
1:B:452:ALA:HA	1:B:455:ARG:NH2	2.32	0.45
1:D:246:GLU:HG2	1:D:247:GLN:N	2.32	0.45
1:D:281:GLU:N	1:D:282:PRO:HA	2.31	0.45
1:D:303:ARG:HD3	1:D:353:GLN:CD	2.37	0.45
1:D:377:ASP:OD1	1:D:378:LEU:N	2.50	0.45
1:D:618:PHE:CE2	1:E:614:ILE:HD12	2.52	0.45
1:E:573:MET:SD	1:E:581:LYS:HG2	2.55	0.45
2:G:176:GLU:O	2:G:178:TYR:N	2.49	0.45
2:I:200:TYR:CB	5:M:161:ARG:HD2	2.32	0.45
5:M:161:ARG:HG2	5:M:165:LEU:HG	1.98	0.45
1:B:4:ARG:HD3	1:B:29:TYR:OH	2.17	0.45
1:B:589:PHE:CD2	1:B:629:LEU:HD13	2.51	0.45
1:C:703:VAL:O	1:C:704:TRP:HD1	2.00	0.45
1:E:327:PHE:CE2	1:E:369:VAL:HG21	2.52	0.45
1:E:531:SER:HB3	1:E:534:THR:O	2.16	0.45
1:E:534:THR:HG23	1:F:715:GLU:HG3	1.97	0.45

Continued on next page...

Continued from previous page...

Atom-1	Atom-2	Interatomic distance (Å)	Clash overlap (Å)
1:E:666:HIS:HD2	1:E:668:PRO:HD3	1.81	0.45
1:F:309:ALA:HB1	1:F:367:ILE:HG21	1.98	0.45
1:F:327:PHE:CE2	1:F:369:VAL:HG21	2.51	0.45
1:F:502:TYR:CE2	1:F:554:ALA:HB2	2.50	0.45
1:F:686:PHE:HB3	1:F:690:GLU:HB2	1.99	0.45
2:G:10:ALA:O	2:G:14:LEU:HG	2.17	0.45
2:G:75:LEU:O	2:G:76:GLN:HB3	2.17	0.45
2:I:184:ILE:O	2:I:188:VAL:HG12	2.17	0.45
3:K:52:LYS:HE2	5:M:168:GLY:CA	2.46	0.45
1:A:358:ILE:HD12	1:A:359:ASP:H	1.81	0.45
1:A:502:TYR:N	1:A:502:TYR:CD1	2.84	0.45
1:B:241:PRO:HA	1:B:242:PRO:HA	1.61	0.45
1:C:378:LEU:HD23	1:C:378:LEU:HA	1.85	0.45
1:C:691:ARG:HB2	1:C:691:ARG:NH1	2.32	0.45
1:D:624:GLN:OE1	1:D:624:GLN:HA	2.16	0.45
1:E:586:LYS:O	1:E:589:PHE:HB2	2.17	0.45
2:G:222:LYS:HA	2:G:225:VAL:HG12	1.98	0.45
2:I:119:ILE:HD11	2:I:123:HIS:HE1	1.82	0.45
4:L:214:ASP:O	4:L:217:MET:HB2	2.17	0.45
1:A:327:PHE:CE1	1:A:330:ILE:HG22	2.52	0.45
1:B:281:GLU:N	1:B:282:PRO:HA	2.31	0.45
1:B:485:GLU:O	1:B:490:PRO:HD3	2.17	0.45
1:B:540:LEU:HD11	1:B:649:LYS:HZ1	1.81	0.45
1:B:612:VAL:HG12	1:B:617:ARG:O	2.16	0.45
1:C:333:ILE:O	1:C:351:VAL:HG22	2.17	0.45
1:D:564:PHE:HD2	1:D:598:SER:HB2	1.81	0.45
1:E:24:VAL:HG21	1:E:29:TYR:HB2	1.98	0.45
1:E:286:ASN:OD1	1:E:327:PHE:HD1	2.00	0.45
1:F:36:ILE:HG23	1:F:36:ILE:O	2.17	0.45
2:G:114:MET:O	2:J:50:ASN:ND2	2.41	0.45
2:H:255:ASN:OD1	2:H:258:SER:N	2.46	0.45
1:A:331:ASP:CA	1:A:379:ILE:HD11	2.38	0.45
1:A:355:LEU:HD22	1:A:388:ARG:NH1	2.32	0.45
1:A:566:LYS:HD3	1:A:566:LYS:HA	1.63	0.45
1:B:423:ASP:HB3	1:B:479:ASP:N	2.31	0.45
1:C:36:ILE:O	1:C:36:ILE:HG23	2.16	0.45
1:C:241:PRO:HA	1:C:242:PRO:HA	1.64	0.45
1:E:587:LYS:HZ1	1:E:591:ASP:CG	2.20	0.45
1:E:611:TYR:CE1	1:E:616:PRO:HB2	2.52	0.45
1:F:23:VAL:HG12	1:F:55:VAL:CG2	2.46	0.45
1:F:99:ILE:HG23	1:F:193:LEU:HD23	1.99	0.45

Continued on next page...

Continued from previous page...

Atom-1	Atom-2	Interatomic distance (Å)	Clash overlap (Å)
1:F:136:LEU:HD23	1:F:136:LEU:H	1.82	0.45
1:F:552:LEU:HD12	1:F:667:VAL:HG21	1.98	0.45
2:G:254:GLN:HB2	2:G:291:GLU:HG2	1.98	0.45
2:H:167:LYS:HE2	2:H:171:TYR:CE2	2.52	0.45
1:A:215:PHE:N	1:A:231:PHE:CE2	2.85	0.45
1:C:331:ASP:CA	1:C:379:ILE:HD11	2.45	0.45
1:C:528:THR:O	1:C:639:LYS:HD3	2.16	0.45
1:C:612:VAL:CG1	1:C:617:ARG:HB3	2.47	0.45
1:D:486:ASN:O	1:D:490:PRO:HD3	2.17	0.45
1:F:24:VAL:HG12	1:F:60:VAL:HG13	1.98	0.45
1:F:588:ILE:O	1:F:591:ASP:HB2	2.17	0.45
2:G:142:ILE:HG23	2:G:168:VAL:HG13	1.99	0.45
2:I:162:ASN:O	2:I:166:LEU:HG	2.17	0.45
2:I:195:SER:C	2:I:197:LEU:H	2.19	0.45
2:J:263:VAL:O	2:J:267:ASP:HB2	2.17	0.45
1:A:255:GLY:HA3	1:A:389:LEU:HD13	1.99	0.45
1:A:571:ASP:OD1	1:A:572:LYS:N	2.49	0.45
1:B:268:LEU:HD12	1:B:269:LEU:N	2.32	0.45
1:C:401:LYS:O	1:C:404:LEU:HB3	2.16	0.45
1:C:576:PHE:HB2	1:C:581:LYS:HG2	1.98	0.45
1:C:705:ILE:HD11	1:C:710:LEU:HA	1.98	0.45
1:D:388:ARG:O	1:D:389:LEU:HD23	2.17	0.45
1:F:322:LEU:HD12	1:F:323:HIS:N	2.32	0.45
2:G:126:SER:O	2:G:130:ILE:HG13	2.17	0.45
2:J:10:ALA:N	2:J:51:MET:SD	2.90	0.45
2:J:57:ASN:O	2:J:59:SER:N	2.48	0.45
2:J:81:ALA:O	2:J:85:PHE:HD1	1.99	0.45
2:J:147:GLN:HG2	2:J:151:TYR:CE2	2.52	0.45
2:J:203:LYS:HZ3	2:J:236:SER:HB3	1.82	0.45
4:L:205:LEU:O	4:L:209:ILE:HG13	2.17	0.45
1:A:124:GLN:NE2	1:A:125:PHE:CE1	2.82	0.44
1:B:20:ASN:ND2	1:B:66:GLN:NE2	2.64	0.44
1:B:626:LEU:O	1:B:630:LEU:HG	2.17	0.44
1:C:114:THR:CB	1:C:199:ALA:HB3	2.47	0.44
1:C:311:GLU:O	1:C:314:ARG:HG2	2.18	0.44
1:C:325:ILE:O	1:C:369:VAL:HA	2.17	0.44
1:C:604:ASP:N	1:C:645:THR:OG1	2.44	0.44
1:C:611:TYR:HE2	1:C:648:ARG:NH1	2.14	0.44
1:D:132:VAL:HG23	1:D:173:GLU:O	2.17	0.44
1:D:286:ASN:CB	1:D:327:PHE:HD1	2.30	0.44
1:E:65:PRO:HG2	1:E:137:VAL:HG13	1.99	0.44

Continued on next page...

Continued from previous page...

Atom-1	Atom-2	Interatomic distance (Å)	Clash overlap (Å)
1:E:236:ALA:HB1	1:F:453:MET:HB3	1.98	0.44
1:F:677:LEU:O	1:F:681:GLU:HG3	2.17	0.44
2:G:67:GLN:O	2:G:71:LEU:HG	2.17	0.44
2:G:120:ALA:O	2:G:124:HIS:HB2	2.17	0.44
2:G:124:HIS:CE1	2:G:147:GLN:HB3	2.50	0.44
2:G:182:ILE:O	2:G:186:GLU:HG2	2.17	0.44
3:K:52:LYS:HE2	5:M:168:GLY:HA2	1.99	0.44
4:L:206:GLU:O	4:L:209:ILE:HB	2.17	0.44
1:A:240:PHE:CE1	1:B:457:ILE:HD11	2.52	0.44
1:A:407:LEU:CD1	1:A:426:ILE:HG23	2.47	0.44
1:A:687:LYS:NZ	1:A:722:PRO:HB3	2.32	0.44
1:B:24:VAL:O	1:B:51:THR:HA	2.17	0.44
1:B:101:PHE:CE1	1:B:193:LEU:HD13	2.52	0.44
1:B:272:GLN:OE1	1:B:272:GLN:HA	2.16	0.44
1:E:23:VAL:HG12	1:E:55:VAL:HG21	1.98	0.44
1:E:628:VAL:O	1:E:632:LYS:N	2.48	0.44
1:F:95:MET:CE	1:F:97:ILE:HD11	2.47	0.44
1:F:604:ASP:HB3	1:F:607:ARG:HB2	2.00	0.44
2:H:118:THR:HG21	3:K:66:ARG:NH2	2.32	0.44
1:A:270:ALA:HA	1:A:273:ILE:HG22	1.99	0.44
1:A:563:PRO:HG2	1:A:597:LEU:O	2.17	0.44
1:A:612:VAL:HG12	1:A:617:ARG:HB2	1.99	0.44
1:A:646:THR:HG21	1:A:652:LEU:HD22	2.00	0.44
1:B:297:GLU:O	1:B:300:ALA:HB3	2.17	0.44
1:C:499:TYR:HB3	1:C:558:GLU:OE2	2.17	0.44
1:C:526:GLN:OE1	1:C:530:ASN:ND2	2.50	0.44
1:D:95:MET:CE	1:D:97:ILE:HD11	2.47	0.44
2:I:149:ALA:HB2	2:I:164:CYS:CB	2.47	0.44
2:J:232:PHE:C	2:J:234:ALA:N	2.70	0.44
5:M:26:LEU:HB2	5:M:146:MET:CE	2.46	0.44
1:A:67:ARG:HH12	1:A:74:ILE:HD11	1.81	0.44
1:B:377:ASP:OD1	1:B:378:LEU:N	2.50	0.44
1:B:609:LEU:HD23	1:B:622:VAL:HB	1.99	0.44
1:C:347:HIS:O	1:C:350:VAL:HG22	2.17	0.44
1:C:499:TYR:OH	1:C:565:ILE:HB	2.17	0.44
1:C:519:ASP:O	1:C:523:LEU:HG	2.16	0.44
1:C:671:ALA:HA	1:C:703:VAL:O	2.17	0.44
1:D:685:ASN:HB3	1:D:718:LEU:HD11	1.99	0.44
1:E:190:ASN:OD1	1:E:315:ARG:HA	2.18	0.44
1:E:510:TRP:CE3	1:E:511:GLY:HA3	2.52	0.44
1:E:713:LEU:CD2	1:E:732:LEU:HD13	2.47	0.44

Continued on next page...

Continued from previous page...

Atom-1	Atom-2	Interatomic distance (Å)	Clash overlap (Å)
2:G:40:GLU:O	2:G:44:ILE:HG12	2.17	0.44
2:G:271:ARG:HH21	2:H:231:LEU:HB2	1.82	0.44
2:H:179:GLN:O	2:H:182:ILE:HG12	2.17	0.44
2:I:53:LYS:HE3	2:J:117:PHE:CD2	2.51	0.44
2:I:95:ALA:HB1	2:I:97:PRO:HD2	1.99	0.44
1:B:626:LEU:HD23	1:B:626:LEU:HA	1.66	0.44
1:B:686:PHE:CE1	1:B:714:ILE:HG23	2.53	0.44
1:C:624:GLN:CD	1:D:610:ASP:HB2	2.36	0.44
1:C:677:LEU:O	1:C:681:GLU:OE1	2.35	0.44
1:D:122:ILE:O	1:D:126:ASN:HB3	2.17	0.44
1:D:656:GLU:OE1	1:E:613:PRO:HB3	2.17	0.44
1:D:715:GLU:O	1:D:719:GLN:HG2	2.18	0.44
2:H:134:GLU:O	2:H:136:VAL:HG23	2.18	0.44
2:I:218:MET:HB3	2:I:219:LEU:H	1.51	0.44
2:J:32:PHE:HD1	2:J:32:PHE:H	1.66	0.44
1:A:576:PHE:HB3	1:A:580:ALA:HB3	1.99	0.44
1:B:236:ALA:HA	1:B:239:VAL:CG1	2.48	0.44
1:B:524:LEU:HD21	1:B:663:THR:HG21	1.98	0.44
1:D:99:ILE:HD11	1:D:145:PHE:CD2	2.52	0.44
1:E:218:MET:HA	1:E:219:GLY:HA2	1.81	0.44
1:E:264:CYS:HA	1:E:437:SER:HB2	1.98	0.44
1:E:313:GLN:O	1:E:317:GLY:N	2.50	0.44
1:E:684:GLY:HA2	1:E:691:ARG:NH2	2.33	0.44
1:F:24:VAL:O	1:F:51:THR:HA	2.18	0.44
1:F:86:ASP:OD2	1:F:88:ALA:HB3	2.17	0.44
1:F:272:GLN:OE1	1:F:272:GLN:HA	2.18	0.44
1:F:605:ILE:O	1:F:608:LEU:HG	2.17	0.44
2:H:122:LYS:HD2	2:H:152:TYR:OH	2.18	0.44
2:H:188:VAL:HG13	2:H:205:TYR:CD2	2.52	0.44
2:J:173:ALA:HB3	2:J:275:TRP:HE1	1.82	0.44
4:L:226:GLN:HE21	4:L:226:GLN:HB2	1.56	0.44
1:A:240:PHE:CD2	1:B:453:MET:SD	3.11	0.44
1:A:657:MET:HE2	1:A:661:PHE:HE1	1.82	0.44
1:B:254:LYS:O	1:B:368:LEU:HA	2.18	0.44
1:B:286:ASN:OD1	1:B:327:PHE:HD1	2.01	0.44
1:B:541:LEU:HD12	1:B:541:LEU:O	2.17	0.44
1:B:627:LEU:HB3	1:C:607:ARG:CZ	2.47	0.44
1:C:441:LEU:HD23	1:C:441:LEU:HA	1.83	0.44
1:C:638:ARG:HH11	1:C:638:ARG:HG3	1.82	0.44
1:D:18:LEU:HD23	1:D:137:VAL:HG21	2.00	0.44
1:D:223:LEU:HD23	1:D:223:LEU:O	2.18	0.44

Continued on next page...

Continued from previous page...

Atom-1	Atom-2	Interatomic distance (Å)	Clash overlap (Å)
1:E:265:GLY:O	1:E:268:LEU:HG	2.18	0.44
1:F:23:VAL:HG12	1:F:55:VAL:HG21	2.00	0.44
1:F:45:TYR:CE2	1:F:70:ALA:HA	2.52	0.44
1:F:69:TRP:NE1	1:F:134:GLN:HA	2.33	0.44
1:F:352:ASN:HA	1:F:355:LEU:HD12	1.99	0.44
1:F:658:LEU:HD12	1:F:658:LEU:O	2.17	0.44
2:J:66:CYS:SG	2:J:92:PHE:HE2	2.41	0.44
1:A:117:MET:HE3	1:A:140:PHE:CD2	2.53	0.44
1:A:242:PRO:HD2	1:A:243:GLU:H	1.81	0.44
1:B:180:ASN:O	1:B:180:ASN:ND2	2.42	0.44
1:C:611:TYR:HE2	1:C:648:ARG:CZ	2.30	0.44
1:C:618:PHE:CZ	1:D:612:VAL:HG11	2.47	0.44
1:D:22:ALA:HB3	1:D:49:LEU:HD23	2.00	0.44
1:D:331:ASP:HA	1:D:379:ILE:HD11	2.00	0.44
1:D:331:ASP:O	1:D:332:ALA:HB3	2.18	0.44
1:E:320:SER:O	1:E:320:SER:OG	2.33	0.44
1:E:590:ASP:O	1:E:593:TYR:HB2	2.18	0.44
2:J:185:TYR:CZ	2:J:208:LYS:HD3	2.53	0.44
2:J:185:TYR:HA	2:J:188:VAL:HG12	2.00	0.44
4:L:205:LEU:HG	5:M:32:MET:SD	2.57	0.44
1:A:64:LEU:HA	1:A:67:ARG:HH21	1.82	0.44
1:A:113:ASP:OD1	1:A:115:ASP:HB2	2.17	0.44
1:A:677:LEU:HD13	1:A:677:LEU:HA	1.79	0.44
1:A:685:ASN:OD1	1:F:533:ARG:CZ	2.66	0.44
1:B:24:VAL:HG12	1:B:60:VAL:HG13	2.00	0.44
1:E:23:VAL:HG12	1:E:55:VAL:CG2	2.48	0.44
1:F:48:THR:HG21	1:F:128:GLN:HG2	2.00	0.44
2:H:119:ILE:HD11	2:H:123:HIS:CE1	2.53	0.44
2:H:223:LEU:O	2:H:227:LYS:HG3	2.18	0.44
2:I:63:ASN:O	2:I:67:GLN:HG3	2.18	0.44
2:I:108:ILE:HD12	2:I:127:ILE:HD12	1.99	0.44
2:I:281:LEU:O	2:I:285:LYS:HG3	2.17	0.44
2:J:243:LEU:O	2:J:247:LEU:HG	2.18	0.44
2:J:256:VAL:HG21	2:J:288:GLN:HG3	1.99	0.44
2:J:266:TYR:C	2:J:268:SER:H	2.21	0.44
1:B:250:CYS:SG	1:C:446:ARG:HA	2.58	0.43
1:B:536:LEU:HD12	1:B:640:LEU:O	2.18	0.43
1:C:18:LEU:HD23	1:C:137:VAL:HG21	2.00	0.43
1:D:257:LEU:HG	1:D:371:GLY:O	2.17	0.43
1:D:498:ASP:O	1:D:501:SER:HB3	2.18	0.43
1:E:69:TRP:CE2	1:E:134:GLN:HA	2.53	0.43

Continued on next page...

Continued from previous page...

Atom-1	Atom-2	Interatomic distance (Å)	Clash overlap (Å)
1:E:507:ILE:HD12	1:E:555:LYS:HB2	1.98	0.43
2:G:218:MET:HG3	2:G:219:LEU:N	2.32	0.43
1:A:614:ILE:O	1:A:614:ILE:HG23	2.18	0.43
1:B:48:THR:HG21	1:B:128:GLN:HG2	2.00	0.43
1:B:64:LEU:HA	1:B:67:ARG:CZ	2.48	0.43
1:B:172:ILE:HD12	1:B:174:VAL:O	2.18	0.43
1:B:318:ALA:O	1:B:319:ASN:ND2	2.51	0.43
1:C:240:PHE:HB3	1:C:244:ILE:HB	2.00	0.43
1:D:73:SER:O	1:D:76:GLN:HG2	2.18	0.43
1:D:256:ILE:HG22	1:D:391:VAL:CG1	2.48	0.43
1:D:263:GLY:O	1:D:439:ALA:N	2.51	0.43
1:E:63:SER:C	1:E:67:ARG:HE	2.22	0.43
1:E:406:ILE:O	1:E:409:ILE:HG22	2.18	0.43
1:E:596:GLN:O	1:E:638:ARG:HA	2.17	0.43
1:F:436:PHE:HD2	1:F:444:LEU:HD11	1.83	0.43
1:F:648:ARG:O	1:F:652:LEU:HD23	2.18	0.43
2:G:112:THR:HG23	2:G:117:PHE:CE1	2.50	0.43
2:J:119:ILE:O	2:J:122:LYS:HB2	2.18	0.43
1:A:673:GLY:O	1:A:676:LEU:HB3	2.18	0.43
1:C:24:VAL:HG11	1:C:49:LEU:HD22	2.00	0.43
1:D:694:ILE:HG12	1:D:726:VAL:HG13	2.00	0.43
1:E:190:ASN:OD1	1:E:315:ARG:CB	2.66	0.43
1:E:673:GLY:O	1:E:676:LEU:HB3	2.18	0.43
1:E:713:LEU:HA	1:E:713:LEU:HD23	1.82	0.43
1:F:36:ILE:HG13	1:F:45:TYR:O	2.18	0.43
1:F:516:ARG:HB3	1:F:516:ARG:NH1	2.34	0.43
2:G:35:SER:HA	2:G:38:ILE:HG22	2.01	0.43
2:G:122:LYS:HA	2:G:152:TYR:OH	2.18	0.43
2:G:154:GLY:HA2	2:J:94:LYS:HD3	1.99	0.43
2:H:21:VAL:HG23	2:H:38:ILE:HD13	2.01	0.43
2:H:243:LEU:HD13	2:H:266:TYR:HB2	1.99	0.43
2:J:80:ASP:O	2:J:83:THR:OG1	2.31	0.43
4:L:237:VAL:O	4:L:241:VAL:HG23	2.17	0.43
1:A:122:ILE:HD11	1:A:183:VAL:HG23	2.01	0.43
1:A:573:MET:HA	1:A:576:PHE:CD2	2.53	0.43
1:A:624:GLN:NE2	1:B:610:ASP:HA	2.33	0.43
1:B:259:TYR:C	1:B:395:ILE:HD13	2.38	0.43
1:B:578:GLU:CG	1:B:619:SER:HB2	2.47	0.43
1:C:34:HIS:HB2	1:C:83:TYR:O	2.19	0.43
1:C:193:LEU:HD21	1:C:195:LEU:HD21	2.01	0.43
1:C:490:PRO:HA	1:C:491:ALA:CB	2.36	0.43

Continued on next page...

Continued from previous page...

Atom-1	Atom-2	Interatomic distance (Å)	Clash overlap (Å)
1:C:696:GLN:O	1:C:696:GLN:NE2	2.51	0.43
1:E:48:THR:HG22	1:E:49:LEU:N	2.32	0.43
1:E:449:GLN:O	1:E:453:MET:HG2	2.18	0.43
1:F:18:LEU:HA	1:F:137:VAL:CG2	2.48	0.43
2:G:134:GLU:O	2:G:136:VAL:HG23	2.18	0.43
2:H:161:ALA:O	2:H:165:LEU:HG	2.18	0.43
2:J:167:LYS:HE2	2:J:171:TYR:CE2	2.51	0.43
1:A:98:GLU:HB3	1:A:148:LEU:HB3	2.00	0.43
1:B:91:CYS:O	1:B:154:ALA:HA	2.19	0.43
1:B:406:ILE:O	1:B:409:ILE:HG22	2.19	0.43
1:B:610:ASP:CG	1:B:610:ASP:O	2.56	0.43
1:C:573:MET:HB3	1:C:576:PHE:CD2	2.53	0.43
1:D:258:LEU:HD11	1:D:372:MET:HG2	1.99	0.43
1:D:571:ASP:O	1:D:574:ILE:HG13	2.19	0.43
1:E:590:ASP:OD2	1:E:594:LYS:NZ	2.50	0.43
1:F:397:LEU:HB3	1:F:398:PRO:HD3	1.99	0.43
1:F:562:PHE:HB2	1:F:565:ILE:HG12	1.99	0.43
2:H:45:TYR:HE2	2:H:71:LEU:HD11	1.83	0.43
2:J:126:SER:O	2:J:130:ILE:HG13	2.18	0.43
2:J:287:ILE:O	2:J:290:ASP:HB3	2.19	0.43
1:A:377:ASP:OD2	1:A:378:LEU:HD23	2.17	0.43
1:B:24:VAL:HG11	1:B:49:LEU:HD22	2.00	0.43
1:B:246:GLU:HG2	1:B:247:GLN:N	2.34	0.43
1:B:507:ILE:CG1	1:B:555:LYS:HD3	2.48	0.43
1:B:523:LEU:HD22	1:B:526:GLN:NE2	2.33	0.43
1:B:533:ARG:CG	1:B:534:THR:H	2.24	0.43
1:C:326:ILE:HB	1:C:370:ILE:HD11	2.00	0.43
1:C:330:ILE:HD13	1:C:330:ILE:HA	1.71	0.43
1:C:355:LEU:HG	1:C:388:ARG:CZ	2.47	0.43
1:D:221:GLY:HA3	1:D:406:ILE:HD13	2.00	0.43
1:E:721:ASP:HB2	1:E:724:TYR:HD2	1.84	0.43
2:H:282:ARG:O	2:H:286:THR:HG23	2.19	0.43
2:J:118:THR:HB	5:M:59:ARG:NH1	2.34	0.43
3:K:34:GLN:O	3:K:38:GLN:HG3	2.19	0.43
4:L:210:ARG:HG3	4:L:210:ARG:HH11	1.84	0.43
1:A:50:ARG:HH11	1:A:50:ARG:HG2	1.82	0.43
1:B:423:ASP:O	1:B:479:ASP:N	2.52	0.43
1:B:540:LEU:HD12	1:B:540:LEU:O	2.19	0.43
1:C:552:LEU:HD23	1:C:552:LEU:HA	1.75	0.43
1:C:721:ASP:HB2	1:C:724:TYR:CD1	2.53	0.43
1:D:272:GLN:OE1	1:D:272:GLN:HA	2.18	0.43

Continued on next page...

Continued from previous page...

Atom-1	Atom-2	Interatomic distance (Å)	Clash overlap (Å)
1:D:589:PHE:CD2	1:D:629:LEU:HD13	2.52	0.43
1:E:534:THR:HG21	1:F:712:MET:HA	2.01	0.43
2:J:282:ARG:O	2:J:286:THR:HG23	2.19	0.43
1:A:453:MET:C	1:F:232:ARG:HH22	2.22	0.43
1:A:503:ILE:CG2	1:A:506:GLY:H	2.31	0.43
1:B:546:HIS:HD2	1:B:708:LYS:HD2	1.83	0.43
1:C:542:GLU:HG2	1:C:666:HIS:HA	2.00	0.43
1:D:218:MET:HA	1:D:219:GLY:HA2	1.76	0.43
1:D:728:LYS:O	1:D:732:LEU:HG	2.19	0.43
1:E:377:ASP:OD1	1:E:378:LEU:N	2.51	0.43
1:F:436:PHE:CD2	1:F:444:LEU:HD11	2.54	0.43
1:F:503:ILE:HG22	1:F:503:ILE:O	2.19	0.43
1:F:510:TRP:HZ3	1:F:675:GLN:NE2	2.17	0.43
2:G:184:ILE:O	2:G:188:VAL:HG12	2.18	0.43
2:G:203:LYS:HB2	2:G:203:LYS:HE3	1.75	0.43
2:G:266:TYR:C	2:G:268:SER:N	2.72	0.43
2:H:178:TYR:OH	2:H:282:ARG:HG2	2.19	0.43
2:H:208:LYS:HG2	2:H:275:TRP:CZ3	2.54	0.43
2:J:100:ALA:O	2:J:104:LEU:HG	2.19	0.43
2:J:134:GLU:O	2:J:136:VAL:HG23	2.19	0.43
3:K:53:VAL:HG13	3:K:54:LEU:HD22	2.01	0.43
1:A:231:PHE:CD2	1:A:235:PHE:CD2	3.07	0.43
1:A:507:ILE:HD12	1:A:555:LYS:HG2	1.99	0.43
1:E:512:ASP:N	1:E:513:PRO:CD	2.82	0.43
1:E:524:LEU:O	1:E:528:THR:HG23	2.18	0.43
1:E:562:PHE:HE2	1:E:641:LEU:CD2	2.31	0.43
3:K:77:PHE:CD2	4:L:247:ALA:HB1	2.54	0.43
1:A:87:LYS:HA	1:A:91:CYS:SG	2.58	0.43
1:A:411:THR:OG1	1:A:426:ILE:HD11	2.18	0.43
1:A:636:GLN:HA	1:A:637:GLY:HA2	1.52	0.43
1:B:103:GLN:C	1:B:105:LYS:H	2.22	0.43
1:C:20:ASN:HD22	1:C:66:GLN:NE2	2.17	0.43
1:C:114:THR:HB	1:C:199:ALA:HB3	2.01	0.43
1:C:327:PHE:O	1:C:371:GLY:HA2	2.18	0.43
1:C:540:LEU:HD22	1:C:661:PHE:CD2	2.54	0.43
1:C:624:GLN:OE1	1:C:624:GLN:HA	2.18	0.43
1:C:715:GLU:OE1	1:C:715:GLU:HA	2.19	0.43
1:E:24:VAL:HG12	1:E:60:VAL:HG13	2.00	0.43
1:E:45:TYR:CE2	1:E:70:ALA:HA	2.54	0.43
1:F:106:ASN:HB3	1:F:143:LYS:HZ2	1.83	0.43
1:F:303:ARG:CG	1:F:357:LYS:HE2	2.44	0.43

Continued on next page...

Continued from previous page...

Atom-1	Atom-2	Interatomic distance (Å)	Clash overlap (Å)
2:H:263:VAL:O	2:H:267:ASP:HB2	2.19	0.43
2:I:200:TYR:CE2	3:K:41:GLU:HG3	2.54	0.43
2:I:207:PHE:HB2	2:I:240:GLU:HG2	1.99	0.43
2:I:208:LYS:HG2	2:I:275:TRP:CZ3	2.54	0.43
2:J:227:LYS:HB3	2:J:227:LYS:NZ	2.34	0.43
1:A:456:HIS:HB2	1:F:240:PHE:CE2	2.53	0.42
1:A:543:GLY:N	1:A:549:LYS:HD3	2.34	0.42
1:B:502:TYR:CE2	1:B:567:ILE:HD13	2.54	0.42
1:C:114:THR:OG1	1:C:199:ALA:HB3	2.19	0.42
1:D:538:SER:OG	1:D:661:PHE:HA	2.19	0.42
1:D:573:MET:SD	1:D:608:LEU:HD22	2.59	0.42
1:F:102:LEU:HD23	1:F:144:LEU:HB3	1.99	0.42
1:F:262:PRO:HB3	1:F:374:ASN:OD1	2.18	0.42
1:F:721:ASP:O	1:F:725:ARG:HG3	2.18	0.42
2:G:195:SER:C	2:G:197:LEU:N	2.72	0.42
2:H:235:PHE:CD1	4:L:204:LYS:HA	2.54	0.42
2:H:260:THR:HA	2:H:263:VAL:HG12	2.00	0.42
4:L:213:HIS:O	4:L:217:MET:HG2	2.19	0.42
5:M:177:GLN:HG3	5:M:180:ARG:HH22	1.83	0.42
1:A:235:PHE:N	1:A:235:PHE:CD1	2.86	0.42
1:A:607:ARG:CZ	1:F:627:LEU:HD22	2.48	0.42
1:B:325:ILE:HG13	1:B:369:VAL:HB	2.01	0.42
1:C:320:SER:O	1:C:320:SER:OG	2.32	0.42
1:C:542:GLU:HB2	1:C:649:LYS:HD3	2.01	0.42
1:C:709:LYS:HA	1:C:709:LYS:HD2	1.83	0.42
1:D:539:VAL:HG13	1:D:643:ILE:HG13	2.01	0.42
1:E:230:ILE:HD11	1:E:391:VAL:HG11	2.00	0.42
1:E:571:ASP:O	1:E:574:ILE:HG13	2.19	0.42
1:E:701:LYS:HE3	1:E:734:ARG:HH22	1.84	0.42
1:F:441:LEU:O	1:F:445:VAL:HG23	2.19	0.42
1:F:602:VAL:O	1:F:644:GLY:HA2	2.19	0.42
2:G:287:ILE:O	2:G:291:GLU:HG3	2.19	0.42
2:H:192:ALA:O	2:H:198:LEU:HB2	2.19	0.42
2:H:256:VAL:O	2:H:256:VAL:HG22	2.19	0.42
2:I:92:PHE:HD1	2:I:97:PRO:HG2	1.83	0.42
2:J:130:ILE:O	2:J:134:GLU:HB2	2.19	0.42
2:J:201:SER:OG	2:J:205:TYR:HE1	2.01	0.42
2:J:225:VAL:HG23	2:J:241:CYS:HB2	2.00	0.42
3:K:45:ILE:CG2	5:M:164:ALA:HB1	2.49	0.42
5:M:161:ARG:HA	5:M:164:ALA:HB3	2.00	0.42
5:M:176:ARG:HG2	5:M:176:ARG:HH11	1.83	0.42

Continued on next page...

Continued from previous page...

Atom-1	Atom-2	Interatomic distance (Å)	Clash overlap (Å)
1:B:543:GLY:O	1:B:549:LYS:NZ	2.52	0.42
1:C:404:LEU:HG	1:C:426:ILE:HG22	2.01	0.42
1:C:452:ALA:O	1:C:456:HIS:ND1	2.52	0.42
1:C:511:GLY:HA3	1:C:675:GLN:HE21	1.83	0.42
1:F:314:ARG:CG	1:F:315:ARG:N	2.82	0.42
2:I:106:ARG:O	2:I:109:GLU:HB3	2.19	0.42
1:A:299:GLU:HG2	1:A:353:GLN:CG	2.48	0.42
1:A:357:LYS:HA	1:A:357:LYS:HE3	2.00	0.42
1:A:502:TYR:N	1:A:502:TYR:HD1	2.15	0.42
1:B:513:PRO:O	1:B:517:VAL:HG23	2.19	0.42
1:C:18:LEU:HD23	1:C:137:VAL:CG2	2.48	0.42
1:D:227:PHE:O	1:D:230:ILE:HG22	2.18	0.42
1:D:268:LEU:HD12	1:D:269:LEU:N	2.33	0.42
1:D:271:ARG:HG2	1:D:272:GLN:N	2.35	0.42
1:E:324:ILE:HG12	1:E:368:LEU:HD11	2.02	0.42
1:E:677:LEU:HD11	1:E:695:ALA:HA	2.00	0.42
1:F:18:LEU:HD23	1:F:137:VAL:HG21	2.01	0.42
2:I:95:ALA:CB	2:I:97:PRO:HD2	2.49	0.42
2:J:46:ALA:O	2:J:50:ASN:HB2	2.19	0.42
1:B:23:VAL:HG12	1:B:55:VAL:HG21	2.02	0.42
1:B:64:LEU:HA	1:B:67:ARG:NH2	2.35	0.42
1:B:264:CYS:SG	1:B:395:ILE:HG21	2.59	0.42
1:D:36:ILE:HG23	1:D:36:ILE:O	2.20	0.42
1:D:618:PHE:CE1	1:E:612:VAL:HG21	2.53	0.42
2:G:185:TYR:HB2	2:G:209:ALA:HB2	2.02	0.42
2:I:10:ALA:O	2:I:14:LEU:HG	2.19	0.42
2:J:267:ASP:OD1	2:J:271:ARG:HD3	2.20	0.42
5:M:25:SER:O	5:M:28:SER:HB3	2.20	0.42
5:M:198:ARG:HH11	5:M:198:ARG:HG3	1.85	0.42
1:A:285:VAL:HG13	1:A:326:ILE:CD1	2.46	0.42
1:C:611:TYR:CE2	1:C:648:ARG:CZ	3.02	0.42
1:D:510:TRP:CB	1:D:679:ALA:HB2	2.49	0.42
1:E:298:SER:O	1:E:301:ASN:HB2	2.20	0.42
1:F:270:ALA:HA	1:F:273:ILE:HG22	2.02	0.42
1:F:401:LYS:O	1:F:404:LEU:HB3	2.20	0.42
1:F:697:GLN:HG3	1:F:730:LEU:HD11	2.02	0.42
1:F:728:LYS:O	1:F:732:LEU:HG	2.20	0.42
2:G:38:ILE:CD1	2:G:71:LEU:HB3	2.41	0.42
5:M:40:LYS:O	5:M:44:ILE:HG13	2.20	0.42
1:B:307:ALA:HA	1:B:310:GLU:HG2	2.01	0.42
1:B:311:GLU:O	1:B:314:ARG:HG2	2.19	0.42

Continued on next page...

Continued from previous page...

Atom-1	Atom-2	Interatomic distance (Å)	Clash overlap (Å)
1:B:576:PHE:HB2	1:B:581:LYS:CG	2.49	0.42
1:B:690:GLU:O	1:B:694:ILE:HG13	2.20	0.42
1:C:677:LEU:HD11	1:C:698:VAL:CG2	2.50	0.42
1:E:397:LEU:HD13	1:E:398:PRO:CD	2.48	0.42
1:E:438:GLY:O	1:E:441:LEU:N	2.42	0.42
1:F:242:PRO:HD2	1:F:243:GLU:N	2.35	0.42
2:G:119:ILE:HD11	2:G:123:HIS:HE1	1.82	0.42
2:H:78:LYS:HB3	2:H:110:ILE:HG23	2.01	0.42
2:J:58:TRP:HB3	2:J:95:ALA:HB2	2.02	0.42
1:A:624:GLN:HG3	1:B:610:ASP:OD2	2.19	0.42
1:B:309:ALA:HA	1:B:312:GLU:OE1	2.19	0.42
1:C:536:LEU:CD1	1:C:640:LEU:HB3	2.49	0.42
1:D:231:PHE:CD1	1:D:235:PHE:CD2	3.07	0.42
1:F:289:GLU:C	1:F:291:LEU:H	2.21	0.42
1:F:436:PHE:N	1:F:436:PHE:CD1	2.85	0.42
2:H:117:PHE:HA	2:H:120:ALA:HB3	2.00	0.42
2:H:119:ILE:HD11	2:H:123:HIS:HD1	1.84	0.42
2:I:182:ILE:CG2	2:I:212:CYS:HB2	2.49	0.42
2:J:172:ALA:O	2:J:177:GLN:HB2	2.19	0.42
2:J:203:LYS:HE3	2:J:203:LYS:HB2	1.80	0.42
2:J:230:GLU:HG3	2:J:237:ASP:CB	2.49	0.42
1:A:242:PRO:O	1:A:245:VAL:HG12	2.19	0.42
1:A:398:PRO:HG3	1:A:436:PHE:C	2.38	0.42
1:A:632:LYS:HE3	1:A:633:ALA:O	2.20	0.42
1:A:705:ILE:HD13	1:A:710:LEU:CD1	2.42	0.42
1:B:249:GLY:HA3	1:C:414:MET:CE	2.50	0.42
1:B:712:MET:O	1:B:716:MET:HG3	2.20	0.42
1:D:308:ASP:O	1:D:311:GLU:HB3	2.20	0.42
1:E:268:LEU:HD12	1:E:269:LEU:N	2.35	0.42
1:E:568:CYS:HB3	1:E:601:VAL:O	2.19	0.42
1:F:709:LYS:O	1:F:713:LEU:HG	2.19	0.42
2:G:92:PHE:CG	2:G:99:GLU:HB2	2.54	0.42
2:G:175:LEU:HD23	2:G:177:GLN:NE2	2.33	0.42
2:I:261:GLU:O	2:I:264:LYS:HB3	2.20	0.42
2:J:98:GLN:H	2:J:98:GLN:CD	2.23	0.42
1:A:220:ILE:HG22	1:A:221:GLY:N	2.35	0.42
1:B:74:ILE:H	2:I:218:MET:CE	2.28	0.42
1:C:138:PHE:HB2	1:C:147:LEU:HD11	2.01	0.42
1:C:539:VAL:HG23	1:C:663:THR:HG23	2.02	0.42
1:C:676:LEU:HD12	1:C:705:ILE:CG2	2.46	0.42
1:D:569:SER:HA	1:D:570:PRO:HD3	1.89	0.42

Continued on next page...

Continued from previous page...

Atom-1	Atom-2	Interatomic distance (Å)	Clash overlap (Å)
1:D:618:PHE:O	1:E:617:ARG:NH2	2.52	0.42
1:D:705:ILE:CD1	1:D:713:LEU:HD12	2.50	0.42
1:D:720:MET:HB3	1:D:724:TYR:CE1	2.55	0.42
1:E:527:GLN:HA	1:F:719:GLN:CD	2.40	0.42
1:F:502:TYR:HD2	1:F:503:ILE:HG13	1.85	0.42
1:F:596:GLN:O	1:F:638:ARG:HA	2.20	0.42
2:H:182:ILE:HG22	2:H:209:ALA:HA	2.02	0.42
3:K:63:LEU:HB2	5:M:182:MET:HG2	2.01	0.42
3:K:77:PHE:CZ	5:M:78:LEU:HD11	2.55	0.42
1:A:27:LYS:HD2	1:A:57:PRO:HG3	2.01	0.41
1:A:243:GLU:O	1:A:246:GLU:HG2	2.19	0.41
1:A:720:MET:HG3	1:A:728:LYS:CD	2.50	0.41
1:B:707:ILE:O	1:B:711:LEU:HG	2.20	0.41
1:C:313:GLN:NE2	1:C:365:ASN:O	2.51	0.41
1:C:528:THR:OG1	1:C:537:VAL:HG21	2.20	0.41
1:C:640:LEU:HG	1:C:642:ILE:HG13	2.02	0.41
1:E:11:CYS:HA	1:E:12:PRO:HD3	1.95	0.41
1:F:106:ASN:HB3	1:F:143:LYS:HZ1	1.84	0.41
2:G:95:ALA:HB1	2:G:97:PRO:HD2	2.02	0.41
2:H:200:TYR:O	2:H:203:LYS:HE2	2.19	0.41
2:I:200:TYR:CD1	2:I:200:TYR:N	2.88	0.41
1:A:223:LEU:HD12	1:A:227:PHE:HB2	2.02	0.41
1:A:713:LEU:CD2	1:A:732:LEU:HB3	2.44	0.41
1:B:436:PHE:N	1:B:436:PHE:CD1	2.86	0.41
1:D:103:GLN:OE1	1:D:106:ASN:ND2	2.53	0.41
1:D:510:TRP:NE1	1:D:514:VAL:HG21	2.35	0.41
1:E:525:VAL:O	1:E:529:LYS:HG2	2.21	0.41
1:F:268:LEU:HD12	1:F:269:LEU:N	2.35	0.41
2:G:81:ALA:O	2:G:85:PHE:HD1	2.03	0.41
2:I:243:LEU:HD13	2:I:266:TYR:HB2	2.03	0.41
2:J:203:LYS:HG2	2:J:228:TYR:OH	2.20	0.41
1:A:69:TRP:CE2	1:A:134:GLN:HA	2.55	0.41
1:A:240:PHE:HD1	1:A:240:PHE:HA	1.72	0.41
1:A:255:GLY:C	1:A:389:LEU:HD13	2.40	0.41
1:A:565:ILE:HA	1:A:599:CYS:O	2.19	0.41
1:A:607:ARG:HD3	1:A:607:ARG:HA	1.85	0.41
1:A:693:THR:O	1:A:697:GLN:OE1	2.37	0.41
1:A:694:ILE:HA	1:A:697:GLN:OE1	2.20	0.41
1:B:326:ILE:HG22	1:B:370:ILE:CG1	2.47	0.41
1:B:648:ARG:HG3	1:B:651:VAL:CG2	2.50	0.41
1:B:669:ASN:CG	1:B:706:GLY:HA2	2.41	0.41

Continued on next page...

Continued from previous page...

Atom-1	Atom-2	Interatomic distance (Å)	Clash overlap (Å)
1:C:318:ALA:C	1:C:319:ASN:HD22	2.23	0.41
1:C:438:GLY:O	1:C:441:LEU:HB2	2.20	0.41
1:E:513:PRO:O	1:E:516:ARG:HG2	2.20	0.41
1:F:64:LEU:HD21	2:G:292:GLU:HB3	2.03	0.41
1:F:243:GLU:O	1:F:246:GLU:HG2	2.21	0.41
1:F:445:VAL:O	1:F:449:GLN:HG2	2.20	0.41
1:F:549:LYS:HE3	1:F:646:THR:C	2.40	0.41
2:G:205:TYR:H	2:G:205:TYR:HD1	1.68	0.41
2:J:75:LEU:O	2:J:76:GLN:HB3	2.20	0.41
2:J:208:LYS:HG2	2:J:275:TRP:CZ3	2.56	0.41
2:J:231:LEU:O	2:J:234:ALA:N	2.53	0.41
1:A:300:ALA:O	1:A:303:ARG:HG2	2.20	0.41
1:A:552:LEU:HD22	1:A:556:ILE:HD11	2.01	0.41
1:A:676:LEU:HD12	1:A:710:LEU:HD11	2.01	0.41
1:B:62:PHE:HB2	1:B:67:ARG:CG	2.49	0.41
1:B:99:ILE:HD11	1:B:145:PHE:CD2	2.55	0.41
1:B:218:MET:HA	1:B:219:GLY:HA2	1.80	0.41
1:B:250:CYS:HB2	1:C:449:GLN:CD	2.41	0.41
1:B:260:GLY:HA3	1:B:266:LYS:HD3	2.02	0.41
1:B:584:ALA:O	1:B:588:ILE:HG13	2.19	0.41
1:C:408:HIS:HD1	1:C:412:ALA:HB2	1.86	0.41
1:D:437:SER:O	1:D:440:GLU:HB3	2.19	0.41
1:E:98:GLU:HB3	1:E:148:LEU:HB3	2.01	0.41
1:E:526:GLN:HA	1:E:529:LYS:HG2	2.02	0.41
1:F:705:ILE:HG12	1:F:706:GLY:O	2.19	0.41
2:G:163:LYS:O	2:G:167:LYS:HG2	2.21	0.41
2:H:182:ILE:CG2	2:H:212:CYS:HB2	2.51	0.41
2:I:116:ARG:CZ	5:M:65:ASN:ND2	2.83	0.41
2:I:197:LEU:HD22	3:K:48:VAL:HG11	2.01	0.41
4:L:226:GLN:HA	4:L:229:MET:HE2	2.03	0.41
1:A:104:LYS:HA	1:A:107:ILE:CG1	2.50	0.41
1:B:230:ILE:HD11	1:B:391:VAL:HG11	2.01	0.41
1:B:263:GLY:O	1:B:439:ALA:HB3	2.20	0.41
1:B:508:ILE:HD13	1:B:683:LEU:HD21	2.02	0.41
1:B:533:ARG:NH1	1:C:711:LEU:HD13	2.35	0.41
1:B:609:LEU:HD23	1:B:609:LEU:HA	1.67	0.41
1:B:694:ILE:HD13	1:B:729:PHE:CD2	2.56	0.41
1:D:23:VAL:HG12	1:D:55:VAL:HG21	2.02	0.41
1:D:138:PHE:HB2	1:D:147:LEU:HD11	2.03	0.41
1:D:531:SER:OG	1:D:534:THR:OG1	2.31	0.41
1:E:605:ILE:HA	1:E:608:LEU:HB3	2.03	0.41

Continued on next page...

Continued from previous page...

Atom-1	Atom-2	Interatomic distance (Å)	Clash overlap (Å)
1:E:676:LEU:HD12	1:E:710:LEU:HD21	2.02	0.41
1:F:64:LEU:CD2	2:G:292:GLU:HB3	2.50	0.41
1:F:347:HIS:O	1:F:350:VAL:HG22	2.21	0.41
2:G:117:PHE:HA	2:G:120:ALA:HB3	2.01	0.41
2:G:271:ARG:HH11	2:G:271:ARG:HG2	1.86	0.41
2:I:275:TRP:CE3	2:I:276:LEU:HD23	2.54	0.41
2:J:149:ALA:HB2	2:J:164:CYS:CB	2.49	0.41
2:J:270:SER:HA	5:M:34:GLN:NE2	2.35	0.41
1:A:262:PRO:CG	1:A:374:ASN:OD1	2.65	0.41
1:A:313:GLN:NE2	1:A:365:ASN:OD1	2.54	0.41
1:B:138:PHE:HB2	1:B:147:LEU:HD11	2.01	0.41
1:C:36:ILE:HD11	1:C:44:LYS:HB3	2.03	0.41
1:C:184:ALA:HB1	1:C:200:LYS:O	2.19	0.41
1:C:218:MET:HA	1:C:219:GLY:HA2	1.83	0.41
1:C:707:ILE:O	1:C:711:LEU:HG	2.21	0.41
1:D:284:VAL:HB	1:D:325:ILE:HA	2.02	0.41
1:D:626:LEU:HD23	1:D:626:LEU:HA	1.81	0.41
1:D:670:ILE:HD11	1:D:705:ILE:HG23	2.01	0.41
1:E:652:LEU:HD21	1:E:661:PHE:HE1	1.85	0.41
1:F:609:LEU:HD23	1:F:609:LEU:HA	1.61	0.41
2:G:45:TYR:CE2	2:G:71:LEU:HD11	2.55	0.41
2:G:161:ALA:O	2:G:165:LEU:HG	2.20	0.41
2:G:203:LYS:HZ1	2:G:239:ARG:NH2	2.17	0.41
2:H:266:TYR:C	2:H:268:SER:H	2.24	0.41
1:A:517:VAL:HG13	1:A:665:ILE:HG21	2.02	0.41
1:B:24:VAL:CG1	1:B:49:LEU:HD22	2.51	0.41
1:B:325:ILE:O	1:B:369:VAL:HG23	2.21	0.41
1:B:648:ARG:HG3	1:B:651:VAL:HG23	2.03	0.41
1:C:64:LEU:CB	1:C:67:ARG:HH21	2.33	0.41
1:C:375:ARG:NH1	1:C:378:LEU:HG	2.33	0.41
1:C:517:VAL:HG13	1:C:665:ILE:HG21	2.02	0.41
1:D:92:ILE:HG13	1:D:176:LEU:N	2.35	0.41
1:D:562:PHE:CZ	1:D:597:LEU:HD21	2.56	0.41
1:E:618:PHE:CD1	1:E:618:PHE:C	2.93	0.41
1:F:578:GLU:OE2	1:F:619:SER:HB3	2.21	0.41
2:G:47:ARG:O	2:G:50:ASN:HB3	2.20	0.41
2:G:101:ILE:HB	2:G:131:TYR:OH	2.20	0.41
2:H:182:ILE:O	2:H:186:GLU:HG2	2.20	0.41
2:I:164:CYS:O	2:I:168:VAL:HG23	2.20	0.41
2:I:188:VAL:HG13	2:I:205:TYR:CD2	2.53	0.41
1:A:235:PHE:HD1	1:A:235:PHE:HA	1.64	0.41

Continued on next page...

Continued from previous page...

Atom-1	Atom-2	Interatomic distance (Å)	Clash overlap (Å)
1:C:324:ILE:HD12	1:C:324:ILE:N	2.35	0.41
1:D:103:GLN:NE2	2:J:292:GLU:OE2	2.54	0.41
1:E:40:SER:OG	1:E:41:PRO:CD	2.69	0.41
1:E:95:MET:HE2	1:E:97:ILE:HD11	2.02	0.41
1:E:240:PHE:HA	1:E:241:PRO:HD3	1.91	0.41
1:E:550:THR:CG2	1:E:603:ASP:OD1	2.69	0.41
5:M:198:ARG:O	5:M:198:ARG:HG2	2.20	0.41
1:A:102:LEU:HB2	1:A:145:PHE:O	2.20	0.41
1:A:231:PHE:CE2	1:A:235:PHE:CD2	3.09	0.41
1:A:240:PHE:HA	1:A:241:PRO:HD3	1.80	0.41
1:A:407:LEU:HD12	1:A:426:ILE:HG23	2.03	0.41
1:A:654:GLU:HG2	1:B:614:ILE:HG13	2.03	0.41
1:B:142:ASP:OD1	1:B:142:ASP:O	2.38	0.41
1:B:324:ILE:HG12	1:B:368:LEU:HD11	2.03	0.41
1:B:397:LEU:HD13	1:B:596:GLN:HG3	2.02	0.41
1:B:488:ILE:O	1:B:490:PRO:N	2.54	0.41
1:B:539:VAL:CG2	1:B:665:ILE:HD12	2.51	0.41
1:B:542:GLU:HG3	1:B:666:HIS:CE1	2.56	0.41
1:D:52:HIS:HA	1:D:53:PRO:HD3	1.92	0.41
1:D:95:MET:HE2	1:D:97:ILE:HD11	2.01	0.41
1:D:240:PHE:HA	1:D:241:PRO:HD3	1.94	0.41
1:D:513:PRO:CA	1:D:516:ARG:HG2	2.48	0.41
1:D:670:ILE:HD11	1:D:705:ILE:CG2	2.51	0.41
1:E:69:TRP:NE1	1:E:134:GLN:HA	2.36	0.41
1:E:399:ASP:OD1	1:E:399:ASP:N	2.54	0.41
1:E:445:VAL:O	1:E:449:GLN:HG2	2.21	0.41
1:E:652:LEU:HD22	1:E:658:LEU:HD13	2.01	0.41
2:G:95:ALA:CB	2:G:97:PRO:HD2	2.51	0.41
2:G:200:TYR:CZ	5:M:38:GLU:HG2	2.55	0.41
2:G:256:VAL:HG22	2:G:256:VAL:O	2.21	0.41
2:I:155:GLU:HB3	5:M:176:ARG:NH2	2.35	0.41
2:I:161:ALA:O	2:I:165:LEU:HG	2.21	0.41
2:J:179:GLN:HB3	2:J:214:PHE:HB3	2.03	0.41
2:J:256:VAL:HG22	2:J:256:VAL:O	2.21	0.41
5:M:148:GLU:O	5:M:152:GLN:HG3	2.21	0.41
1:A:436:PHE:CD2	1:A:444:LEU:HD11	2.55	0.41
1:B:503:ILE:HG22	1:B:506:GLY:H	1.86	0.41
1:C:52:HIS:C	1:C:54:SER:H	2.24	0.41
1:C:525:VAL:HG22	1:C:641:LEU:CD2	2.51	0.41
1:D:330:ILE:CD1	1:D:373:THR:HB	2.52	0.41
1:D:541:LEU:HD12	1:D:541:LEU:O	2.20	0.41

Continued on next page...

Continued from previous page...

Atom-1	Atom-2	Interatomic distance (Å)	Clash overlap (Å)
1:D:670:ILE:HG12	1:D:705:ILE:O	2.20	0.41
1:D:671:ALA:HA	1:D:703:VAL:O	2.21	0.41
1:D:710:LEU:HG	1:D:714:ILE:HD11	2.03	0.41
1:E:502:TYR:OH	1:E:569:SER:OG	2.39	0.41
1:E:538:SER:OG	1:E:662:SER:N	2.44	0.41
1:F:525:VAL:HG11	1:F:560:SER:HA	2.03	0.41
2:G:39:GLU:HB2	2:G:75:LEU:HD11	2.03	0.41
2:H:53:LYS:HE3	2:I:117:PHE:CD2	2.56	0.41
2:J:117:PHE:HA	2:J:120:ALA:HB3	2.03	0.41
2:J:176:GLU:O	2:J:178:TYR:N	2.51	0.41
3:K:43:VAL:HG13	4:L:215:MET:HE1	2.02	0.41
4:L:212:LEU:HA	4:L:215:MET:CE	2.51	0.41
1:A:402:GLY:O	1:A:406:ILE:HD12	2.20	0.40
1:B:313:GLN:O	1:B:317:GLY:CA	2.70	0.40
1:B:510:TRP:HH2	1:B:668:PRO:O	2.04	0.40
1:B:633:ALA:HA	1:B:634:PRO:HD3	1.89	0.40
1:C:507:ILE:HD11	1:C:551:ALA:HB1	2.03	0.40
1:D:11:CYS:HA	1:D:12:PRO:HD3	1.94	0.40
1:D:406:ILE:HG23	1:D:410:HIS:CE1	2.55	0.40
1:D:540:LEU:HB2	1:D:661:PHE:CD1	2.56	0.40
1:E:97:ILE:HG21	1:E:147:LEU:HB3	2.03	0.40
1:E:149:VAL:HG11	1:E:152:ILE:HD11	2.02	0.40
1:E:236:ALA:HA	1:E:239:VAL:CG1	2.51	0.40
1:E:295:VAL:HG23	1:E:296:GLY:N	2.36	0.40
1:F:73:SER:O	1:F:76:GLN:HG2	2.20	0.40
1:F:122:ILE:O	1:F:126:ASN:HB3	2.20	0.40
1:F:613:PRO:HD3	1:F:648:ARG:NH1	2.27	0.40
2:G:82:ALA:O	2:G:86:VAL:HG23	2.21	0.40
2:H:205:TYR:H	2:H:205:TYR:HD1	1.69	0.40
2:I:201:SER:HB2	2:I:205:TYR:HE1	1.86	0.40
1:A:395:ILE:HD12	1:A:395:ILE:N	2.36	0.40
1:A:437:SER:O	1:A:440:GLU:HG2	2.22	0.40
1:B:240:PHE:HA	1:B:241:PRO:HD3	1.87	0.40
1:B:512:ASP:N	1:B:513:PRO:CD	2.84	0.40
1:B:649:LYS:NZ	1:B:664:THR:HG21	2.37	0.40
1:D:397:LEU:HD22	1:D:435:ASN:O	2.22	0.40
1:D:529:LYS:HD3	1:D:597:LEU:CD2	2.52	0.40
1:E:196:ILE:N	1:E:196:ILE:CD1	2.83	0.40
1:E:440:GLU:O	1:E:444:LEU:HG	2.21	0.40
1:E:670:ILE:HG22	1:E:672:THR:N	2.30	0.40
1:E:684:GLY:HA2	1:E:691:ARG:HH21	1.86	0.40

Continued on next page...

Continued from previous page...

Atom-1	Atom-2	Interatomic distance (Å)	Clash overlap (Å)
1:E:721:ASP:O	1:E:724:TYR:HB2	2.22	0.40
1:F:246:GLU:HG2	1:F:247:GLN:N	2.36	0.40
1:F:635:PRO:HD2	1:F:638:ARG:HD2	2.02	0.40
2:I:45:TYR:HB2	2:I:68:ALA:HB2	2.03	0.40
2:I:180:LYS:O	2:I:184:ILE:HG13	2.22	0.40
5:M:47:LEU:HD23	5:M:50:LEU:HD12	2.02	0.40
1:B:24:VAL:C	1:B:55:VAL:HG11	2.41	0.40
1:B:544:PRO:HG3	1:B:669:ASN:H	1.86	0.40
1:B:589:PHE:CE2	1:B:629:LEU:HD13	2.57	0.40
1:B:632:LYS:HE3	1:B:633:ALA:O	2.21	0.40
1:B:710:LEU:O	1:B:714:ILE:HG13	2.21	0.40
1:C:153:GLU:OE1	1:C:169:ARG:HD3	2.21	0.40
1:C:258:LEU:HD12	1:C:258:LEU:O	2.21	0.40
1:C:603:ASP:HA	1:C:645:THR:OG1	2.21	0.40
1:C:687:LYS:HB2	1:C:690:GLU:OE1	2.21	0.40
1:C:709:LYS:HE2	1:C:713:LEU:HD21	2.04	0.40
1:D:186:GLU:O	1:D:186:GLU:HG3	2.22	0.40
1:D:198:LYS:HG2	1:D:243:GLU:OE2	2.22	0.40
1:D:300:ALA:O	1:D:304:LYS:HG3	2.21	0.40
1:E:254:LYS:O	1:E:368:LEU:HA	2.21	0.40
1:F:257:LEU:HG	1:F:371:GLY:O	2.20	0.40
1:F:612:VAL:HG13	1:F:614:ILE:O	2.21	0.40
1:F:686:PHE:HB2	1:F:691:ARG:HG3	2.03	0.40
2:H:173:ALA:HB1	2:H:279:MET:HE3	2.03	0.40
3:K:74:ALA:HA	5:M:192:ILE:HG21	2.02	0.40
1:A:256:ILE:CG1	1:A:370:ILE:HG22	2.51	0.40
1:A:295:VAL:HG12	1:B:293:LYS:N	2.36	0.40
1:A:375:ARG:HA	1:A:376:PRO:HD2	1.97	0.40
1:A:408:HIS:HA	1:A:426:ILE:HD12	2.04	0.40
1:A:426:ILE:HG23	1:A:426:ILE:HD12	1.71	0.40
1:B:323:HIS:HB2	1:B:367:ILE:HG22	2.03	0.40
1:B:533:ARG:HD3	1:C:505:ASN:ND2	2.36	0.40
1:B:720:MET:HB3	1:B:724:TYR:HB2	2.04	0.40
1:C:64:LEU:O	1:C:68:LYS:HG3	2.21	0.40
1:C:254:LYS:O	1:C:368:LEU:HA	2.22	0.40
1:C:411:THR:O	1:C:414:MET:HB2	2.22	0.40
1:C:629:LEU:HA	1:C:629:LEU:HD23	1.74	0.40
1:D:356:SER:OG	1:E:288:PRO:HB3	2.22	0.40
1:D:570:PRO:O	1:D:573:MET:HB3	2.22	0.40
1:D:627:LEU:HA	1:D:627:LEU:HD23	1.71	0.40
1:D:694:ILE:HD13	1:D:729:PHE:CD2	2.55	0.40

Continued on next page...

Continued from previous page...

Atom-1	Atom-2	Interatomic distance (Å)	Clash overlap (Å)
1:E:95:MET:HE3	1:E:97:ILE:HD11	2.03	0.40
1:E:99:ILE:HA	1:E:146:GLY:O	2.21	0.40
1:F:101:PHE:HB2	1:F:107:ILE:HG12	2.03	0.40
1:F:678:GLU:O	1:F:682:LEU:HG	2.21	0.40
2:H:243:LEU:O	2:H:247:LEU:HG	2.21	0.40
2:I:79:HIS:HD2	5:M:69:GLN:HG3	1.85	0.40
2:J:45:TYR:HE2	2:J:71:LEU:HD11	1.86	0.40
2:J:173:ALA:HB1	2:J:279:MET:HE3	2.03	0.40
5:M:177:GLN:O	5:M:181:ILE:HG13	2.22	0.40
1:A:52:HIS:C	1:A:54:SER:H	2.25	0.40
1:A:263:GLY:O	1:A:437:SER:HB3	2.21	0.40
1:A:526:GLN:O	1:A:530:ASN:HB2	2.20	0.40
1:A:612:VAL:N	1:A:617:ARG:O	2.46	0.40
1:B:100:ASP:O	1:B:146:GLY:N	2.55	0.40
1:B:399:ASP:CB	1:B:402:GLY:H	2.34	0.40
1:C:284:VAL:HG23	1:C:324:ILE:O	2.21	0.40
1:C:626:LEU:HA	1:C:626:LEU:HD23	1.86	0.40
1:D:258:LEU:CD1	1:D:372:MET:HG2	2.51	0.40
1:D:527:GLN:HE22	1:E:716:MET:CA	2.33	0.40
1:D:527:GLN:O	1:D:527:GLN:HG3	2.20	0.40
1:D:549:LYS:HB3	1:D:645:THR:HB	2.03	0.40
1:D:687:LYS:O	1:D:690:GLU:HG2	2.22	0.40
1:E:326:ILE:HG22	1:E:370:ILE:CG1	2.49	0.40
1:E:643:ILE:HD12	1:E:643:ILE:N	2.36	0.40
2:G:282:ARG:O	2:G:286:THR:HG23	2.21	0.40
2:I:186:GLU:O	2:I:190:THR:HG23	2.22	0.40
5:M:67:ILE:O	5:M:71:MET:HG2	2.21	0.40

There are no symmetry-related clashes.

5.3 Torsion angles

5.3.1 Protein backbone

In the following table, the Percentiles column shows the percent Ramachandran outliers of the chain as a percentile score with respect to all PDB entries followed by that with respect to all EM entries.

The Analysed column shows the number of residues for which the backbone conformation was analysed, and the total number of residues.

Mol	Chain	Analysed	Favoured	Allowed	Outliers	Percentiles	
1	A	668/747 (89%)	610 (91%)	43 (6%)	15 (2%)	6	35
1	B	662/747 (89%)	592 (89%)	55 (8%)	15 (2%)	6	34
1	C	666/747 (89%)	616 (92%)	37 (6%)	13 (2%)	7	38
1	D	663/747 (89%)	607 (92%)	44 (7%)	12 (2%)	8	40
1	E	658/747 (88%)	604 (92%)	43 (6%)	11 (2%)	9	42
1	F	644/747 (86%)	583 (90%)	43 (7%)	18 (3%)	5	30
2	G	284/297 (96%)	238 (84%)	34 (12%)	12 (4%)	3	22
2	H	284/297 (96%)	232 (82%)	44 (16%)	8 (3%)	5	30
2	I	284/297 (96%)	233 (82%)	44 (16%)	7 (2%)	5	32
2	J	284/297 (96%)	234 (82%)	41 (14%)	9 (3%)	4	26
3	K	59/63 (94%)	55 (93%)	2 (3%)	2 (3%)	3	26
4	L	64/67 (96%)	60 (94%)	3 (5%)	1 (2%)	9	44
5	M	127/188 (68%)	125 (98%)	2 (2%)	0	100	100
All	All	5347/5988 (89%)	4789 (90%)	435 (8%)	123 (2%)	9	34

All (123) Ramachandran outliers are listed below:

Mol	Chain	Res	Type
1	A	223	LEU
1	A	293	LYS
1	A	294	TYR
1	A	318	ALA
1	A	333	ILE
1	A	397	LEU
1	A	498	ASP
1	B	283	LYS
1	B	297	GLU
1	B	318	ALA
1	B	439	ALA
1	B	489	LYS
1	C	190	ASN
1	C	297	GLU
1	C	318	ALA
1	C	497	GLU
1	C	498	ASP
1	C	578	GLU
1	D	12	PRO
1	D	283	LYS

Continued on next page...

Continued from previous page...

Mol	Chain	Res	Type
1	D	318	ALA
1	D	489	LYS
1	E	12	PRO
1	E	283	LYS
1	E	297	GLU
1	E	318	ALA
1	E	439	ALA
1	E	489	LYS
1	F	283	LYS
1	F	297	GLU
1	F	318	ALA
1	F	397	LEU
1	F	439	ALA
2	G	58	TRP
2	G	76	GLN
2	G	100	ALA
2	H	79	HIS
2	I	58	TRP
2	I	76	GLN
2	J	76	GLN
1	A	88	ALA
1	B	12	PRO
1	B	89	LYS
1	B	502	TYR
1	C	293	LYS
1	C	610	ASP
1	F	12	PRO
1	F	89	LYS
1	F	102	LEU
1	F	193	LEU
2	G	79	HIS
2	G	157	SER
2	G	176	GLU
2	G	177	GLN
2	G	240	GLU
2	H	58	TRP
2	H	76	GLN
2	I	176	GLU
2	J	33	GLY
2	J	58	TRP
2	J	79	HIS
3	K	36	GLN

Continued on next page...

Continued from previous page...

Mol	Chain	Res	Type
1	A	105	LYS
1	A	241	PRO
1	A	242	PRO
1	A	264	CYS
1	B	87	LYS
1	B	241	PRO
1	B	293	LYS
1	C	87	LYS
1	C	241	PRO
1	D	293	LYS
1	E	241	PRO
1	E	293	LYS
1	E	507	ILE
1	F	241	PRO
1	F	293	LYS
2	H	254	GLN
2	I	177	GLN
2	J	240	GLU
3	K	61	SER
1	B	88	ALA
1	B	546	HIS
1	C	12	PRO
1	D	13	THR
1	D	87	LYS
1	D	189	GLU
2	G	26	SER
2	G	99	GLU
2	H	196	PRO
2	H	240	GLU
2	H	267	ASP
2	I	79	HIS
2	I	240	GLU
1	A	398	PRO
1	A	668	PRO
1	C	53	PRO
1	D	241	PRO
1	E	438	GLY
2	G	235	PHE
2	I	256	VAL
2	J	21	VAL
2	J	97	PRO
2	J	256	VAL

Continued on next page...

Continued from previous page...

Mol	Chain	Res	Type
4	L	237	VAL
1	A	53	PRO
1	B	438	GLY
1	B	490	PRO
1	D	53	PRO
1	E	490	PRO
1	F	87	LYS
1	F	438	GLY
1	F	668	PRO
2	G	256	VAL
1	D	488	ILE
1	D	545	PRO
1	F	684	GLY
1	F	53	PRO
2	J	233	PRO
1	C	490	PRO
1	F	398	PRO
1	F	544	PRO
2	H	233	PRO

5.3.2 Protein sidechains ⓘ

In the following table, the Percentiles column shows the percent sidechain outliers of the chain as a percentile score with respect to all PDB entries followed by that with respect to all EM entries.

The Analysed column shows the number of residues for which the sidechain conformation was analysed, and the total number of residues.

Mol	Chain	Analysed	Rotameric	Outliers	Percentiles	
1	A	515/638 (81%)	503 (98%)	12 (2%)	50	70
1	B	521/638 (82%)	511 (98%)	10 (2%)	57	75
1	C	516/638 (81%)	511 (99%)	5 (1%)	76	86
1	D	511/638 (80%)	504 (99%)	7 (1%)	67	80
1	E	516/638 (81%)	511 (99%)	5 (1%)	76	86
1	F	512/638 (80%)	509 (99%)	3 (1%)	86	92
2	G	235/244 (96%)	235 (100%)	0	100	100
2	H	235/244 (96%)	234 (100%)	1 (0%)	91	94
2	I	234/244 (96%)	234 (100%)	0	100	100

Continued on next page...

Continued from previous page...

Mol	Chain	Analysed	Rotameric	Outliers	Percentiles	
2	J	235/244 (96%)	235 (100%)	0	100	100
3	K	52/54 (96%)	52 (100%)	0	100	100
4	L	60/61 (98%)	58 (97%)	2 (3%)	38	61
5	M	113/161 (70%)	112 (99%)	1 (1%)	78	87
All	All	4255/5080 (84%)	4209 (99%)	46 (1%)	74	84

All (46) residues with a non-rotameric sidechain are listed below:

Mol	Chain	Res	Type
1	A	20	ASN
1	A	104	LYS
1	A	240	PHE
1	A	305	LEU
1	A	322	LEU
1	A	358	ILE
1	A	456	HIS
1	A	504	MET
1	A	530	ASN
1	A	550	THR
1	A	665	ILE
1	A	666	HIS
1	B	20	ASN
1	B	42	ASN
1	B	180	ASN
1	B	240	PHE
1	B	305	LEU
1	B	313	GLN
1	B	322	LEU
1	B	327	PHE
1	B	610	ASP
1	B	651	VAL
1	C	20	ASN
1	C	180	ASN
1	C	305	LEU
1	C	537	VAL
1	C	676	LEU
1	D	20	ASN
1	D	105	LYS
1	D	189	GLU
1	D	305	LEU
1	D	311	GLU

Continued on next page...

Continued from previous page...

Mol	Chain	Res	Type
1	D	663	THR
1	D	713	LEU
1	E	20	ASN
1	E	196	ILE
1	E	305	LEU
1	E	322	LEU
1	E	602	VAL
1	F	305	LEU
1	F	322	LEU
1	F	536	LEU
2	H	183	ASP
4	L	210	ARG
4	L	226	GLN
5	M	70	ASP

Sometimes sidechains can be flipped to improve hydrogen bonding and reduce clashes. All (50) such sidechains are listed below:

Mol	Chain	Res	Type
1	A	20	ASN
1	A	319	ASN
1	A	526	GLN
1	A	530	ASN
1	B	20	ASN
1	B	128	GLN
1	B	319	ASN
1	B	526	GLN
1	B	530	ASN
1	B	546	HIS
1	B	561	ASN
1	C	20	ASN
1	C	194	ASN
1	C	319	ASN
1	C	675	GLN
1	D	103	GLN
1	D	106	ASN
1	D	353	GLN
1	D	527	GLN
1	D	675	GLN
1	E	20	ASN
1	E	43	HIS
1	E	505	ASN
1	E	527	GLN

Continued on next page...

Continued from previous page...

Mol	Chain	Res	Type
1	E	620	ASN
1	E	624	GLN
1	E	659	ASN
1	F	194	ASN
1	F	313	GLN
1	F	319	ASN
1	F	454	ASN
1	F	527	GLN
2	G	72	HIS
2	G	124	HIS
2	G	147	GLN
2	H	72	HIS
2	H	213	HIS
2	H	251	HIS
2	I	50	ASN
2	I	72	HIS
2	I	79	HIS
2	I	123	HIS
2	I	124	HIS
2	I	147	GLN
2	I	177	GLN
2	J	72	HIS
2	J	98	GLN
4	L	226	GLN
5	M	34	GLN
5	M	66	HIS

5.3.3 RNA ⓘ

There are no RNA molecules in this entry.

5.4 Non-standard residues in protein, DNA, RNA chains ⓘ

There are no non-standard protein/DNA/RNA residues in this entry.

5.5 Carbohydrates ⓘ

There are no monosaccharides in this entry.

5.6 Ligand geometry [i](#)

There are no ligands in this entry.

5.7 Other polymers [i](#)

There are no such residues in this entry.

5.8 Polymer linkage issues [i](#)

There are no chain breaks in this entry.

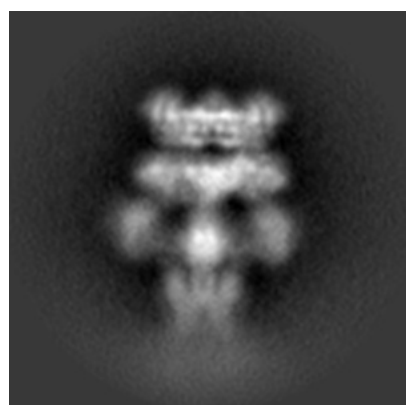
6 Map visualisation [i](#)

This section contains visualisations of the EMDB entry EMD-6206. These allow visual inspection of the internal detail of the map and identification of artifacts.

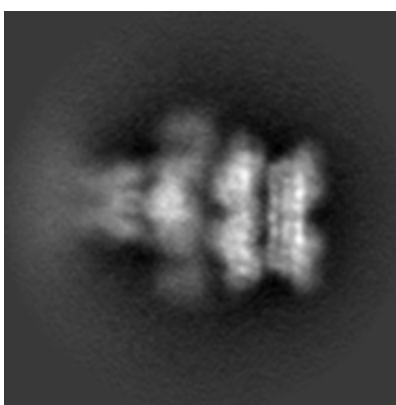
No raw map or half-maps were deposited for this entry and therefore no images, graphs, etc. pertaining to the raw map can be shown.

6.1 Orthogonal projections [i](#)

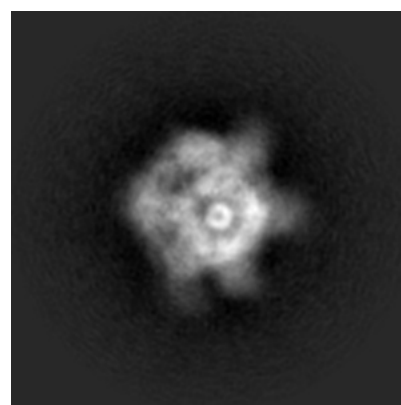
6.1.1 Primary map



X



Y



Z

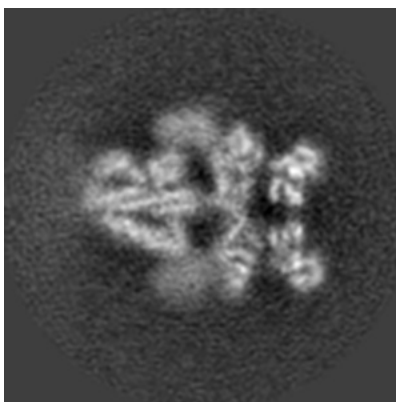
The images above show the map projected in three orthogonal directions.

6.2 Central slices [i](#)


6.2.1 Primary map



X Index: 64



Y Index: 64



Z Index: 64

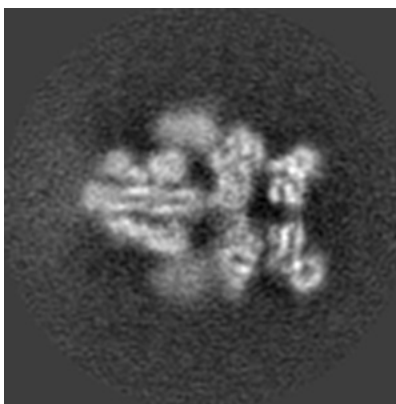
The images above show central slices of the map in three orthogonal directions.

6.3 Largest variance slices [i](#)

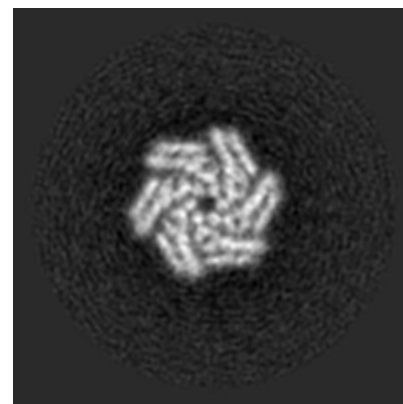
6.3.1 Primary map



X Index: 68



Y Index: 63



Z Index: 94

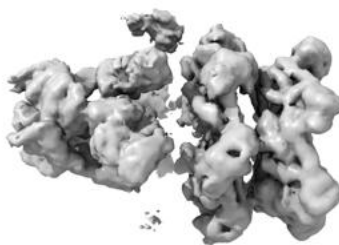
The images above show the largest variance slices of the map in three orthogonal directions.

6.4 Orthogonal surface views [i](#)

6.4.1 Primary map



X



Y



Z

The images above show the 3D surface view of the map at the recommended contour level 5.0. These images, in conjunction with the slice images, may facilitate assessment of whether an appropriate contour level has been provided.

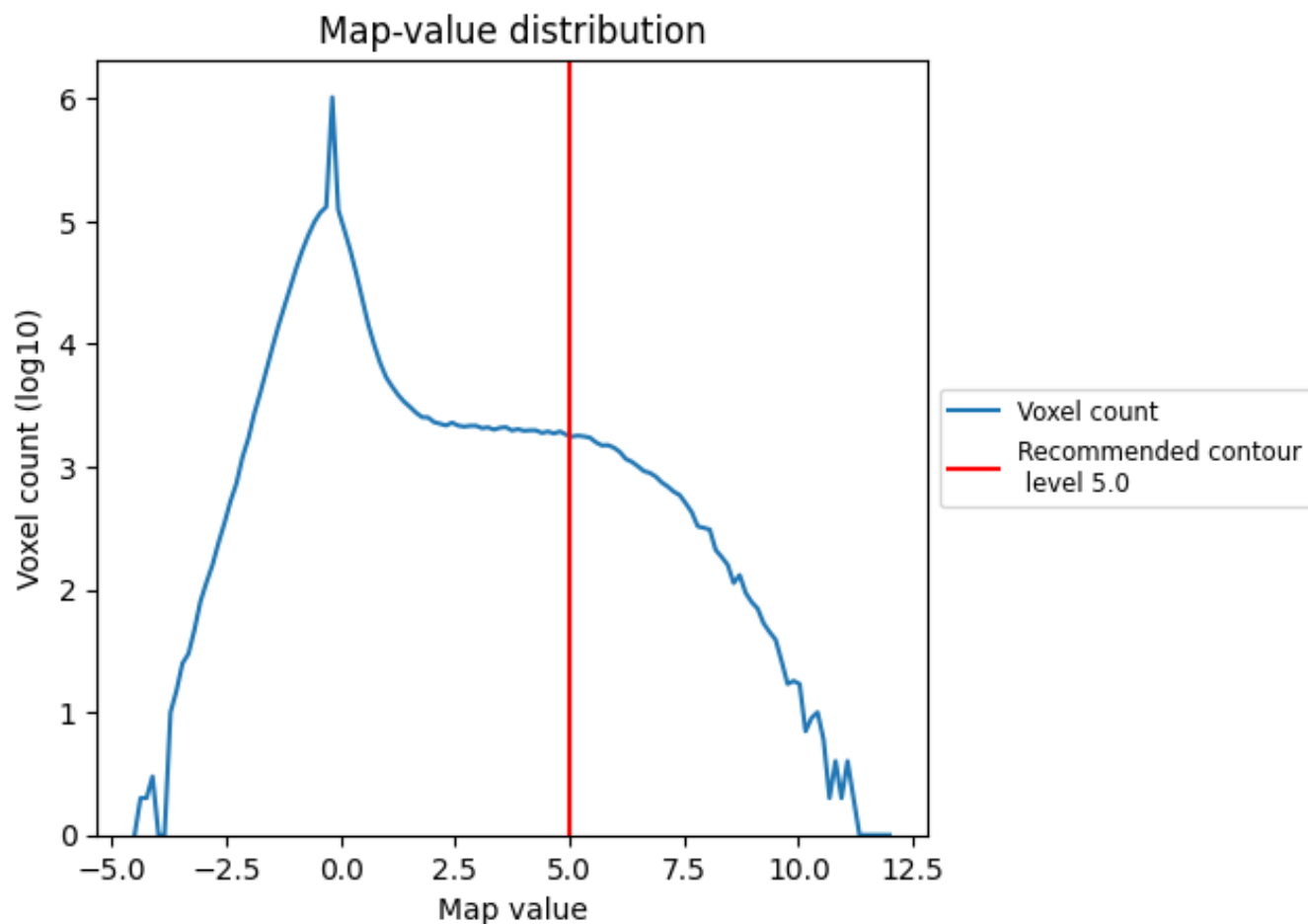
6.5 Mask visualisation

This section was not generated. No masks/segmentation were deposited.

7 Map analysis [i](#)

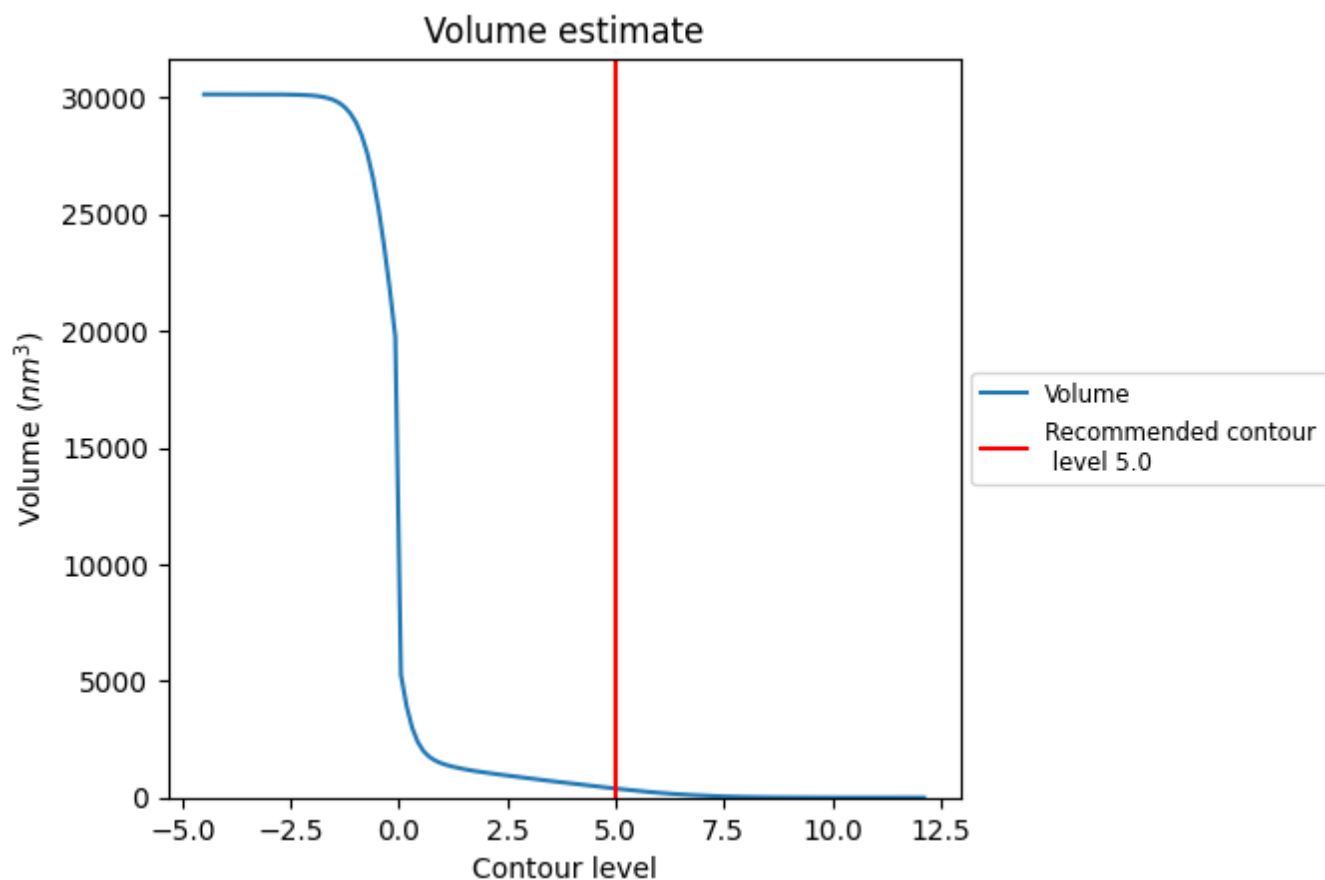
This section contains the results of statistical analysis of the map.

7.1 Map-value distribution [i](#)



The map-value distribution is plotted in 128 intervals along the x-axis. The y-axis is logarithmic. A spike in this graph at zero usually indicates that the volume has been masked.

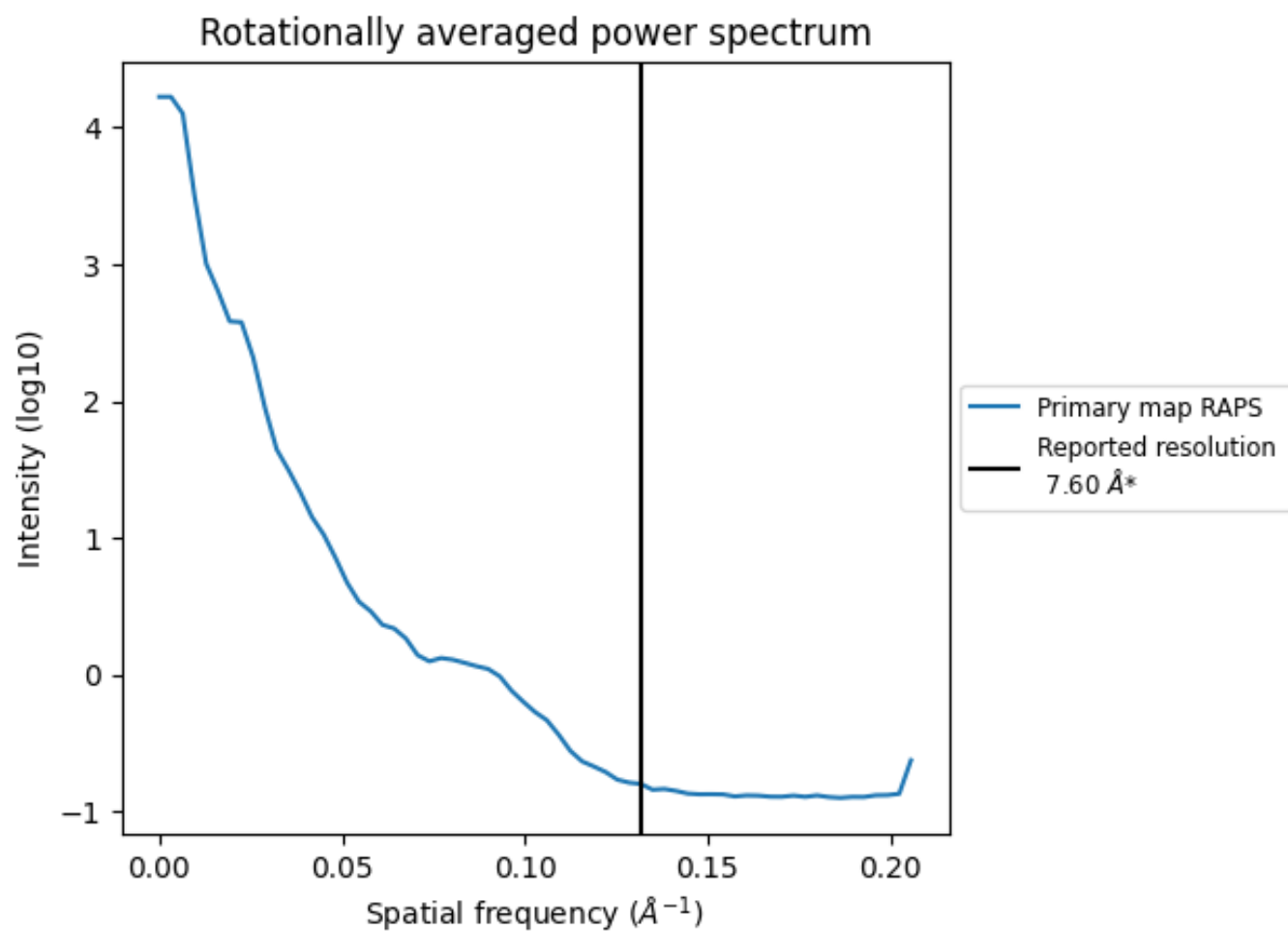
7.2 Volume estimate [i](#)



The volume at the recommended contour level is 386 nm³; this corresponds to an approximate mass of 349 kDa.

The volume estimate graph shows how the enclosed volume varies with the contour level. The recommended contour level is shown as a vertical line and the intersection between the line and the curve gives the volume of the enclosed surface at the given level.

7.3 Rotationally averaged power spectrum [i](#)



*Reported resolution corresponds to spatial frequency of 0.132 Å⁻¹

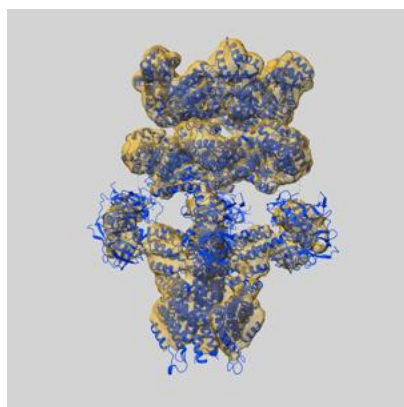
8 Fourier-Shell correlation

This section was not generated. No FSC curve or half-maps provided.

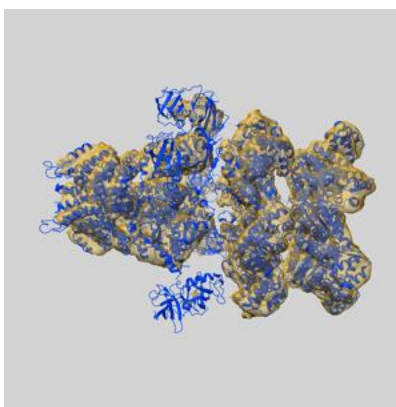
9 Map-model fit [i](#)

This section contains information regarding the fit between EMDB map EMD-6206 and PDB model 3J96. Per-residue inclusion information can be found in section [3](#) on page [7](#).

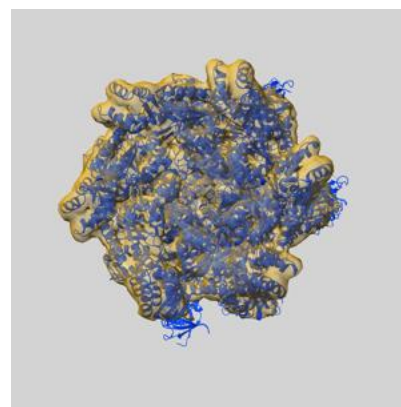
9.1 Map-model overlay [i](#)



X



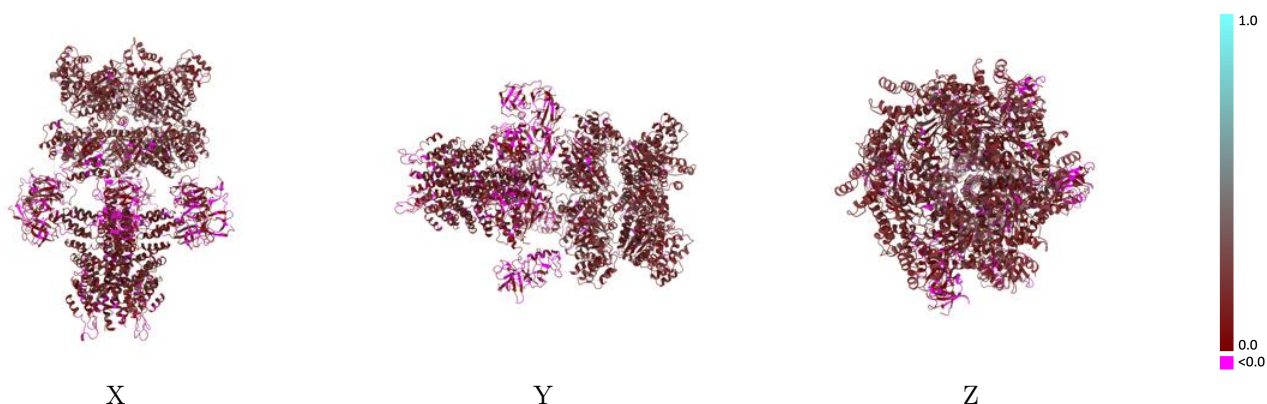
Y



Z

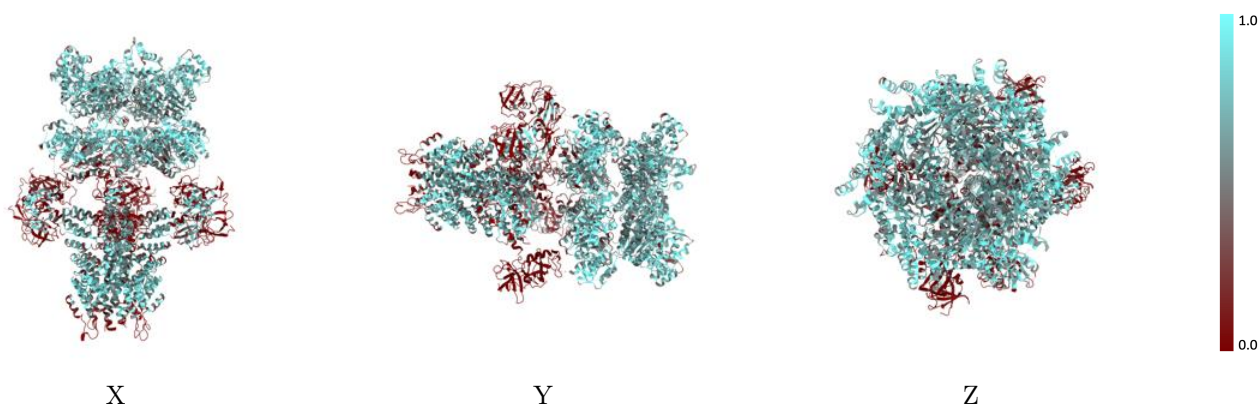
The images above show the 3D surface view of the map at the recommended contour level 5.0 at 50% transparency in yellow overlaid with a ribbon representation of the model coloured in blue. These images allow for the visual assessment of the quality of fit between the atomic model and the map.

9.2 Q-score mapped to coordinate model [i](#)



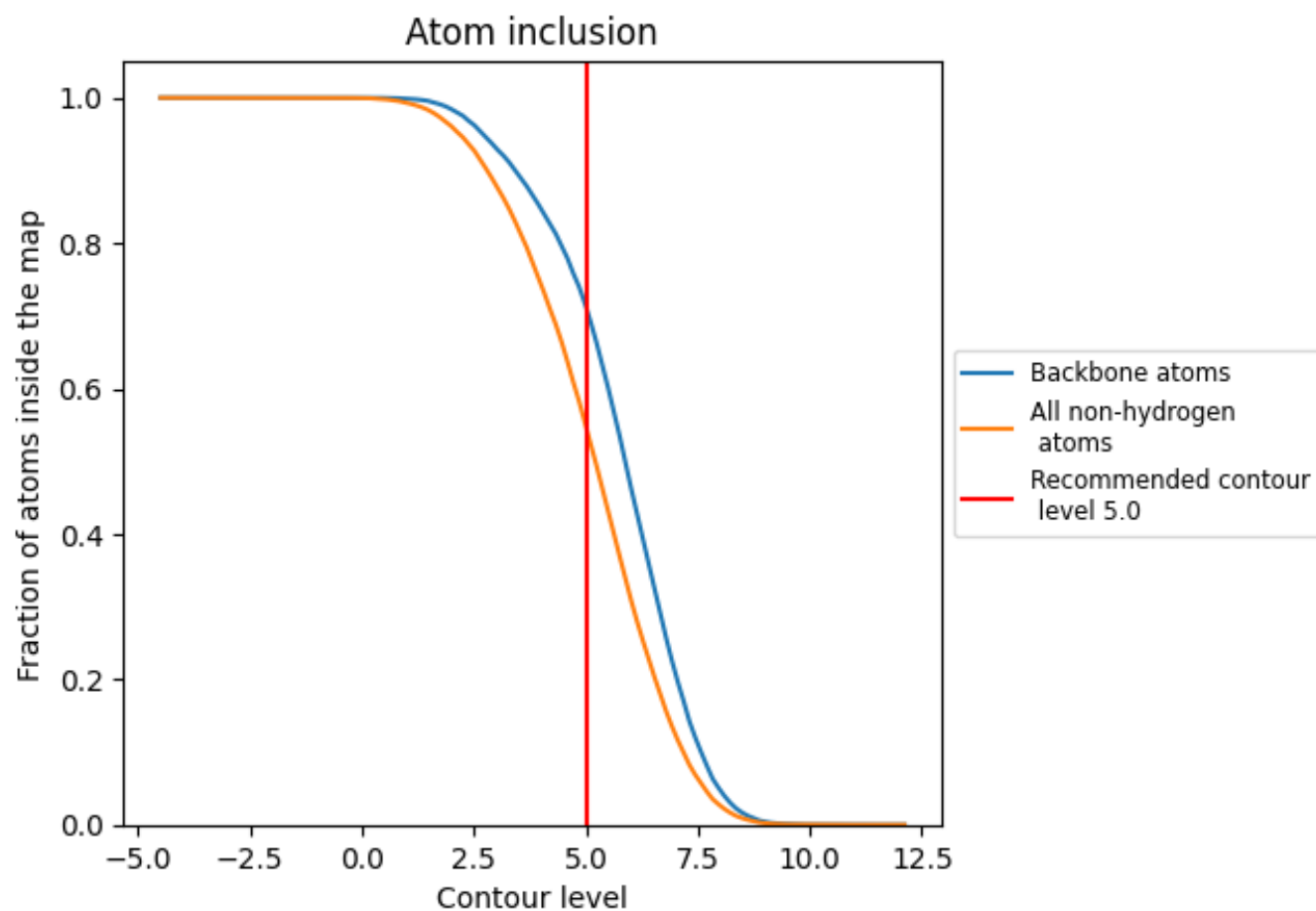
The images above show the model with each residue coloured according to its Q-score. This shows their resolvability in the map with higher Q-score values reflecting better resolvability. Please note: Q-score is calculating the resolvability of atoms, and thus high values are only expected at resolutions at which atoms can be resolved. Low Q-score values may therefore be expected for many entries.

9.3 Atom inclusion mapped to coordinate model [i](#)



The images above show the model with each residue coloured according to its atom inclusion. This shows to what extent they are inside the map at the recommended contour level (5.0).





























9.4 Atom inclusion [i](#)



At the recommended contour level, 71% of all backbone atoms, 55% of all non-hydrogen atoms, are inside the map.

9.5 Map-model fit summary

The table lists the average atom inclusion at the recommended contour level (5.0) and Q-score for the entire model and for each chain.

Chain	Atom inclusion	Q-score
All	 0.5488	 0.1400
A	 0.4775	 0.1340
B	 0.6420	 0.1580
C	 0.5606	 0.1520
D	 0.5377	 0.1420
E	 0.5538	 0.1530
F	 0.4767	 0.1300
G	 0.5888	 0.1370
H	 0.5807	 0.1250
I	 0.5714	 0.1260
J	 0.5537	 0.1200
K	 0.5324	 0.1260
L	 0.5456	 0.1200
M	 0.5512	 0.1390

